# **AGENDA** HILLTOWN TOWNSHIP **BOARD OF SUPERVISORS REGULAR MEETING** Monday, June 24, 2024

Next Ordinance # 2024-004

	xt Resolution # 2024-004
Me	eeting Called to Order: Pledge of Allegiance:
	<ul> <li>CT</li> <li>JCG</li> <li>JAM</li> <li>WA</li> <li>ME</li> </ul>
1.	Announcements:
	a. Executive Session
2.	Consent Agenda:
	[Items of business and matters listed under the Consent Agenda are considered to be routine and non-controversial and will be enacted by one motion and one vote. There will be no separate discussion of these items. If discussion is desired by Board Members, that item will be identified and removed from the Consent Agenda and will be considered separately at the appropriate place on the agenda.]
	<ul> <li>a. Minutes of the May 28, 2024, Board of Supervisors Meeting</li> <li>b. Bills List: June 11, 2024</li> <li>c. Bills List: June 25, 2024</li> </ul>
	As Written: With Corrections:
	CT: JCG: JAM:
3.	Treasure's Report:
	a. Financial Report: May 31, 2024
4.	Confirmed Appointment:
	a. None
5.	Legal: Solicitor's Report
	a. ZHB Appeal 2025-005 Kristin Hollenbach – 847 Blooming Glen Rd. Requesting Variance
6.	Planning:

a. County Central Mini Storage Land Development

7.	En	gineering:								
	a.	Amended MS4 Stormwater Plan								
8.	Un	finished Business:								
	a.	Max Performance Inc Eric Casperson, President								
	b.	. COVID Money Use Requests – Joe Metzinger								
9.	Ne	w Business:								
	a.	GVH Ambulance EMS – Keith Hammerschmidt								
	b.	H&K Extension of Hours – July 1 - 30, 2024								
10.	Su	pervisor's Comments:								
11.	Pu	blic Comment:								
12.	Pre	ess Conference:								
13.	Ad	journment:Time								

# MINUTUES from May 28, 2024 BOS MTG.

### HILLTOWN TOWNSHIP BOARD OF SUPERVISORS REGULAR MEETING MONDAY, MAY 28, 2024

The regular meeting of the Hilltown Township Board of Supervisors was called to order by Chairman Caleb Torrice at 7:00 PM and opened with the Pledge of Allegiance. Also in attendance were Vice Chairman James Groff, Supervisor Joseph Metzinger, Township Solicitor Jack Wuerstle, Township Engineer Timothy Fulmer, Chief of Police Christopher Engelhart and Finance Director Marianne Egan.

1. <u>ANNOUNCEMENTS:</u> Chairman Torrice announced there was an Executive Session prior to the meeting to discuss Garlan, Acion, and personnel issues.

### 2. <u>CONSENT AGENDA:</u>

- a) Minutes of the April 22, & May 13, 2024, Board of Supervisors Meetings
- b) Bills List: May 14, 2024
- c) Bills List: May 29, 2024

Motion was made by Vice Chairman Groff, seconded by Supervisor Metzinger, and carried unanimously to approve items 2(a) through 2(c) on the Consent Agenda. There was no public comment.

- 3. <u>Treasurer's Report:</u> Supervisor Metzinger presented the April 30, 2024, Financial Report.
- 4. CONFIRMED APPOINTMENT: None.

#### 5. <u>LEGAL</u>:

- a) Ordinance 2024-001 Creating an Advisory Parks and Recreation Board; Establishing the Number and Term of the Board Members; and Designating the Responsibilities of the Board: Solicitor Wuerstle presented Ordinance 2024-001 for the Parks and Recreation Board. Motion was made by Supervisor Metzinger, seconded by Vice Chairman Groff, and carried unanimously to approve Ordinance 2024-001. There was no public comment.
- b) Ordinance 2024-002 Establish a Maximum Speed Limit of 35 M.P.H. on Moyer Road (T-348) from SR 113 to South Perkasie Road (T-445): Solicitor Wuerstle presented Ordinance 2024-002 for the 35 M.P. H. speed limit on Moyer Road. Motion was made by Vice Chairman Groff, seconded by Supervisor Metzinger, and carried unanimously to approve Ordinance 2024-002. There was no public comment.
- c) <u>Draft Resolution 2024-013 Adoption of Articles of Amendment to Increase the Term of Existence of the Pennridge Wastewater Treatment Authority for Fifty (50) Years:</u> Solicitor Wuerstle discussed draft resolution 2024-013. Motion was made by Supervisor Metzinger, seconded by Vice Chairman Groff, and carried unanimously to approve Resolution 2024-013. There was no public comment.

### 6. <u>PLANNING:</u>

a) <u>Lion Real Estate Holdings (Tigon Golf Carts) Land Development Waiver:</u> Solicitor Edward Wild presented the proposed Tigon Golf Carts land development for the construction of a 26' x 80'

Page 2 Board of Supervisors May 28, 2024

repair shop stating all items in Wynn Associates May 3, 2024, review letter are all 'will complies' and the applicant would like to enter into an agreement with the Board of Supervisors to hold sixteen parking spaces in reserve for use at a later time if needed. Motion was made by Vice Chairman Groff, seconded by Supervisor Metzinger, and carried unanimously to grant a Land Development Waiver for Tigon Golf Carts contingent upon the items contained in Wynn Associates review letter dated May 3, 2024. There was no public comment.

b) Schreiner Tract Subdivision Sketch Plan: Erica Miller, Heritage Homes, was in attendance to discuss a bi-right sketch plan for 24 detached dwelling units on a 10-acre tract extending from the Country Roads development and the Orchard Hill Subdivision. Ms. Miller stated most of the items in Wynn Associates review letter dated April 5, 2024, are 'will complies' but the applicant will look for a waiver for the depth to width ratio and street improvements along with deed restrictions for the use of the garages. No action was taken.

#### 7. ENGINEERING:

- a) <u>Mill Ridge Subdivision Maintenance Period Completion:</u> Mr. Fulmer stated the Mill Ridge Subdivision was inspected and all improvements were found to be in satisfactory condition such that he recommends the Township accept completion of the 18-month maintenance period. Motion was made by Supervisor Metzinger, seconded by Vice Chairman Groff, and carried unanimously to except completion of the 18-month maintenance period for the Mill Ridge Subdivision and authorize the release of all financial security less payment of all engineering, legal, and Township administrative costs. There was no public comment.
- b) <u>31 Church Road Land Development Completion:</u> Mr. Fulmer stated the stormwater management facility for the 31 Church Road Land Development project has been completed and recommends the Township accept completion of the project. Motion was made by Supervisor Metzinger, seconded by Vice Chairman Groff, and carried unanimously to accept completion of the 31 Church Road Land Development and authorize the release of all financial security less payment of all engineering, legal, and Township administrative costs. There was no public comment.

#### 8. UNFINISHED BUSINESS:

a) <u>309 Connector Update:</u> Supervisor Metzinger gave an update presentation of the 309 Connector. Public Comment: Joe Roberto commented on the number of homes PennDOT was going to have to acquire.

#### 9. NEW BUSINESS:

- a) <u>Chal-Brit EMS:</u> Deputy Chief Ryan Brunk gave a detailed presentation on the possible Chal-Brit EMS service for Hilltown Township residents.
- b) <u>VMSC:</u> Chief Shane Wheeler gave a detailed presentation on the possible VMSC EMS service for Hilltown Township residents.

Page 3 Board of Supervisors May 28, 2024

- c) <u>H&K Extension of Hours June 1 30, 2024:</u> Motion was made by Vice Chairman Groff, seconded by Supervisor Metzinger, and carried unanimously to grant the extension of hours between June 1, 2024, and June 30, 2024, for the Concrete Batch Plant at Rahns Construction Materials Co., and the Asphalt Batch Plant and Crushing Plant at the Chalfont Quarry per the letter dated May 22, 2024, with the exception of striking the part in the letter in regard to "and/or private customers". There was no public comment.
- 10. <u>SUPERVISOR'S COMMENTS:</u> Vice Chairman Groff thanked the Police Department for their help with the water main break on Lawndale Avenue. Supervisor Metzinger commented that the Public Works Department has partnered with the Travis Manion Foundation for an event on Sunday to plant trees at the Civic Park and there will be Veterans there as well. Supervisor Metzinger stated he will be looking to wrap up an evaluation in the coming months to implement a tax credit within Hilltown Township for real estate taxes to active Fire and EMS volunteers that are within the community.
- 11. <u>PUBLIC COMMENT:</u> Chris Engelhart read a statement regarding the Garlan Zoning Hearing Board Decision. Brian Richardson thanked the Board of Supervisors for the 309 Connector updates.
- 12. PRESS CONFERENCE: None.
- 13. <u>ADJOURNMENT:</u> Upon motion by Supervisor Metzinger, seconded by Vice Chairman Groff and carried unanimously, the May 28, 2024, Hilltown Township Board of Supervisors meeting was adjourned at 8:44 PM.

Respectfully submitted,

Joseph A. Metzinger

Township Secretary/Treasurer

(\*NOTE: These minutes were transcribed from notes and recordings and should not be considered official until approved by the Board of Supervisors at a public meeting).



# HILLTOWN TOWNSHIP

### **BILLS LIST SUMMARY**

# MAY 30, 2024 to JUNE 6, 2024

# **DUE DATE - JUNE 11, 2024**

General Fund	\$ 134,731.85
Park & Recreation Fund	\$ 1,557.81
Capital Projects Fund	\$ 6,172.37
Stormwater System Reserve Fund	\$ 4,265.89
State Highway Aid Fund	\$ 115.62
Escrow Fund	\$ 64,224.25
American Rescue Plan Act Fund	\$ 15,360.92
Total All Funds	\$ 226,428.71

Invoice #	Inv Date	Post Date	Pay Term	PO # 1099 Urg Bank #	Reference	<b>Description</b>	Invoice Amt
Vendor #:	ARMOUR (ARMOUR & SO	ONS ELECTRIC,	INC.)				
10041214	05/23/24		0 % 0 NET 0	0 11		RT 309/ORVILLA	195.00
910038288	03/11/24		0 % 0 NET 0	0 11		RT 309/ORVILLA	3,930.72
910039249	05/30/24		0 % 0 NET 0	0 11		RT 309/ORVILLA	340.00
910039271	05/30/24	05/30/24	0 % 0 NET 0	0 11		HILLTOWN PK/CALLOW	360.91
ARMOUR: 4 R	Record(s)					Total for ARMOUR:	4,826.63
Vendor #:	ASSOCIATED (Associated	Imaging Solutions	, Inc.)				
502603	06/03/24	06/03/24	0 % 0 NET 0	0 11		CONTRACT COPIES	196.35
ASSOCIATED.	: 1 Record(s)					Total for ASSOCIATED:	196.35
Vendor #:	BAHPCO (BAHPCO, INC.)						
257836	05/21/24	05/21/24	0 % 0 NET 0	0 11		PD/RE-KEY	196.00
BAHPCO: 1 R	ecord(s)					Total for BAHPCO:	196.00
Vendor #:	BED SUPER (BEDMINSTE	ER TOWNSHIP)					
24-100	05/22/24	05/22/24	0 % 0 NET 0	0 11		RT 313/113 SHARED LIGH	512.60
BED SUPER:	1 Record(s)					Total for BED SUPER :	512.60
Vendor #:	BERKHEIMER (H. A. BER	KHEIMER, INC.)					
145	05/31/24		0 % 0 NET 0	0 11		EIT	12.74
BERKHEIMEI	R: 1 Record(s)					Total for BERKHEIMER :	12.74
Vendor #:	BR SCHOLL (B.R. SCHOL	I SALES & SEDV	UCE INC)				
117063	05/20/24		0 % 0 NET 0	0 11		PW/#45/INSPECTION	96.00
117079	05/23/24		0 % 0 NET 0	0 11		PW/#44/INSPECTION	96.00
117081	05/23/24		0 % 0 NET 0	0 11		PW/#48/INSP/SENSOR	151.00
BR SCHOLL: .	3 Record(s)					Total for BR SCHOLL :	343.00
Vendor #:	COMCAST (Comcast)						
051624	05/16/24	05/16/24	0 % 0 NET 0	0 11		ADMIN INTERNET/PHON	295.05
051724	05/17/24		0 % 0 NET 0	0 11		PD/TV BOXES	22.42
COMCAST: 2	Record(s)					Total for COMCAST :	317.47
Vendor #:	CONCOURS (CONCOURS	ALITOMOTIVE)					
3749	05/31/24		0 % 0 NET 0	0 11		PD/COMPUTER INSTALL	233.65
CONCOURS:						Total for CONCOURS :	233.65
	. ,	EDIC DIC				Total for Concocks.	200.03
Vendor #: 28425	DAVIDHEIS (DAVIDHEIS) 05/21/24		0 % 0 NET 0	0 11		PD/VASCAR TESTING	400.00
		03/21/24	0 70 0 NET 0	0 11		_	
DAVIDHEIS:						Total for DAVIDHEIS:	400.00
Vendor #:	DE LAGE (DE LAGE LAN						
82646689	05/25/24	05/25/24	0 % 0 NET 0	0 11		ADMIN/PD PRINTER LEA	575.12
DE LAGE: 1 R	Record(s)					Total for DE LAGE :	575.12
Vendor #:	DEBBIE'S (DEBBIE'S CLE						
12637	05/25/24	05/25/24	0 % 0 NET 0	0 11		OFFICE CLEANING	1,475.00
DEBBIE'S: 1 F	Record(s)					Total for DEBBIE'S:	1,475.00
Vendor #:	DVHT (DELAWARE VALL	EY HEALTH TRU	JST)				
27182	06/01/24	06/01/24	0 % 0 NET 0	0 11		JUNE HEALTH/DENTAL	81,758.73
DVHT: 1 Reco	ord(s)					Total for DVHT:	81,758.73
Vendor #:	EASTERN (EASTERN WA	REHOUSE DISTR	RUBTORS, LLC)				
5IV847811	06/06/24	06/06/24	0 % 0 NET 0	0 11		PW/#46/OIL/AIR FILTERS	212.77
5IV847814	06/06/24	06/06/24	0%0 NET $0$	0 11		PW/#52/OIL FILTER	31.99
5IV847820	06/06/24	06/06/24	0 % 0 NET 0	0 11		PW/#52/VARIOUS FILTER	169.74
EASTERN: 3 R	Record(s)					Total for EASTERN:	414.50
Vendor #:	ECYNBRO (ECYNBRO TR	LUCKING)					
142374	05/07/24	05/07/24	0 % 0 NET 0	0 11		SIDEWALKS	320.00

Invoice # Vendor #:	GALCO (GALCO	Inv Date	Post Date	Pay Term	PO# 1099 Urg Bank#	Reference	<b>Description</b>	Invoice Amt
90776	GALCO (GALCO	05/21/24	05/21/24	0 % 0 NET 0	0 11		OFFICE PHONES	675.60
GALCO: 1 Red	cord(s)						Total for GALCO :	675.60
Vendor #:	GENERAL CO (G	ENERAL CO	DE)					
GC00125999	`	06/01/24	06/01/24	0 % 0 NET 0	0 11		ECODE 360 ANNUAL MA	995.00
GENERAL CO	): 1 Record(s)						Total for GENERAL CO:	995.00
Vendor #:	H & K (H & K M	ATERIALS)						
43312		05/18/24	05/18/24	0 % 0 NET 0	0 11		PW/BLACKTOP	163.66
H & K: 1 Reco	ord(s)						Total for H & K:	163.66
Vendor #:	HOME (HOME D	EPOT CRED	IT SERVICES)					
052824		05/28/24	05/28/24	0 % 0 NET 0	0 11		SHOP/BLDG SUPPLIES	679.44
HOME: 1 Rec	ord(s)						Total for HOME:	679.44
Vendor #:	IT BUSI (IT BUSI							
5229		06/01/24	06/01/24 06/01/24	0 % 0 NET 0	0 11 0 11		PD MONTHLY MAINT ADMIN MONTHLY MAIN	849.00
5230	aand(a)	06/01/24	00/01/24	0 % 0 NET 0	0 11		_	805.00
IT BUSI: 2 Red		EVATONE A	OLI ECTIONS	CD CLUD)			Total for IT BUSI:	1,654.00
Vendor #: 091104230006	KEYSTONE G (K 57	05/31/24	05/31/24	0 % 0 NET 0	0 11		EIT	7,503.31
091104230085		05/31/24	05/31/24	0 % 0 NET 0	0 11		LST	927.10
KEYSTONE G	: 2 Record(s)						Total for KEYSTONE G:	8,430.41
Vendor #:	LANDIS (LANDI	S BLOCK AN	ID CONCRETE	E)				
1026303	· ·	05/07/24	05/07/24	0 % 0 NET 0	0 11		SIDEWALKS	273.00
LANDIS: 1 Re	cord(s)						Total for LANDIS :	273.00
Vendor #:	LITTLE'S (ROBE	RT E. LITTLI	E, INC.)					
1103956		05/22/24	05/22/24	0 % 0 NET 0	0 11		PW/410J/OIL	146.95
LITTLE'S: 1 R	Pecord(s)						Total for LITTLE'S:	146.95
Vendor #:	MACMILLIAN (N	Macmillan Oil	Co., of Allento	wn)				
129898		05/21/24	05/21/24	0 % 0 NET 0	0 11		PW/OIL	34.00
MACMILLIAN	V: I Record(s)						Total for MACMILLIAN:	34.00
Vendor #:	MG FINANCL (M							
32848		06/01/24	06/01/24	0 % 0 NET 0	0 11		POSTAGE/BASE LEASE	135.00
MG FINANCL	L: 1 Record(s)						Total for MG FINANCL:	135.00
Vendor #:	MISSION SQ (MI			0.0/.0.31575.0	0 11		455 DI ANI MUTANINI D	1 400 40
060524	1.D. 1()	06/03/24	06/03/24	0 % 0 NET 0	0 11		457 PLAN WITHHELD	1,409.49
MISSION SQ:	, ,						Total for MISSION SQ:	1,409.49
Vendor #: B2402590	NYCO (NYCO CO	ORPORATION 05/28/24	N) 05/28/24	0 % 0 NET 0	0 11		PW/SUPPLIES	140.07
NYCO: 1 Reco	ard(e)	03/26/24	03/26/24	0 70 0 NET 0	0 11		Total for NYCO :	140.07
		MIDHCIDAL	LEACHE)				Total for NTCO.	140.07
Vendor #: 7341	PA MUN LEA (PA	05/29/24	05/29/24	0 % 0 NET 0	0 11		PELRAS DUES	450.00
PA MUN LEA:	: 1 Record(s)				·		Total for PA MUN LEA:	450.00
Vendor #:	PECO (PECO EN	ERGY COMP	ANY)					
060324	1200 (1200 EIV	06/03/24	06/03/24	0 % 0 NET 0	0 11		RT 309	29.10
PECO: 1 Reco	ord(s)						Total for PECO :	29.10

Invoice #	Inv Date	Post Date	Pay Term	PO # 1099 Urg Bank #	Reference	<b>Description</b>	Invoice Amt
Vendor #:	PPL (PPL ELECTRIC UTILIT	IES)					
051624097	05/16/24	05/16/24	0 % 0 NET 0	0 11		CALLOWHILL RD BLINK	25.54
051624366	05/16/24	05/16/24	0 % 0 NET 0	0 11		PW BLDG	275.15
051624373	05/16/24	05/16/24	0 % 0 NET 0	0 11		13 W CREAMERY RD	869.83
051624759	05/16/24	05/16/24	0 % 0 NET 0	0 11		POLE BARN/SALT SHED	72.66
051624801	05/16/24	05/16/24	0 % 0 NET 0	0 11		RT 113/CALLOWHILL	34.42
051624947	05/16/24	05/16/24	0 % 0 NET 0	0 11		GREEN ST	31.12
0516924177	05/16/24	05/16/24	0 % 0 NET 0	0 11		CALLOWHILL RD FLASF	25.81
052124975 0521254589	05/21/24 05/21/24	05/21/24 05/21/24	0 % 0 NET 0 0 % 0 NET 0	0 11 0 11		HILLTOWN PK/CALLOW DIAMOND ST FLASHING	34.12 26.10
052324229	05/23/24	05/23/24	0 % 0 NET 0	0 11		RT 113/DIAMOND	31.32
052324435	05/23/24	05/23/24	0 % 0 NET 0	0 11		RICKERT ROAD	25.22
052324441	05/23/24	05/23/24	0 % 0 NET 0	0 11		RICKERT RD	26.10
052424697	05/24/24	05/24/24	0 % 0 NET 0	0 11		HILLTOWN PK/SWARTLI	26.24
052424741	05/24/24	05/24/24	0 % 0 NET 0	0 11		HILLTOWN PK FLASHIN	25.69
052824564	05/28/24	05/28/24	0 % 0 NET 0	0 11		HILLTOWN PK/LIMEKIL	41.58
053024074	05/30/24	05/30/24	0 % 0 NET 0	0 11		STREET LIGHTS	3,638.58
053024512	05/30/24	05/30/24	0 % 0 NET 0	0 11		ARBORS LED LIGHTS	189.04
PPL: 17 Reco	rd(s)					Total for PPL :	5,398.52
Vendor #:	PSATSCDL (PSATS CDL PRO	OGP A M)					ŕ
154833X6C4	05/21/24	05/21/24	0 % 0 NET 0	0 11		PW/CDL TEST	80.00
		03/21/24	0 70 0 NL1 0	0 11		_	
PSATSCDL: 1 Vendor #:	REESE'S (REESE'S GARAGE	INC)				Total for PSATSCDL:	80.00
63883	05/03/24	05/03/24	0 % 0 NET 0	0 11		PD/36-02/SCAN/SENSOR	216.62
63884	05/02/24	05/02/24	0 % 0 NET 0	0 11		PD/36-01/INSP/WIPERS/B	209.21
64088	05/28/24	05/28/24	0 % 0 NET 0	0 11		PD/36-12/LUBE/OIL/FILTI	104.67
REESE'S: 3 Re	ecord(s)					Total for REESE'S :	530.50
Vendor #:	RHYTHM (RHYTHM ENGIN	IEERING LLC	1				
3788	05/06/24	05/06/24	0 % 0 NET 0	0 11		RT 309/ORVILLA SERVIC	500.00
RHYTHM: 1 R						Total for RHYTHM :	500.00
		OFFICE)				Total for KITT TIEVE.	200.00
Vendor #:	RICHTER (RICHTER TOTAL		0.0/ 0.NET 0	0 11		ADMIN/PD SUPPLIES	200.47
1926077	05/30/24	05/30/24	0 % 0 NET 0	0 11		_	389.47
RICHTER: 1 I	Record(s)					Total for RICHTER:	389.47
Vendor #:	STARBRITE (STAR BRITE C	AR WASH)					
HT42	06/01/24	06/01/24	0 % 0 NET 0	0 11		PD/VEHICLE DETAILS	72.00
STARBRITE:	l Record(s)					Total for STARBRITE:	72.00
Vendor #:	STEVE TIRE (STEVE'S TIRE	SERVICE)					
1282	05/07/24	05/07/24	0 % 0 NET 0	0 11		PW/REPAIR TIRE	125.00
STEVE TIRE:	1 Record(s)					Total for STEVE TIRE:	125.00
Vendor #:	SUBURBAN (SUBURBAN PI	ROPANE)					
600319	05/28/24	05/28/24	0 % 0 NET 0	0 11		PW/DIESEL FULE	676.29
600356	06/03/24	06/03/24	0 % 0 NET 0	0 11		DIESEL FUEL	508.14
SUBURBAN:	2 Record(s)					Total for SUBURBAN :	1,184.43
Vendor #:	TRANSUNION (TransUnion R	Risk and Alterna	tive)				
202405	06/01/24	06/01/24	0 % 0 NET 0	0 11		PD/MONTHLY	109.20
TRANSUNION	N: 1 Record(s)					Total for TRANSUNION:	109.20
Vendor #:	TREEEX (TREE EX)						
17967	05/22/24	05/22/24	0 % 0 NET 0	0 11		STUMP GRINDING	1,020.00
18038	05/31/24	05/31/24	0 % 0 NET 0	0 11		TWP BLDG WEED/GRAS	2,400.00
TREEEX: 2 Re	ecord(s)					Total for TREEEX :	3,420.00
Vendor #:	WAST (WM CORPORATE SE	ERVICES, INC.)					
3483042	05/16/24	05/16/24	0 % 0 NET 0	0 11		TRASH COLLECTION	549.65
WAST: 1 Reco	ord(s)					Total for WAST:	549.65

# **AP Invoice Summary Report**

Invoice #	Inv Date	Post Date	Pay Term	PO# 1099 Urg Bank#	Reference	<b>Description</b>	Invoice Amt
Vendor #:	WEX BANK (WEX BANK)						
97392502	05/31/24	05/31/24	0 % 0 NET 0	0 11		DIESEL/GASOLINE	7,286.71
WEX BANK:	l Record(s)					Total for WEX BANK :	7,286.71
Vendor #:	WITMER (WITMER PUBLIC	SAFETY GRO	UP, INC.)				
486826	05/29/24	05/29/24	0 % 0 NET 0	0 11		PD/SUPPLIES	172.38
WITMER: 1 R	ecord(s)					Total for WITMER :	172.38
Vendor #:	WUERSTLE (JACK D. WUER	STLE)					
3544	06/04/24	06/04/24	0 % 0 NET 0	0 11		PROFESSIONAL	5,725.23
WUERSTLE:	l Record(s)					Total for WUERSTLE :	5,725.23
Vendor #:	WYNN ASSOC (WYNN ASSO	CIATES, INC.	)				
052424	05/24/24	05/24/24	0 % 0 NET 0	0 11		PROFESSIONAL	2,391.25
WYNN ASSOC	C: 1 Record(s)					Total for WYNN ASSOC :	2,391.25
Report: 73 Re	cord(s)					Total for this Report :	134,731.85

CRITERIA

Detail Report Sorted by Vendor #+ Invoice #

Specific Option(s):
1.) Include Regular Invoices
2.) Include Debit Invoices
3.) Include Prepayment Invoices

Filter(s): Entry Date: From 06/02/24 Until 06/06/24

### PARK & RECREATION FUND

# **AP Invoice Summary Report**

Invoice #	Inv Date	Post Date	Pay Term	PO # 1099 Urg Bank #	Reference	<b>Description</b>	Invoice Amt
Vendor #: EASTERN (EASTE	ERN WARE	HOUSE DISTR	IBUTORS, LLC)				
5CN106755	05/21/24	05/21/24	0 % 0 NET 0	0 105		2 CORE RETURNS	-18.00
5IV847825	06/06/24	06/06/24	0 % 0 NET 0	0 105		MOWER AIR FILTER	34.89
EASTERN: 2 Record(s)						Total for EASTERN:	16.89
Vendor #: FROMM (FROMM	ELECTRIC	CAL SUPPLY C	ORP.)				
52121650	05/24/24	05/24/24	0 % 0 NET 0	0 105		PARK BLDG LIGHTS	117.08
52121655	05/24/24	05/24/24	0 % 0 NET 0	0 105		PARK BLDG LIGHTS	58.54
FROMM: 2 Record(s)						Total for FROMM :	175.62
Vendor #: GRUSHESKI (ROE	BERT GRUS	HESKI)					
001841	05/16/24	05/16/24	0 % 0 NET 0	0 105		PARK FLOWERS	74.00
GRUSHESKI: 1 Record(s)						Total for GRUSHESKI :	74.00
Vendor #: HOME (HOME DE	POT CRED	IT SERVICES)					
052824	05/28/24	05/28/24	0 % 0 NET 0	0 105		PARK SUPPLIES/EQUIP	361.11
HOME: 1 Record(s)						Total for HOME :	361.11
Vendor #: LITTLE'S (ROBER	T E. LITTLE	E, INC.)					
1103249	05/21/24	05/21/24	0 % 0 NET 0	0 105		MOWER SUPPLIES	44.11
1107696	06/03/24	06/03/24	0 % 0 NET 0	0 105		MOWER PARTS/SUPPLIE	619.60
LITTLE'S: 2 Record(s)						Total for LITTLE'S:	663.71
Vendor #: PORTABOWL (PO	RT A BOWL	RESTROOM	COMPANY)				
14206	05/22/24	05/22/24	0 % 0 NET 0	0 1 05		BLOOMING GLEN PK RE	145.00
PORTABOWL: 1 Record(s)						Total for PORTABOWL :	145.00
Vendor #: PPL (PPL ELECTR	IC UTILITII	ES)					
052124963	05/21/24	05/21/24	0 % 0 NET 0	0 105		CIVIC PARK	121.48
PPL: 1 Record(s)						Total for PPL :	121.48
Report: 10 Record(s)						Total for this Report :	1,557.81

CRITERIA

Detail Report Sorted by Vendor # + Invoice #

Entry Date: From 06/02/24 Until 06/06/24

Specific Option(s):
1.) Include Regular Invoices
2.) Include Debit Invoices
3.) Include Prepayment Invoices

02:58:53 PM

### CAPITAL PROJECTS FUND

Page 1 of 1

Printed By: Supervisor

# **AP Invoice Summary Report**

Invoice #		Inv Date	Post Date	Pay Term	PO # 1099 Urg Bank #	Reference	<b>Description</b>	Invoice Amt
Vendor #:	H & K (H & K M	IATERIALS)						
43313		05/18/24	05/18/24	0 % 0 NET 0	0 130		ORCHARD HILL	938.37
H & K: 1 Reco	ord(s)						Total for H & K:	938.37
Vendor #:	LAW (LAW ENF	ORECEMENT	Γ ACCREDIATI	ION SERVICES L)				
1238		06/03/24	06/03/24	0 % 0 NET 0	0 130		PD/PLEAC INSTALLMEN	5,000.00
LAW: 1 Record	d(s)						Total for LAW :	5,000.00
Vendor #:	VIMCO (VIMCO	<b>)</b> )						
788293		05/13/24	05/13/24	0 % 0 NET 0	0 130		ORCHARD HILL	234.00
VIMCO: 1 Red	cord(s)						Total for VIMCO:	234.00
							_	
Report: 3 Reco	ord(s)						Total for this Report :	6,172.37

CRITERIA

Detail Report Sorted by Vendor # + Invoice #

- Specific Option(s):
  1.) Include Regular Invoices
  2.) Include Debit Invoices
  3.) Include Prepayment Invoices

Filter(s): Entry Date: From 06/02/24 Until 06/06/24

### STORMWATER SYSTEM RESERVE FUND

# **AP Invoice Summary Report**

Invoice #		Inv Date	Post Date	Pay Term	PO # 1099 Urg Bank #	Reference	<b>Description</b>	Invoice Amt
Vendor #:	COMMONWEAR	H (COMMON	WEALTH PRE	CAST, INC.)				
29670		05/24/24	05/24/24	0 % 0 NET 0	0 133		ORCHARD HILL SWM	300.00
29690		05/31/24	05/31/24	0 % 0 NET 0	0 133		PW/STORMWATER MGM	750.00
COMMONWI	EAH: 2 Record(s)						Total for COMMONWEAH:	1,050.00
Vendor #:	H & K (H & K M.	ATERIALS, i	NC.)					
43409		05/25/24	05/25/24	0 % 0 NET 0	0 133		PW/STORMWATER MGM	190.93
43514		05/31/24	05/31/24	0 % 0 NET 0	0 133		PW/STORMWATER MGM	282.95
H & K: 2 Rec	cord(s)						Total for H & K:	473.88
Vendor #:	HOLLEY (HOLL)	EY CONTAIN	NER SERVICE	)				
5993		06/03/24	06/03/24	0 % 0 NET 0	0 133		SWM/INLET TOPS	700.00
HOLLEY: 1 R	Record(s)						Total for HOLLEY:	700.00
Vendor #:	LANDIS (LANDI	S BLOCK A	ND CONCRET	E)				
1027584		05/20/24	05/20/24	0 % 0 NET 0	0 133		ORCHARD HILL SWM	388.09
1028791		05/31/24	05/31/24	0 % 0 NET 0	0 133		PW/STORMWATER MGM	219.20
LANDIS: 2 Re	ecord(s)						Total for LANDIS :	607.29
Vendor #:	LAPPS (LAPP'S I	LANDSCAPE	PRODUCTS,	LLC)				
6765		06/01/24	06/01/24	0 % 0 NET 0	0 1		SWM/ORCHARD HILL	526.00
LAPPS: 1 Red	cord(s)						Total for LAPPS :	526.00
Vendor #:	MOYER I/O (MO	YER INDOO	R / OUTDOOR	<b>t</b> )				
303800		05/22/24	05/22/24	0 % 0 NET 0	0 133		ORCHARD HILL SWM	418.50
MOYER I/O:	1 Record(s)						Total for MOYER I/O:	418.50
Vendor #:	NACEVILLE (NA	ACEVILLE M	IATERIALS)					
98680		05/18/24	05/18/24	0 % 0 NET 0	0 133		SWM	490.22
NACEVILLE:	: 1 Record(s)						Total for NACEVILLE :	490.22
Report: 10 Re	ecord(s)						Total for this Report :	4,265.89
кероп. 10 ке	coru(s)						=	4,203.09

CRITERIA

06/06/24 02:58:09 PM STATE HIGHWAY AID FUND

### Page 1 of 1

Printed By: Supervisor

# **AP Invoice Summary Report**

Invoice #	Inv Date	Post Date	Pay Term	PO# 1099 Urg Bank#	Reference	<b>Description</b>	Invoice Amt
Vendor #: ETC (ESTAB)	LISHED TRAFFI	C CONTROL)					
20779	05/30/24	05/30/24	0 % 0 NET 0	0 135		ROAD SIGNS	115.62
ETC: 1 Record(s)						Total for ETC :	115.62
Report: 1 Record(s)						Total for this Report :	115.62

CRITERIA

Detail Report Sorted by Vendor # +Invoice #

- Specific Option(s):
  1.) Include Regular Invoices
  2.) Include Debit Invoices
  3.) Include Prepayment Invoices

Filter(s): Entry Date: From 06/02/24 Until 06/06/24

# **AP Invoice Summary Report**

Invoice #	Inv Da	te Post Date	Pay Term	PO# 1099 Urg Bank#	Reference	<b>Description</b>	Invoice Amt
Vendor #:	CM PROP (CM PROPERT	Y MANAGEMEN	Γ)				
060624	06/06/2	4 06/06/24	0 % 0 NET 0	0 1		ESCROW RELEASE	2,576.61
CM PROP: 1	Record(s)					Total for CM PROP:	2,576.61
Vendor #:	FWC (FWC PROPERTIES	LLC)					
060424	06/04/2	4 06/04/24	0 % 0 NET 0	0 1		ESCROW RELEASE	1,426.81
FWC: 1 Recor	rd(s)					Total for FWC :	1,426.81
Vendor #:	HALLMARK (HALLMAR	K HOMES GROU	P, INC.)				
060624	06/06/2	4 06/06/24	0 % 0 NET 0	0 192		ESCROW RELEASE	20,949.13
HALLMARK:	1 Record(s)					Total for HALLMARK :	20,949.13
Vendor #:	NEROSA (TONY NEROSA	<b>A</b> )					
060424	06/04/2	4 06/04/24	0 % 0 NET 0	0 1		ESCROW RELEASE	4,101.60
NEROSA: 1 R	Record(s)					Total for NEROSA :	4,101.60
Vendor #:	RUSH (MELANIE RUSH)						
060324	06/03/2	4 06/03/24	0 % 0 NET 0	0 1		ESCROW RELEASE	4,109.28
RUSH: 1 Reco	ord(s)					Total for RUSH :	4,109.28
Vendor #:	WAWA (WAWA, INC.)						
052824	05/28/2	4 05/28/24	0 % 0 NET 0	0 192		ESCROW RELEASE	18,567.65
WAWA: 1 Rec	ord(s)					Total for WAWA :	18,567.65
Vendor #:	WUERSTLE (JACK D. W	UERSTLE)					
060424	06/04/2	4 06/04/24	0 % 0 NET 0	0 192		PROFESSIONAL	2,608.50
WUERSTLE:	1 Record(s)					Total for WUERSTLE :	2,608.50
Vendor #:	WYNN ASSOC (WYNN A	SSOCIATES, INC.	.)				
052424	05/24/2	4 05/24/24	0 % 0 NET 0	0 192		PROFESSIONAL	9,884.67
WYNN ASSOC	C: 1 Record(s)					Total for WYNN ASSOC :	9,884.67
Report: 8 Rec	rord(s)					Total for this Report :	64,224.25

CRITERIA

Detail Report Sorted by Vendor # + Invoice #

Specific Option(s):
1.) Include Regular Invoices
2.) Include Debit Invoices
3.) Include Prepayment Invoices

Filter(s):

Entry Date: From 06/02/24 Until 06/06/24

06/06/24 02:57:14 PM American Rescue Plan Act Fund

Page 1 of 1

Printed By: Supervisor

# **AP Invoice Summary Report**

Invoice #		Inv Date	Post Date	Pay Term	PO# 1099 Urg Bank#	Reference	<b>Description</b>	Invoice Amt
Vendor #:	EDS TV (EDS T	V)						
1003		04/01/24	04/01/24	0 % 0 NET 0	0 197		MEETING ROOM TV'S/A	7,433.00
EDS TV: 1 Re	cord(s)						Total for EDS TV :	7,433.00
Vendor #:	WYNN ASSOC (	WYNN ASSO	CIATES, INC.)					
052424		05/24/24	05/24/24	0 % 0 NET 0	0 1		PROFESSIONAL	7,927.92
WYNN ASSOC	C: 1 Record(s)						Total for WYNN ASSOC :	7,927.92
							_	
Report: 2 Reco	ord(s)						Total for this Report :	15,360.92

CRITERIA

Detail Report Sorted by Vendor #+ Invoice #

Specific Option(s):
1.) Include Regular Invoices
2.) Include Debit Invoices
3.) Include Prepayment Invoices

Filter(s): Entry Date: From 06/02/24 Until 06/06/24



# HILLTOWN TOWNSHIP

### **BILLS LIST SUMMARY**

# JUNE 7, 2024 to JUNE 18, 2024

# **DUE DATE - JUNE 25, 2024**

General Fund	\$ 32,018.78
Park & Recreation Fund	\$ 2,751.77
Stormwater System Reserve Fund	\$ 707.15
State Highway Aid Fund	\$ 1,203.76
Escrow Fund	\$ 31,019.29
Total All Funds	\$ 67,700.75

Invoice #	Inv Date	Post Date	Pay Term	PO # 1099 Urg Bank #	Reference	<b>Description</b>	Invoice Amt
Vendor #: 6364278	A & T (A & T CHEVROLET) 06/18/24	06/18/24	0 % 0 NET 0	0 11		PD/TAHOE FILTER	115.96
A & T: 1 Reco		00/10/21	0 /0 0 1121 0	V 11		Total for A & T:	115.96
Vendor #:	ARMOUR (ARMOUR & SO	NS ELECTRIC	NC)				
910039499	06/07/24	06/07/24	0 % 0 NET 0	0 11		RT 113/RT 309 NB RAMP	1,125.60
910039503	06/07/24	06/07/24	0 % 0 NET 0	0 11		RT 113/COUNTY LINE PL	1,125.60
910039541	06/11/24	06/11/24	0 % 0 NET 0	0 11		RT 113/BETHLEHEM PK	383.80
ARMOUR: 3 I	Record(s)					Total for ARMOUR:	2,635.00
Vendor #:	BARRY ISET (BARRY ISET	T & ASSOCIATI	ES INC.)				
0189541	06/12/24	06/12/24	0 % 0 NET 0	0 11		PA UCC/PLAN REVIEW/I	7,040.00
0189542	06/12/24	06/12/24	0 % 0 NET 0	0 11		ZONING/MAY	4,375.00
BARRY ISET:	2 Record(s)					Total for BARRY ISET :	11,415.00
Vendor #:	BERG PARTS (BERGEY'S)						
TK734059F	06/12/24	06/12/24	0 % 0 NET 0	0 11		CHIPPER TIRES	720.66
BERG PARTS	: 1 Record(s)					Total for BERG PARTS :	720.66
Vendor #:	BR SCHOLL (B.R. SCHOLL	SALES & SERV	TCE, INC.)				
117160	06/13/24	06/13/24	0 % 0 NET 0	0 11		#46/INSPECTION	96.00
BR SCHOLL:	1 Record(s)					Total for BR SCHOLL:	96.00
Vendor #:	BRITTON (BRITTON INDU	STRIES)					
1145858	06/13/24	06/13/24	0 % 0 NET 0	0 11		BRUSH REMOVAL	120.65
1145871	06/13/24	06/13/24	0 % 0 NET 0	0 11		LOG REMOVAL	84.69
BRITTON: 2 I	Record(s)					Total for BRITTON :	205.34
Vendor #:	CANTLIN (MICHAEL CAN	ΓLIN)					
061824	06/18/24	06/18/24	0 % 0 NET 0	0 11		SHOE REIMBURSEMENT	280.25
CANTLIN: 11	Record(s)					Total for CANTLIN:	280.25
Vendor #:	CRYSTAL (CRYSTAL SPRIN	NGS)					
061524	06/15/24	06/15/24	0 % 0 NET 0	0 11		BOTTLED WATER	284.24
CRYSTAL: 1 F	Record(s)					Total for CRYSTAL:	284.24
Vendor #:	EASTERN (EASTERN WAR	EHOUSE DISTR	RUBTORS, LLC)				
5CN107405	06/13/24	06/13/24	0 % 0 NET 0	0 11		CORE RETURN	-36.00
5IV848543	06/10/24	06/10/24	0 % 0 NET 0	0 11		#5/BRAKE PEDAL PAD	14.47
5IV849854	06/13/24	06/13/24	0 % 0 NET 0	0 11		#5/BATTERY/CORE	385.14
5IV850986	06/17/24	06/17/24	0 % 0 NET 0	0 11		HYDRAULIC	13.79
5IV850988 5IV850989	06/17/24 06/17/24	06/17/24 06/17/24	0 % 0 NET 0 0 % 0 NET 0	0 11 0 11		OIL FILTER CABIN AIR FILTER/HYDI	26.39 121.68
		00/1//24	0 70 0 NET 0	0 11		_	525.47
EASTERN: 6			TIONE DIG			Total for EASTERN:	323.47
Vendor #: 90812	GALCO (GALCO BUSINES: 06/10/24	06/10/24	0 % 0 NET 0	0 11		OFFICE PHONES	610.56
GALCO: 1 Re		00/10/24	0 % 0 NET 0	0 11		_	
			20110			Total for GALCO:	610.56
Vendor #: 053124	GANNETT (GANNETT PEN 05/31/24	05/31/24	0 % 0 NET 0	0 11		ORD/SWM/MTG ADVERT	2,413.13
		03/31/24	0 % 0 NET 0	0 11		_	2,413.13
GANNETT: 1	**					Total for GANNETT:	2,413.13
Vendor #: 43609	H & K (H & K MATERIALS)		0.0/ 0.NET 0	0 11		DDIVEWAY DIDE/MILL D	127.70
43610	06/08/24 06/08/24	06/08/24 06/08/24	0 % 0 NET 0 0 % 0 NET 0	0 11 0 11		DRIVEWAY PIPE/MILL R DRIVEWAY PIPE/MILL R	127.70 251.65
H & K: 2 Reco		00/00/24	O /O O INET U	V 11		Total for H & K:	379.35
		ICE COMPANY				TOTAL FOR H & K:	317.33
Vendor #: 205767	LANDIS FEN (LANDIS FEN 06/06/24	06/06/24	0 % 0 NET 0	0 11		HEMLOCK RAILS/VARIC	725.00
LANDIS FEN.		00/00/24	0 /0 0 INET 0	V 11		Total for LANDIS FEN:	725.00
	• •	HCTC INC)				IUIAI IUI LANDIS FEN :	123.00
Vendor #: 9311605499	LAWSON (LAWSON PROD) 06/10/24	06/10/24	0 % 0 NET 0	0 11		PW SUPPLIES	651.49
LAWSON: 1 R		55,10,21		V 11		Total for LAWSON :	651.49
1.11 DON. 1 IV	(0)					Idai idi LAWSON :	031.49

Invoice #		Inv Date	Post Date	Pay Term	PO # 1099 I	Urg Bank #	Reference	<b>Description</b>	Invoice Amt
Vendor #: 68629	M&W (M&W PR)	ECAST & CC 06/05/24	ONSTRUCTION 06/05/24	V SUPPLY) 0 % 0 NET 0	0	11		MILL RD PIPE	915.20
M&W: 1 Reco	ord(s)	00/03/24	00/03/24	0 70 0 NET 0	0	11		Total for M&W:	915.20
Vendor #:	MACMILLIAN (N	Macmillan Oil	Co. of Allento	wn)				1011110111100	,
144134	WITCHIEDITY (I	06/13/24	06/13/24	0 % 0 NET 0	0	11		SHOP SUPPLIES	80.00
MACMILLIAN	N: 1 Record(s)							Total for MACMILLIAN :	80.00
Vendor #:	NYCO (NYCO CO	ORPORATIO	N)						
B2402956		06/12/24	06/12/24	0 % 0 NET 0	0	11		PW SUPPLIES	8.65
NYCO: 1 Reco	ord(s)							Total for NYCO:	8.65
Vendor #:	PPL (PPL ELECT	RIC UTILITI	ES)						
060424430		06/07/24	06/07/24	0 % 0 NET 0	0	11		RT 113/SHOPPING MALL	33.79
060424804		06/04/24	06/04/24	0 % 0 NET 0	0	11		RT 309/ORVILLA	52.10
060424806 061124272		06/04/24 06/11/24	06/04/24 06/11/24	0 % 0 NET 0 0 % 0 NET 0	0	11 11		WALMART/RT 309 RT 113/RT 309	48.83 34.71
061124272		06/11/24	06/11/24	0 % 0 NET 0	0	11		OLD RT 309/RT 113	37.01
061224439		06/12/24	06/12/24	0 % 0 NET 0	0	11		DIAMOND/GLENWOOD	35.41
PPL: 6 Record	d(s)							Total for PPL :	241.85
Vendor #:	RICHTER (RICH	TER TOTAL	OFFICE)						
1927542		06/12/24	06/12/24	0 % 0 NET 0	0	11		ADMIN SUPPLIES	333.83
RICHTER: 1	Record(s)							Total for RICHTER :	333.83
Vendor #:	RUTAN (RUTAN	POLY INDU	STRIES, INC.)						
10098425		04/19/24	04/19/24	0 % 0 NET 0	0	11		PD/SUPPLIES	426.00
RUTAN: 1 Red	cord(s)							Total for RUTAN:	426.00
Vendor #:	SHERWIN-2 (SHI	ERWIN-WILI	LIAMS)						
51866		06/10/24	06/10/24	0 % 0 NET 0	0	11		ROAD PAINTING	53.80
SHERWIN-2:	1 Record(s)							Total for SHERWIN-2:	53.80
Vendor #:	STEVE TIRE (ST	EVE'S TIRE S	SERVICE)						
1382		06/13/24	06/13/24	0 % 0 NET 0	0	11		REPAIR TIRE	167.50
STEVE TIRE:	1 Record(s)							Total for STEVE TIRE :	167.50
Vendor #:	SUBURBAN (SU	BURBAN PR	OPANE)						
600397		06/10/24	06/10/24	0 % 0 NET 0	0	11		DIESEL FUEL	457.46
600418		06/17/24	06/17/24	0 % 0 NET 0	0	11		DIESEL FUEL	450.21
SUBURBAN:	2 Record(s)							Total for SUBURBAN:	907.67
Vendor #:	TIFCO (TIFCO IN	NDUSTRIES)							
71981368		05/25/24	05/25/24	0 % 0 NET 0	0	11		PW/SAFETY VESTS	263.54
TIFCO: 1 Rec	cord(s)							Total for TIFCO:	263.54
Vendor #:	TOSHIBA (TOSH							PD (611PD1 1776	
2887818		05/24/24	05/24/24	0 % 0 NET 0	0	11		PD/SUPPLIES	59.00
TOSHIBA: 1 I	Record(s)							Total for TOSHIBA:	59.00
Vendor #:	TREEEX (TREE I		0.514.404	0.04.03.7777				DEN 4044 4 (CDD DED 40 (CD	
18018		06/14/24	06/14/24	0 % 0 NET 0 0 % 0 NET 0	0	11		REMOVAL/GRINDING/S7	3,445.00
18095	<i>1</i> 2.)	06/14/24	06/14/24	0 % 0 NEI 0	U	11		STUMP GRINDING/YARF	865.00
TREEEX: 2 R	* 7							Total for TREEEX:	4,310.00
Vendor #:	UNITED STA (UN				0	1.1		2ND OTD EVCISE TAV	267.26
061324 UNITED STA:	· I Record(a)	06/13/24	06/13/24	0 % 0 NET 0	U	11		2ND QTR EXCISE TAX  Total for UNITED STA	267.26
	**	PIELO ATTONI	MANITATA					Total for UNITED STA:	267.26
Vendor #: 208905	US ID (US IDENT	06/01/24	MANUAL) 06/01/24	0 % 0 NET 0	0	11		PD/MANUAL UPDATE	95.00
US ID: 1 Reco	ard(s)	JU/U1/24	00/01/24	5 /0 O INE I U	U	1 1		_	
US ID: I RECO	nu(s)							Total for US ID :	95.00

# **AP Invoice Summary Report**

Invoice #	Inv D	Post Date	Pay Term	PO# 1099 Urg	g Bank #	Reference	<u>Description</u>	Invoice Amt
Vendor #:	VERIZON (VERIZON W	/IRELESS)						
9966067947	06/07	/24 06/07/24	0 % 0 NET 0	0 1	1 1		PD BROADBAND	360.58
9966067948	06/07	/24 06/07/24	0 % 0 NET 0	0 1	1 1		CELL PHONES	640.21
VERIZON: 2 Red	cord(s)						Total for VERIZON :	1,000.79
Vendor #:	WAST (WM CORPORAT	ΓE SERVICES, INC	!.)					
3489076	06/03	/24 06/03/24	0 % 0 NET 0	0 1	1 1		TRASH COLLECTION	66.57
WAST: 1 Record	(s)						Total for WAST:	66.57
Vendor #:	ZEP (ZEP SALES AND S	SERVICE)						
9009912738	06/17	//24 06/17/24	0 % 0 NET 0	0 1	1 1		PW/BLDG SUPPLIES	1,764.67
ZEP: 1 Record(s	)						Total for ZEP:	1,764.67
Report: 49 Reco	rd(s)						Total for this Report :	32,018.78

CRITERIA

Detail Report Sorted by Vendor #+ Invoice #

Specific Option(s):
1.) Include Regular Invoices
2.) Include Debit Invoices
3.) Include Prepayment Invoices

### Page 1 of 1

### PARK & RECREATION FUND

#### Printed By: Supervisor **AP Invoice Summary Report**

Invoice #	Inv Date	Post Date	Pay Term	PO # 1099 Urg Bank #	Reference	<b>Description</b>	Invoice Amt
Vendor #:	ADAM VASEY (ADAM VASI	EY LANDSCAF	'ING LLC)	<del></del>		<del></del>	
1399	06/13/24	06/13/24	0 % 0 NET 0	0 105		PARK WEED SPRAYING	350.00
ADAM VASEY	: 1 Record(s)					Total for ADAM VASEY:	350.00
Vendor #:	EASTERN (EASTERN WARE	HOUSE DISTE	RIBUTORS, LLC)				
5CN107347	06/11/24	06/11/24	0 % 0 NET 0	0 1 05		MOWER CORE RETURN	-54.00
5IV848959	06/11/24	06/11/24	0 % 0 NET 0	0 105		MOWER BATTERY	267.23
EASTERN: 2	Record(s)					Total for EASTERN:	213.23
Vendor #:	HOOVER (HOOVER STEEL,	INC.)					
336370	06/10/24	06/10/24	0 % 0 NET 0	0 1 05		MOWER PART	55.00
HOOVER: 1 F	Record(s)					Total for HOOVER :	55.00
Vendor #:	LITTLE'S (ROBERT E. LITTI	LE, INC.)					
1109125	06/06/24	06/06/24	0 % 0 NET 0	0 1 05		MOWER OIL	59.28
LITTLE'S: 1 R	Record(s)					Total for LITTLE'S :	59.28
Vendor #:	MUTT MITT (MUTT MITT)						
713997	06/14/24	06/14/24	0 % 0 NET 0	0 105		PARK CAN LINERS	1,519.83
MUTT MITT:	1 Record(s)					Total for MUTT MITT :	1,519.83
Vendor #:	PACIFIC (PTS PROVIDERS I	NC)					
1128908	06/10/24	06/10/24	0 % 0 NET 0	0 1 05		BLOOMING GL PK PHON	99.00
PACIFIC: 1 R	ecord(s)					Total for PACIFIC :	99.00
Vendor #:	PAUL B (PAUL B MOYER &	SONS INC.)					
6022699	06/10/24	06/10/24	0 % 0 NET 0	0 1 05		MOWER SUPPLIES	455.43
PAUL B: 1 Re	cord(s)					Total for PAUL B:	455.43
Report: 8 Reco	ord(s)					Total for this Report :	2,751.77

CRITERIA

Detail Report Sorted by Vendor #+ Invoice #

Specific Option(s):
1.) Include Regular Invoices
2.) Include Debit Invoices
3.) Include Prepayment Invoices

02:50:08 PM

### STORMWATER SYSTEM RESERVE FUND

### Page 1 of 1

Printed By: Supervisor

# **AP Invoice Summary Report**

Invoice #		Inv Date	Post Date	Pay Term	PO # 1099 U	rg Bank #	Reference	<b>Description</b>	Invoice Amt
Vendor #:	COMMONWEAH	(COMMONV	WEALTH PREC	CAST, INC.)					
29713		06/07/24	06/07/24	0 % 0 NET 0	0	1 33		ORCHARD HILL SWM	250.00
COMMONWEA	H: 1 Record(s)							Total for COMMONWEAH:	250.00
Vendor #:	H & K (H & K MA	TERIALS, iN	VC.)						
43610		06/08/24	06/08/24	0 % 0 NET 0	0	1 33		SPUR/CONESTOGA SWM	266.05
H & K: 1 Record	d(s)							Total for H & K:	266.05
Vendor #:	LANDIS (LANDIS	BLOCK AN	D CONCRETE						
1030541		06/14/24	06/14/24	0 % 0 NET 0	0	1 33		TELEGRAPH SWM	191.10
LANDIS: 1 Reco	ord(s)							Total for LANDIS :	191.10
Report: 3 Record	d(s)							Total for this Report :	707.15

CRITERIA

Detail Report Sorted by Vendor # + Invoice #

- Specific Option(s):
  1.) Include Regular Invoices
  2.) Include Debit Invoices
  3.) Include Prepayment Invoices

06/18/24 02:53:13 PM STATE HIGHWAY AID FUND

Page 1 of 1

Printed By: Supervisor

# **AP Invoice Summary Report**

Invoice #	Inv Date	Post Date	Pay Term	PO# 1099 Urg Bank#	Reference	<b>Description</b>	Invoice Amt
Vendor #: ETC (EST	ABLISHED TRAFFI	C CONTROL)					
20857	06/11/24	06/11/24	0 % 0 NET 0	0 135		SIGN SUPPLIES	1,203.76
ETC: 1 Record(s)						Total for ETC :	1,203.76
Report: 1 Record(s)						Total for this Report :	1,203.76

CRITERIA

Detail Report Sorted by Vendor # +Invoice #

Specific Option(s):
1.) Include Regular Invoices
2.) Include Debit Invoices
3.) Include Prepayment Invoices

# **AP Invoice Summary Report**

Invoice #	Inv Date	Post Date	Pay Term	PO # 1099 Urg Bank #	Reference	<b>Description</b>	Invoice Amt
Vendor #:	BARRY ISET (BARRY ISET	ΓT & ASSOCIATI	ES INC.)				
0189543	06/12/24	06/12/24	0 % 0 NET 0	0 192		PROFESSIONAL	75.00
BARRY ISET:	: 1 Record(s)					Total for BARRY ISET:	75.00
Vendor #:	CALVITTI (CALVITTI POO	LS & SPAS, INC	.)				
061124	06/11/24	06/11/24	0 % 0 NET 0	0 192		ESCROW RELEASE	1,145.54
CALVITTI: 1	Record(s)					Total for CALVITTI:	1,145.54
Vendor #:	DUNN (TIMOTHY DUNN)						
061124	06/11/24	06/11/24	0 % 0 NET 0	0 1		ESCROW RELEASE	14,193.10
DUNN: 1 Rec	cord(s)					Total for DUNN:	14,193.10
Vendor #:	ERGEMLIDZE (VLADIME)	R ALEXANDRE	ERGEMLIDZE)				
061724	06/17/24	06/17/24	0 % 0 NET 0	0 1		ESCROW RELEASE	1,359.20
ERGEMLIDZ	ZE: 1 Record(s)					Total for ERGEMLIDZE:	1,359.20
Vendor #:	FRIEDMAN (JEREMY FRIE	EDMAN)					
061124	06/11/24	06/11/24	0 % 0 NET 0	0 1		ESCROW RELEASE	3,000.00
FRIEDMAN:	1 Record(s)					Total for FRIEDMAN:	3,000.00
Vendor #:	HEART (HEART WOODWO	ORKS STORE, IN	IC.)				
061224	06/12/24	06/12/24	0 % 0 NET 0	0 1		ESCROW RELEASE	2,490.27
HEART: 1 Re	ecord(s)					Total for HEART:	2,490.27
Vendor #:	JANOSKI (CAROL JANOSI	KI)					
061724	06/17/24	06/17/24	0 % 0 NET 0	0 1		ESCROW RELEASE	3,411.28
JANOSKI: 1	Record(s)					Total for JANOSKI:	3,411.28
Vendor #:	RUTTER (JONATHAN RUT	TTER)					
060724	06/07/24	06/07/24	0 % 0 NET 0	0 1		ESCROW RELEASE	5,344.90
RUTTER: 1 R	Record(s)					Total for RUTTER:	5,344.90
Report: 8 Rec	T/ )					- Total for this Report :	31,019.29

CRITERIA



# Hilltown Township Financial Report May 31, 2024

Fund No.	<u>Account</u>	<b>Balance</b>
01	General Fund	\$ 3,236,995.72
01	Payroll Checking	\$ 512.04
02	General Reserve Fund	\$ 2,449,901.38
03	Fire Fund	\$ 121,995.19
05	Park And Recreation Fund	\$ 345,568.81
13	Street Light Fund	\$ 110,179.01
30	Capital Projects Fund	\$ 656,452.83
31	Recreation Capital Reserve Fund	\$ 770,186.52
32	Open Space Fund	\$ 1,924,113.29
33	Stormwater System Reserve Fund	\$ 2,889,942.33
34	Road Equipment Fund	\$ 2,156,937.86
35	State Highway Aid Fund	\$ 1,217,883.98
95	Operation Reserve Fund	\$ 1,964,629.91
97	American Rescue Plan Act Fund	\$ 864,862.25
09	On-Lot Sewer Maintenance Escrow Accounts	\$ 523,907.02
92	Developer's Escrow Account	\$ 1,326,360.01

		Annual Budget	Period-to-Date	Year-to-Date <u>Actual</u>	Domaining	0/
		Buuget	<u>Actual</u>	Actual	Remaining	<u>%</u>
Receipts						
REAL PROPERT	ГҮ ТАХ					
01-301-100	Real Estate Taxes - Current Year	1,753,001.00	262,565.06	1,594,185.39	158,815.61	90.94 %
01-301-200	Real Estate Taxes - Prior Year	15,000.00	1,896.99	6,956.15	8,043.85	46.37 %
Total REAL PROPER	TY TAX	1,768,001.00	264,462.05	1,601,141.54	166,859.46	90.56 %
ACT 511 TAXES	S					
01-310-020	Per Capita Taxes - Prior Year	0.00	0.00	0.00	0.00	100.00 %
01-310-100	Real Estate Transfer Taxes	280,000.00	75,150.32	134,732.79	145,267.21	48.12 %
01-310-210	Earned Income Taxes - Current Year	2,850,000.00	582,154.61	1,160,285.66	1,689,714.34	40.71 %
01-310-510	Local Services Taxes	145,000.00	56,273.35	67,733.54	77,266.46	46.71 %
01-310-610	Amusement Tax	2,000.00	0.00	537.25	1,462.75	26.86 %
Total ACT 511 TAXES	S	3,277,000.00	713,578.28	1,363,289.24	1,913,710.76	41.60 %
LICENSE AND I	PERMITS					
01-321-320	Auto Salvage Licenses	0.00	0.00	0.00	0.00	100.00 %
01-321-340	Soliciting Permits	100.00	185.00	345.00	-245.00	345.00 %
01-321-800	Cable Television Franchise Fees	312,000.00	74,906.98	151,209.82	160,790.18	48.46 %
Total LICENSE AND	PERMITS	312,100.00	75,091.98	151,554.82	160,545.18	48.56 %
FINES						
01-331-110	Vehicle Code Violations	47,000.00	8,132.88	22,110.65	24,889.35	47.04 %
01-331-120	Ordinance Violations	2,500.00	0.00	2,351.61	148.39	94.06 %
Total FINES		49,500.00	8,132.88	24,462.26	25,037.74	49.42 %
INTEREST EAR	NINGS					
01-341-010	Interest on Investments	15,000.00	9,493.88	23,594.23	-8,594.23	157.29 %
01-341-020	Interest - Payroll Account	100.00	38.73	140.75	-40.75	140.75 %
Total INTEREST EAR	RNINGS	15,100.00	9,532.61	23,734.98	-8,634.98	157.19 %
RENTS						
01-342-100	Building Rentals	0.00	0.00	0.00	0.00	100.00 %
01-342-300	Cell Tower Rentals	60,000.00	4,560.38	18,346.74	41,653.26	30.58 %
Total RENTS		60,000.00	4,560.38	18,346.74	41,653.26	30.58 %
STATE CAPITAI	L & OPERATING GRANTS					
01-354-055	Recycling Grant	35,000.00	0.00	0.00	35,000.00	0.00 %
01-354-080	Community Development Block Grant	0.00	0.00	0.00	0.00	100.00 %
Total STATE CAPITA	L & OPERATING GRANTS	35,000.00	0.00	0.00	35,000.00	0.00 %
STATE SHARED	REVENUE & ENTITLEMENTS					
01-355-010	Public Utility Realty Tax	6,000.00	0.00	0.00	6,000.00	0.00 %
01-355-040	Alcoholic Beverage Licenses	1,500.00	0.00	1,500.00	0.00	100.00 %
01-355-050	Pension System State Aid	285,000.00	0.00	0.00	285,000.00	0.00 %
01-355-070	Foreign Fire Insurance Tax	142,000.00	0.00	0.00	142,000.00	0.00 %
Total STATE SHAREI	D REVENUE & ENTITLEMENTS	434,500.00	0.00	1,500.00	433,000.00	0.35 %
GENERAL GOV	ERNMENT					
01-361-100	Escrow Administration Fee	15,000.00	0.00	0.00	15,000.00	0.00 %
01-361-310	Subdivision/Land Development Fees	5,000.00	1,150.00	4,550.00	450.00	91.00 %
01-361-315	Stormwater Review Fees	3,500.00	700.00	1,600.00	1,900.00	45.71 %
01-361-320	Engineering Site Reviews	7,500.00	1,000.00	3,000.00	4,500.00	40.00 %
01-361-340	Hearing Fees	10,000.00	1,000.00	5,850.00	4,150.00	58.50 %

		Annual	Period-to-Date	Year-to-Date		
		Budget	<u>Actual</u>	Actual	Remaining	<u>%</u>
01-361-500	Sale of Maps and Publications	0.00	0.00	47.50	-47.50	100.00 %
Total GENERAL GOVE		41,000.00	3,850.00	15,047.50	25,952.50	36.70 %
PUBLIC SAFETY						
01-362-105	Reimbursable Police Services	50,000.00	4,100.24	25,253.60	24,746.40	50.51 %
01-362-106	Silverdale Police Contract	-139,235.00	0.00	46,411.68	-185,646.68	33.33 %
01-362-110	Sale of Accident Reports	6,000.00	570.00	2,692.50	3,307.50	44.88 %
01-362-120	Security Alarm Installation Fees	100.00	0.00	10.00	90.00	10.00 %
01-362-140	False Alarm Fees	-1,000.00	100.00	1,100.00	-2,100.00	110.00 %
01-362-150	Sale of Police Photographs	100.00	810.00	810.00	-710.00	810.00 %
01-362-160	UCC Fees	500.00	3.00	148.50	351.50	29.70 %
01-362-400	Zoning Permits	12,500.00	3,250.00	14,350.00	-1,850.00	114.80 %
01-362-410	Building Permits	200,000.00	27,706.00	121,412.50	78,587.50	60.71 %
01-362-420	Electrical Permits	20,000.00	4,365.00	17,774.00	2,226.00	88.87 %
01-362-430	Plumbing Permits	12,500.00	1,905.00	10,357.00	2,143.00	82.86 %
01-362-446	Sign Permits	5,000.00	3,260.00	7,769.72	-2,769.72	155.39 %
01-362-447	Well Permits	800.00	400.00	500.00	300.00	62.50 %
01-362-449	Swimming Pool Permits	12,500.00	2,000.00	5,350.00	7,150.00	42.80 %
01-362-450	Use and Occupancy Permits	15,000.00	2,050.00	7,400.00	7,600.00	49.33 %
01-362-451	Mechanical Permits	9,500.00	7,300.00	15,650.00	-6,150.00	164.74 %
01-362-452	Demolition Permits	1,000.00	75.00	75.00	925.00	7.50 %
Total PUBLIC SAFETY		205,265.00	57,894.24	277,064.50	-71,799.50	134.98 %
HIGHWAYS & ST	DEETS					
01-363-100	Public Works - Contracted Services	1,000.00	0.00	900.00	100.00	90.00 %
01-363-230	Host Fees	72,000.00	0.00	36,000.00	36,000.00	50.00 %
01-363-520	Snow Removal - Dublin Borough	500.00	0.00	500.00	0.00	100.00 %
01-363-521	Snow Removal - Silverdale Borough	0.00	0.00	0.00	0.00	100.00 %
01-363-530	· ·	500.00	0.00		403.83	19.23 %
	Traffic Signals - New Britain Twp.			96.17		
01-363-540	Traffic Signals-Hilltown Crossing	5,000.00	0.00	8,315.93	-3,315.93	166.32 %
Total HIGHWAYS & ST	REETS	79,000.00	0.00	45,812.10	33,187.90	57.99 %
MISCELLANEOU	JS REVENUE					
01-380-100	Miscellaneous	0.00	1,679.00	5,507.09	-5,507.09	100.00 %
01-380-200	Reimbursements	10,000.00	3,497.99	3,497.99	6,502.01	34.98 %
01-380-400	Royalties (H & K)	100,000.00	0.00	63,074.46	36,925.54	63.07 %
Total MISCELLANEOU	JS REVENUE	110,000.00	5,176.99	72,079.54	37,920.46	65.53 %
CONTRIBUTION	S & DONATIONS					
01-387-040	Contributions	0.00	0.00	0.00	0.00	100.00 %
01-387-100	Employee Medical Plan	67,000.00	4,899.12	27,824.26	39,175.74	41.53 %
01-387-100	Employee Medical Flair Employee Dental Plan	0.00	0.00	0.00	0.00	100.00 %
Total CONTRIBUTION	• •	67,000.00	4,899.12	27,824.26	39,175.74	41.53 %
REIMBURSEMEN						
01-389-100	Prior Year Expenses	0.00	0.00	0.00	0.00	100.00 %
Total REIMBURSEMEN	NTS	0.00	0.00	0.00	0.00	100.00 %
SALE OF FIXED	ASSETS					
01-391-100	Sale of Surplus Property	5,000.00	-505.60	14,994.40	-9,994.40	299.89 %
Total SALE OF FIXED	ASSETS	5,000.00	-505.60	14,994.40	-9,994.40	299.89 %
INTERFUND TRA	ANSEEDS					
01-392-100	From General Fund Reserve	0.00	0.00	0.00	0.00	100.00 %
01-392-300	From Park & Recreation Fund	0.00	0.00	0.00	0.00	100.00 %
01-372-300	1 10111 1 ark & Recreation Fund	0.00	0.00	0.00	0.00	100.00 /0

May 24 Actual vs Budget ID [BUD2024] (Year2024)

	·	<i>5</i> .	,			
		Annual	Period-to-Date	Year-to-Date		
		<u>Budget</u>	<u>Actual</u>	<u>Actual</u>	Remaining	<u>%</u>
01-392-400	From Escrow Fund	0.00	0.00	433.99	-433.99	100.00 %
01-392-500	From Operating Reserve Fund	0.00	0.00	0.00	0.00	100.00 %
01-392-600	From Stormwater System Reserve	0.00	0.00	433.99	-433.99	100.00 %
01-396-100	From General Fund Reserve	0.00	0.00	0.00	0.00	100.00 %
01-396-200	From Capital Reserve Fund	0.00	0.00	0.00	0.00	100.00 %
01-396-300	From Park and Recreation Fund	0.00	0.00	0.00	0.00	100.00 %
Total INTERFUND T	RANSFERS	0.00	0.00	867.98	-867.98	100.00 %
Fund Balance Ap	proprieted					
01-399-000	Fund Balance Appropriated	0.00	0.00	0.00	0.00	100.00 %
Total Fund Balance A	ppropriated	0.00	0.00	0.00	0.00	100.00 %
<b>Total Receipts</b>		6,458,466.00	1,146,672.93	3,637,719.86	2,820,746.14	56.32 %
Operating Expe	nses					
LEGISLATIVE I	DODV					
01-400-113	Salaries and Wages	12,375.00	1,031.25	5,156.25	7,218.75	41.67 %
01-400-152	Dental Insurance	1,978.00	156.32	884.45	1.093.55	44.71 %
01-400-156	Medical Insurance	54,359.00	4,181.44	24,186.52	30,172.48	44.49 %
01-400-158	Life Insurance	552.00	46.00	276.00	276.00	50.00 %
01-400-161	Social Security Taxes	947.00	78.87	394.35	552.65	41.64 %
01-400-342	Printing	100.00	0.00	79.00	21.00	79.00 %
01-400-355	Public Official Liability Insurance	26,982.00	0.00	21,679.00	5,303.00	80.35 %
01-400-420	Dues, Subscriptions, & Memberships	3,436.00	0.00	3,038.00	398.00	88.42 %
01-400-460	Meetings and Training	1,600.00	-199.00	493.00	1,107.00	30.81 %
Total LEGISLATIVE	BODY	102,329.00	5,294.88	56,186.57	46,142.43	54.91 %
ADMINISTRAT	ION					
01-401-121	Salaries and Wages	135,514.00	31,402.30	78,310.32	57,203.68	57.79 %
01-401-123	Salary - Assistant Manager	0.00	0.00	0.00	0.00	100.00 %
01-401-130	SALARY-BUILDING INSPECTOR	0.00	0.00	0.00	0.00	100.00 %
01-401-132	SALARY - ZONING OFFICER	0.00	0.00	0.00	0.00	100.00 %
01-401-140	SALARY - TREASURER	0.00	0.00	0.00	0.00	100.00 %
01-401-141	SALARY - SECRETARY	0.00	0.00	0.00	0.00	100.00 %
01-401-142	SALARY - ADMIN. ASSISTANT	0.00	0.00	0.00	0.00	100.00 %
01-401-143	SALARY-ASST. BOOKKEEPER	0.00	0.00	0.00	0.00	100.00 %
01-401-144	TEMPORARY SECRETARY	0.00	0.00	0.00	0.00	100.00 %
01-401-149	OVERTIME	0.00	0.00	0.00	0.00	100.00 %
01-401-152	Dental Insurance	1,246.00	102.85	514.25	731.75	41.27 %
01-401-153	Disability Insurance	1,276.00	0.00	531.65	744.35	41.67 %
01-401-156	Medical Insurance	13,773.00	1,147.76	5,738.80	8,034.20	41.67 %
01-401-158	Life Insurance	138.00	0.00	57.50	80.50	41.67 %
01-401-160	Pension	14,408.00	0.00	0.00	14,408.00	0.00 %
01-401-161	Social Security Taxes	12,238.00	2,490.07	6,429.74	5,808.26	52.54 %
01-401-162	Unemployment Compensation	385.00	0.00	385.00	0.00	100.00 %
01-401-164	Sick Time Buyback	5,238.00	0.00	0.00	5,238.00	0.00 %
01-401-182	Longevity	5,450.00	0.00	0.00	5,450.00	0.00 %
01-401-210	Office Supplies	12,500.00	883.80	4,600.85	7,899.15	36.81 %
01-401-325	Postage	0.00	0.00	0.00	0.00	100.00 %
01-401-342	Printing	250.00	0.00	0.00	250.00	0.00 %
01-401-354	Workers Compensation Insurance	143.00	0.00	143.00	0.00	100.00 %
01-401-420	Dues, Subscriptions & Memberships	250.00	0.00	39.00	211.00	15.60 %
01-401-460	Meetings and Training	800.00	-199.00	50.00	750.00	6.25 %
Total ADMINISTRAT	TION	203,609.00	35,827.78	96,800.11	106,808.89	47.54 %

May 24 Actual vs Budget ID [BUD2024] (Year2024)

		Annual	Period-to-Date	Year-to-Date		
		Budget	<u>Actual</u>	Actual	Remaining	<u>%</u>
01-402-140	Salaries and Wages	82,800.00	6,369.60	35,032.82	47,767.18	42.31 %
01-402-150	Salaries and Wages	0.00	13,462.40	26,251.68	-26,251.68	100.00 %
01-402-152	Dental Insurance	617.00	51.45	257.25	359.75	41.69 %
01-402-153	Disability Insurance	1,084.00	90.36	542.16	541.84	50.01 %
01-402-156	Medical Insurance	15,604.00	1,300.37	6,501.85	9,102.15	41.67 %
01-402-158	Life Insurance	276.00	23.00	138.00	138.00	50.00 %
01-402-160	Pension	9,027.00	0.00	0.00	9,027.00	0.00 %
01-402-161	Social Security Taxes	10,708.00	1,517.14	4,818.32	5,889.68	45.00 %
01-402-162	Unemployment Compensation	385.00	0.00	385.00	0.00	100.00 %
01-402-164	Sick Time Buyback	3,185.00	0.00	0.00	3,185.00	0.00 %
01-402-182	Longevity	1,700.00	0.00	1,700.00	0.00	100.00 %
01-402-210	Office Supplies	250.00	0.00	0.00	250.00	0.00 %
01-402-310	Professional Services	15,000.00	0.00	26,500.00	-11,500.00	176.67 %
01-402-342	Printing	1,000.00	0.00	2,074.25	-1,074.25	207.43 %
01-402-354	Workers' Compensation Insurance	91.00	0.00	91.00	0.00	100.00 %
01-402-420	Dues, Subscriptions & Memberships	150.00	0.00	39.00	111.00	26.00 %
01-402-460	Meetings and Training	400.00	0.00	0.00	400.00	0.00 %
Total FINANCIAL ADM	INISTRATION	142,277.00	22,814.32	104,331.33	37,945.67	73.33 %
TAN GOLL ECTION	A.					
TAX COLLECTIO	N Real Estate Taxes	29,022,00	16 704 00	22 500 10	5.5((.10	110.97.07
01-403-114		28,022.00	16,794.09	33,588.18	-5,566.18	119.86 %
01-403-116	Earned Income Tax	47,000.00	0.00	15,982.63	31,017.37	34.01 %
01-403-119	Local Services Taxes	4,500.00	0.00	1,251.31	3,248.69	27.81 %
01-403-161	Social Security Taxes	2,570.00	1,284.74	2,569.48	0.52	99.98 %
01-403-210	Operating Supplies	150.00	0.00	0.00	150.00	0.00 %
01-403-230	Heating Fuel	0.00	0.00	0.00	0.00	100.00 %
01-403-325	Postage	2,000.00	0.00	1,452.93	547.07	72.65 %
01-403-342	Printing	450.00	0.00	583.03	-133.03	129.56 %
01-403-353	Bonding	0.00	0.00	0.00	0.00	100.00 %
01-403-361	ELECTRICITY	0.00	0.00	0.00	0.00	100.00 %
01-403-420	Dues, Subscriptions and Memberships	50.00	0.00	50.00	0.00	100.00 %
01-403-460	Meetings and Training	0.00	0.00	0.00	0.00	100.00 %
Total TAX COLLECTION	N	84,742.00	18,078.83	55,477.56	29,264.44	65.47 %
LEGAL SERVICES						
01-404-314	Township Solicitor	50,000.00	7,392.87	29,954.48	20,045.52	59.91 %
01-404-315	Special Legal Services	0.00	0.00	0.00	0.00	100.00 %
Total LEGAL SERVICES		50,000.00	7,392.87	29,954.48	20,045.52	59.91 %
GENERAL GOVE						
01-406-320	Communications	7,000.00	850.79	2,752.01	4,247.99	39.31 %
01-406-325	Postage	1,500.00	517.50	1,221.00	279.00	81.40 %
01-406-341	Advertising	9,000.00	343.96	1,974.61	7,025.39	21.94 %
01-406-384	Equipment Leasing	6,200.00	563.69	2,735.73	3,464.27	44.12 %
01-406-450	Codification	7,500.00	0.00	0.00	7,500.00	0.00 %
Total GENERAL GOVER	RNMENT	31,200.00	2,275.94	8,683.35	22,516.65	27.83 %
TECHNOLOGY						
01-407-250	Minor Equipment	0.00	0.00	0.00	0.00	100.00 %
01-407-318	Software License Fees	3,250.00	262.36	577.36	2,672.64	17.76 %
01-407-450	Contracted Services	11,000.00	1,375.00	6,039.00	4,961.00	54.90 %
01-407-451	Payroll processing expense	11,500.00	1,385.05	5,745.05	5,754.95	49.96 %
01-407-460	Meetings and Training	0.00	0.00	0.00	0.00	100.00 %
		25,750.00	3,022.41	12,361.41	13,388.59	48.01 %
Total TECHNOLOGY		==,	- /*==	,	- 7	

ENGINEERING SERVICES

		Annual	Period-to-Date	Year-to-Date		
		Budget	<u>Actual</u>	Actual	Remaining	<u>%</u>
01-408-313	Township Engineer	35,000.00	2,116.05	19,941.70	15,058.30	56.98 %
Total ENGINEERING S	SERVICES	35,000.00	2,116.05	19,941.70	15,058.30	56.98 %
BUILDINGS AND	O GROUNDS					
01-409-230	Heating Fuel	9,500.00	0.00	3,952.02	5,547.98	41.60 %
01-409-360	Utilities	4,900.00	391.42	1,942.85	2,957.15	39.65 %
01-409-367	Trash Collection	11,000.00	549.65	5,256.70	5,743.30	47.79 %
01-409-373	Maintenance and Repair	50,000.00	698.43	10,639.90	39,360.10	21.28 %
01-409-377	Real Estate/School Taxes	2,700.00	0.00	567.61	2,132.39	21.02 %
01-409-450	Contracted Services	6,000.00	737.50	3,305.00	2,695.00	55.08 %
Total BUILDINGS AND	) GROUNDS	84,100.00	2,377.00	25,664.08	58,435.92	30.52 %
POLICE SERVICE	ES					
01-410-120	Salary - Chief	150,617.00	11,585.60	63,720.80	86,896.20	42.31 %
01-410-121	Salary - Lieutenant	144,650.00	11,126.40	61,195.20	83,454.80	42.31 %
01-410-126	Salaries - Sergeants	760,104.00	58,473.60	321,604.80	438,499.20	42.31 %
01-410-131	Salaries - Officers	1,202,834.00	89,641.60	488,664.00	714,170.00	40.63 %
01-410-140	Salaries - Clerical	118,073.00	9,081.60	49,948.80	68,124.20	42.30 %
01-410-142	Clerical - GRANT	0.00	-6,319.00	2,786.00	-2,786.00	100.00 %
01-410-152	Dental Insurance	30,558.00	2,807.80	14,039.00	16,519.00	45.94 %
01-410-153	Disability Insurance	24,952.00	2,072.53	12,435.18	12,516.82	49.84 %
01-410-156	Medical Insurance	756,952.00	63,071.90	315,359.50	441,592.50	41.66 %
01-410-157	VEBA Expense	38,927.00	0.00	36,467.09	2,459.91	93.68 %
01-410-158	Life Insurance	5,796.00	483.00	2,898.00	2,898.00	50.00 %
01-410-160	Pension	316,768.00	0.00	0.00	316,768.00	0.00 %
01-410-161	Social Security Taxes	215,448.00	15,513.90	86,634.69	128,813.31	40.21 %
01-410-162	Unemployment Compensation	8,085.00	0.00	9,248.66	-1,163.66	114.39 %
01-410-164	Sick Time Buyback	70,000.00	0.00	0.00	70,000.00	0.00 %
01-410-165	Holiday Pay	161,722.00	0.00	0.00	161,722.00	0.00 %
01-410-170	Academic Allowance	24,960.00	0.00	0.00	24,960.00	0.00 %
01-410-182	Longevity	55,850.00	4,250.00	22,950.00	32,900.00	41.09 %
01-410-183	Overtime	70,000.00	4,293.07	36,580.00	33,420.00	52.26 %
01-410-184	Reimbursable Overtime	50,000.00	4,786.95	39,040.29	10,959.71	78.08 %
01-410-187	Court On Call Pay	7,500.00	0.00	500.00	7,000.00	6.67 %
01-410-191	Uniform Cleaning Allowance	9,576.00	9,408.00	9,408.00	168.00	98.25 %
01-410-210	Office Supplies	4,500.00	798.38	4,015.57	484.43	89.23 %
01-410-215	Tactical Supplies	3,500.00	0.00	3,200.00	300.00	91.43 %
01-410-219	Operating Supplies	30,000.00	4,589.71	14,307.88	15,692.12	47.69 %
01-410-230	Heating Fuel	12,000.00	0.00	1,367.03	10,632.97	11.39 %
01-410-231	Motor Fuel	40,000.00	0.00	17,868.72	22,131.28	44.67 %
01-410-231	Uniforms	8,000.00	0.00	551.00	7,449.00	6.89 %
01-410-242	Crime Prevention Expenses	300.00	0.00	0.00	300.00	0.00 %
01-410-260	Minor Equipment	300.00	0.00	0.00	300.00	0.00 %
01-410-200	GRANT-Equip/Supplies/Consultants	0.00	0.00	0.00	0.00	100.00 %
01-410-301	Other Charges	0.00	0.00	0.00	0.00	100.00 %
01-410-301	Software License Fees	7,500.00	-4,120.00	3,477.57	4,022.43	46.37 %
01-410-318	Communications	10,000.00	1,136.91	3,621.00	6,379.00	36.21 %
		500.00		0.00	500.00	0.00 %
01-410-325	Postage		0.00			
01-410-342	Printing Workers Componentian Insurance	750.00	0.00	0.00	750.00	0.00 %
01-410-354	Workers Compensation Insurance	64,911.00	0.00	16,021.00	48,890.00	24.68 %
01-410-355	Police Liability Insurance	16,325.00	0.00	16,313.00	12.00	99.93 %
01-410-361	ELECTRICITY  Which Operating Frances	7,500.00	507.08	2,518.56	4,981.44	33.58 %
01-410-372	Vehicle Operating Expenses	35,000.00	3,685.38	13,233.02	21,766.98	37.81 %
01-410-374	Vehicle Repairs	3,000.00	0.00	2,980.68	19.32	99.36 %
01-410-384	Equipment Rental	1,400.00	133.36	551.49	848.51	39.39 %
01-410-420	Dues, Subscriptions & Memberships	5,500.00	0.00	9,477.99	-3,977.99	172.33 %
01-410-450	Kennel Services	500.00	0.00	0.00	500.00	0.00 %

		Annual	Period-to-Date	Year-to-Date		
		Budget	Actual	Actual	Remaining	<u>%</u>
01-410-451	Cleaning Services	6,000.00	737.50	3,245.00	2,755.00	54.08 %
01-410-452	Contracted Computer Services	14,000.00	849.00	5,456.25	8,543.75	38.97 %
01-410-460	Meetings and Training	7,500.00	-1,500.00	4,782.10	2,717.90	63.76 %
Total POLICE SERVICE	CES	4,502,358.00	287,094.27	1,696,467.87	2,805,890.13	37.68 %
FIRE PROTECTI	ION					
01-411-354	Workers Compensation Insurance	15,000.00	0.00	14,446.00	554.00	96.31 %
01-411-540	Foreign Fire Insurance Payments	142,000.00	0.00	0.00	142,000.00	0.00 %
Total FIRE PROTECT	ION	157,000.00	0.00	14,446.00	142,554.00	9.20 %
AMBULANCE S	SERVICES					
01-412-450	Contracted Services - Ambulance	42,000.00	0.00	0.00	42,000.00	0.00 %
Total AMBULANCE S	SERVICES	42,000.00	0.00	0.00	42,000.00	0.00 %
PLANNING ANI	2 ZONING					
01-414-110	Salaries and Wages	127,899.00	23,134.03	67,406.84	60,492.16	52.70 %
01-414-152	Dental Insurance	0.00	0.00	0.00	0.00	100.00 %
01-414-153	Disability Insurance	1,675.00	70.59	768.54	906.46	45.88 %
01-414-156	Medical Insurance	27,546.00	2,295.52	11,477.60	16,068.40	41.67 %
01-414-158	Life Insurance	552.00	23.00	253.00	299.00	45.83 %
01-414-160	Pension	15,283.00	0.00	0.00	15,283.00	0.00 %
01-414-161	Social Security Taxes	12,679.00	1,945.36	6,164.74	6,514.26	48.62 %
01-414-162	Unemployment Compensation	770.00	0.00	770.00	0.00	100.00 %
01-414-164	Sick Leave Buy-Back	4,919.00	0.00	0.00	4,919.00	0.00 %
01-414-182	Longevity	5,350.00	0.00	1,700.00	3,650.00	31.78 %
01-414-210	Office Supplies	500.00	0.00	15.00	485.00	3.00 %
01-414-231	Gasoline	0.00	0.00	0.00	0.00	100.00 %
01-414-310	Planning Services	0.00	0.00	0.00	0.00	100.00 %
01-414-311	Building Inspection Services	125,000.00	13,002.50	46,975.00	78,025.00	37.58 %
01-414-312	Comprehensive Plan	0.00	0.00	0.00	0.00	100.00 %
01-414-313	Plan Review Services	2,500.00	275.20	275.20	2,224.80	11.01 %
01-414-342	Printing	300.00	0.00	193.83	106.17	64.61 %
01-414-354 01-414-372	Workers Compensation Insurance VEHICLE OPERATING	141.00 0.00	0.00 0.00	141.00 0.00	0.00 0.00	100.00 % 100.00 %
01-414-420		50.00	0.00	39.00	11.00	78.00 %
01-414-460	Dues, Subscriptions & Memberships Meetings and Training	250.00	0.00	0.00	250.00	0.00 %
Total PLANNING ANI	D ZONING	325,414.00	40,746.20	136,179.75	189,234.25	41.85 %
ZONING HEARI	INC DOADD					
01-419-110	Salaries and Wages	2,500.00	0.00	0.00	2,500.00	0.00 %
01-419-310	Professional Services	15,000.00	227.00	6,082.04	8,917.96	40.55 %
Total ZONING HEAR	ING BOARD	17,500.00	227.00	6,082.04	11,417.96	34.75 %
DUDI IC WODIO	C CENEDAL CEDVICES					
01-430-110	S-GENERAL SERVICES Salaries and Wages	913,078.00	83,472.93	407,347.95	505,730.05	44.61 %
01-430-110	Dental Insurance	10,566.00	983.36	4,916.80	5,649.20	46.53 %
01-430-153	Disability Insurance	11,855.00	898.01	5,837.36	6,017.64	49.24 %
01-430-156	Medical Insurance	304,869.00	25,405.76	127,028.80	177,840.20	41.67 %
01-430-158	Life Insurance	2,896.00	230.00	1,437.50	1,458.50	49.64 %
01-430-160	Pension	99,485.00	0.00	0.00	99,485.00	0.00 %
01-430-161	Social Security Taxes	71,449.00	6,584.37	33,988.51	37,460.49	47.57 %
01-430-162	Unemployment Compensation	4,235.00	0.00	4,246.55	-11.55	100.27 %
01-430-164	Sick Time Buyback	24,497.00	0.00	0.00	24,497.00	0.00 %
01-430-182	Longevity	29,400.00	1,550.00	12,850.00	16,550.00	43.71 %
01-430-183	Overtime	5,000.00	0.00	1,392.70	3,607.30	27.85 %
01-430-213	Minor Equipment	5,000.00	0.00	742.49	4,257.51	14.85 %

		Annual	Period-to-Date	Year-to-Date		
		Budget	Actual	<u>Actual</u>	Remaining	<u>%</u>
01-430-230	Heating Fuel	16,000.00	0.00	4,157.67	11,842.33	25.99 %
01-430-231	Motor Fuel	4,500.00	0.00	1,354.23	3,145.77	30.09 %
01-430-232	Diesel Fuel	30,000.00	1,071.57	13,278.84	16,721.16	44.26 %
01-430-238	Uniforms	5,000.00	334.75	4,986.09	13.91	99.72 %
01-430-239	PA One Call Fees	250.00	0.00	129.29	120.71	51.72 %
01-430-240	CDL Testing	500.00	80.00	80.00	420.00	16.00 %
01-430-246	Operating Supplies	35,000.00	552.06	11,838.53	23,161.47	33.82 %
01-430-321	Communications	600.00	50.68	252.26	347.74	42.04 %
01-430-342	Printing	250.00	0.00	0.00	250.00	0.00 %
01-430-354	Workers Compensation Insurance	32,387.00	0.00	32,387.00	0.00	100.00 %
01-430-361	Utilities	6,000.00	347.81	2,292.18	3,707.82	38.20 %
01-430-372	Vehicle Operating Expenses	30,000.00	1,736.90	20,896.04	9,103.96	69.65 %
01-430-374	Vehicle Repairs	12,500.00	0.00	0.00	12,500.00	0.00 %
01-430-420	Dues, Subscriptions and Memberships	150.00	0.00	39.00	111.00	26.00 %
01-430-450	Contracted Services	0.00	0.00	0.00	0.00	100.00 %
01-430-460	Meetings and Training	750.00	0.00	0.00	750.00	0.00 %
01-430-700	Capital Purchases	0.00	0.00	0.00	0.00	100.00 %
Total PUBLIC WORKS-	GENERAL SERVICES	1,656,217.00	123,298.20	691,479.79	964,737.21	41.75 %
SNOW AND ICE I	PEMOVAI					
01-432-183	Overtime	30,000.00	0.00	21,656.99	8,343.01	72.19 %
01-432-375	Repairs and Maintenance	1,000.00	0.00	0.00	1,000.00	0.00 %
01-432-450	Contracted Services	0.00	0.00	0.00	0.00	100.00 %
Total SNOW AND ICE F		31,000.00	0.00	21,656.99	9,343.01	69.86 %
Iotal SNOW AND ICE I	XEMOVAL	,,,,,,,,,		,	1,72	
TRAFFIC SIGNAL	LS AND SIGNS					
01-433-361	Utilities	9,000.00	529.94	3,393.99	5,606.01	37.71 %
01-433-374	Repairs and Maintenance	35,000.00	707.60	10,341.23	24,658.77	29.55 %
Total TRAFFIC SIGNAL	LS AND SIGNS	44,000.00	1,237.54	13,735.22	30,264.78	31.22 %
STREET LIGHTIN	IC.					
01-434-361	Utilities	1,500.00	0.00	545.88	954.12	36.39 %
		1,500.00	0.00	545.88	954.12	36.39 %
Total STREET LIGHTIN	NU .	-,		2 3233		
MAINT. & REPAI	R TO HIGHWAYS					
01-438-245	Road Material	250,000.00	10,434.60	52,305.76	197,694.24	20.92 %
01-438-246	Operating Supplies	0.00	0.00	0.00	0.00	100.00 %
01-438-384	Equipment Rental	5,000.00	0.00	0.00	5,000.00	0.00 %
Total MAINT. & REPAI	R TO HIGHWAYS	255,000.00	10,434.60	52,305.76	202,694.24	20.51 %
CONSTRUCTION	( & DEDI III DING					
01-439-384	Equipment Rental	0.00	0.00	0.00	0.00	100.00 %
01-439-450	Contracted Services	0.00	0.00	0.00	0.00	100.00 %
Total CONSTRUCTION		0.00	0.00	0.00	0.00	100.00 %
Iotal CONSTRUCTION	& REBUILDING					
CONSERVATION	& NATURAL RESOURCES					
01-461-310	Professional Services	6,500.00	0.00	7,840.00	-1,340.00	120.62 %
01-461-530	Hazardous Waste Collection	2,500.00	0.00	0.00	2,500.00	0.00 %
01-461-550	Joint Recycling Program	0.00	0.00	0.00	0.00	100.00 %
Total CONSERVATION	& NATURAL RESOURCES	9,000.00	0.00	7,840.00	1,160.00	87.11 %
Mageria	IG EVDENGEG					
MISCELLANEOU 01-480-010	S EXPENSES  Miscellaneous Expenses	0.00	0.00	208.00	-208.00	100.00 %
	·	0.00	0.00	208.00	-208.00	100.00 %
Total MISCELLANEOU	IS EXPENSES	0.00	0.00	200.00	-200.00	100.00 /0

# 6/4/2024 8:49:29AM Page 8 of 8 GENERAL FUND

# **Budgeted Revenue and Expense Statement**

		Annual	Period-to-Date	Year-to-Date		
		<u>Budget</u>	<u>Actual</u>	Actual	Remaining	<u>%</u>
INSURANCE AT	ND BONDS					
01-486-100	Property and Liability Insuance	92,589.00	0.00	29,960.50	62,628.50	32.36 %
01-486-200	Professional Bonds	6,000.00	0.00	1,494.00	4,506.00	24.90 %
Total INSURANCE A	ND BONDS	98,589.00	0.00	31,454.50	67,134.50	31.90 %
OTHER UNCLA	SSIFIED EXPENSES					
01-493-010	Contingency	0.00	0.00	0.00	0.00	100.00 %
Total OTHER UNCLA	ASSIFIED EXPENSES	0.00	0.00	0.00	0.00	100.00 %
INTERFUND TE	RANSFERS					
01-492-100	To Capital Reserve Fund	0.00	0.00	0.00	0.00	100.00 %
01-492-200	To Operating Reserve Fund	0.00	0.00	0.00	0.00	100.00 %
01-492-300	Transfer to General Reserve Fund	0.00	0.00	0.00	0.00	100.00 %
01-499-100	To Capital Projects Fund	0.00	0.00	0.00	0.00	100.00 %
01-499-200	To Operating Reserve Fund	0.00	0.00	0.00	0.00	100.00 %
01-499-300	To Stormwater Reserve	0.00	0.00	0.00	0.00	100.00 %
01-499-400	Transfer to General Reserve Fund	0.00	0.00	0.00	0.00	100.00 %
01-499-500	Transfer to Road Equipment Fund	0.00	0.00	0.00	0.00	100.00 %
01-499-600	Transfer to Recreation Capital Fund	0.00	0.00	0.00	0.00	100.00 %
Total INTERFUND T	RANSFERS	0.00	0.00	0.00	0.00	100.00 %
Total Operating Expe	nses	7,898,585.00	562,237.89	3,081,802.39	4,816,782.61	39.02 %
* Net Surplus < Deficit	>*		1,708,910.82	6,719,522.25	7,637,528.75	46.80 %

# 6/4/2024 8:51:52AM Page 1 of 1 FIRE FUND

### **Budgeted Revenue and Expense Statement**

		Annual	Period-to-Date	Year-to-Date		
		Budget	<u>Actual</u>	Actual	Remaining	<u>%</u>
Receipts						
REAL PROPERT	Y TAXES					
03-301-100	Real Estate Taxes - Current Year	180,360.00	26,976.27	163,788.92	16,571.08	90.81 %
03-301-200	Real Estate Taxes - Prior Year	2,500.00	194.90	496.37	2,003.63	19.85 %
Total REAL PROPERT	Y TAXES	182,860.00	27,171.17	164,285.29	18,574.71	89.84 %
INTEREST EAR	NINGS					
03-341-030	Interest on Investments	600.00	399.85	690.56	-90.56	115.09 %
Total INTEREST EAR	NINGS	600.00	399.85	690.56	-90.56	115.09 %
FUND BALANC	E APPROPRIATED					
03-399-000	Fund Balance Appropriated	0.00	0.00	0.00	0.00	100.00 %
Total FUND BALANC	E APPROPRIATED	0.00	0.00	0.00	0.00	100.00 %
Total Receipts		183,460.00	27,571.02	164,975.85	18,484.15	89.92 %
Operating Expen	ases					
TAX COLLECTION	ON					
03-403-114	Real Estate Taxes	2,900.00	0.00	0.00	2,900.00	0.00 %
Total TAX COLLECTI	ON	2,900.00	0.00	0.00	2,900.00	0.00 %
FIRE PROTECTI	ON					
03-411-100	Fire Company Contributions	139,960.00	0.00	-4,525.10	144,485.10	3.23 %
03-411-200	Insurance	37,000.00	0.00	48,201.00	-11,201.00	130.27 %
03-411-301	Fire Hydrant Rental	4,000.00	0.00	0.00	4,000.00	0.00 %
Total FIRE PROTECTI	ION	180,960.00	0.00	43,675.90	137,284.10	24.14 %
Total Operating Expen	ses	183,860.00	0.00	43,675.90	140,184.10	23.75 %
* Net Surplus <deficit></deficit>	*		27,571.02	208,651.75	158,668.25	56.80 %

# PARK & RECREATION FUND Budgeted Revenue and Expense Statement

		Annual	Period-to-Date	Year-to-Date		
		<u>Budget</u>	Actual	Actual	Remaining	<u>%</u>
Receipts						
REAL PROPERT	V TA VES					
05-301-100	Real Estate Taxes - Current Year	48,096.00	7,193.50	43,675.93	4,420.07	90.81 %
05-301-200	Real Estate Taxes - Prior Year	1,000.00	51.98	132.38	867.62	13.24 %
Total REAL PROPERT	TY TAXES	49,096.00	7,245.48	43,808.31	5,287.69	89.23 %
INTEREST AND	RENTS					
05-341-010	Interest on Investments	2,000.00	548.05	2,845.98	-845.98	142.30 %
05-341-100	PLGIT Dividend	0.00	698.55	698.55	-698.55	100.00 %
Total INTEREST AND	RENTS	2,000.00	1,246.60	3,544.53	-1,544.53	177.23 %
FEES AND CHA	RGES					
05-367-300	Facility Use Fees	5,000.00	1,175.00	1,925.00	3,075.00	38.50 %
05-367-400	Program Fees	0.00	0.00	0.00	0.00	100.00 %
05-367-500	Auditorium Fees	0.00	0.00	0.00	0.00	100.00 %
05-367-600	Ticket Sales	0.00	0.00	0.00	0.00	100.00 %
05-367-800	Baseball Advertising Fees	2,200.00	960.00	1,320.00	880.00	60.00 %
Total FEES AND CHA	RGES	7,200.00	2,135.00	3,245.00	3,955.00	45.07 %
CONTRIBUTION	N & DONATIONS					
05-387-100	PARDonations from Private Sources	0.00	0.00	0.00	0.00	100.00 %
Total CONTRIBUTION		0.00	0.00	0.00	0.00	100.00 %
	E APPROPRIATED					
05-399-000	Fund Balance Appropriated	0.00	0.00	0.00	0.00	100.00 %
Total FUND BALANC	E APPROPRIATED	0.00	0.00	0.00	0.00	100.00 %
Total Receipts		58,296.00	10,627.08	50,597.84	7,698.16	86.79 %
Operating Exper	nses					
TAX COLLECTION	ON					
05-403-114	Real Estate Taxes	770.00	0.00	0.00	770.00	0.00 %
Total TAX COLLECTI	ON	770.00	0.00	0.00	770.00	0.00 %
PARTICIPANT R	FCREATION .					
05-452-220	Program Supplies	0.00	0.00	0.00	0.00	100.00 %
05-452-458	Pennridge Senior Center	1,500.00	0.00	0.00	1,500.00	0.00 %
Total PARTICIPANT R	RECREATION	1,500.00	0.00	0.00	1,500.00	0.00 %
PARKS MAINTE	ENANCE					
05-454-220	Operating Supplies	35,000.00	1,075.28	12,177.71	22,822.29	34.79 %
05-454-230	Heating Oil	0.00	0.00	0.00	0.00	100.00 %
05-454-321	Communications	2,300.00	99.00	891.00	1,409.00	38.74 %
05-454-361	Utilities	500.00	121.48	493.55	6.45	98.71 %
05-454-372	Equipment Supplies	10,000.00	1,722.82	5,436.97	4,563.03	54.37 %
05-454-374	Equipment Repairs	2,500.00	0.00	0.00	2,500.00	0.00 %
05-454-451	Contracted Services Capital Outlay	20,000.00 0.00	0.00	3,460.00 0.00	16,540.00	17.30 % 100.00 %
05-454-700	Capital Outlay		0.00		0.00	
Total PARKS MAINTE	ENANCE	70,300.00	3,018.58	22,459.23	47,840.77	31.95 %
INSURANCE						
05-486-100	Property & Liability Insurance	0.00	0.00	0.00	0.00	100.00 %

# 6/4/2024 8:52:29AM Page 2 of 2 PARK & RECREATION FUND

## Budgeted Revenue and Expense Statement

	Annual <u>Budget</u>	Period-to-Date <u>Actual</u>	Year-to-Date <u>Actual</u>	Remaining	<u>%</u>
Total INSURANCE	0.00	0.00	0.00	0.00	100.00 %
INTERFUND TRANSFERS					
05-492-000 Transfer to General Fund	0.00	0.00	0.00	0.00	100.00 %
Total INTERFUND TRANSFERS	0.00	0.00	0.00	0.00	100.00 %
MISCELLANEOUS EXPENSES					
05-480-010 Miscellaneous Expenses	0.00	0.00	0.00	0.00	100.00 %
Total MISCELLANEOUS EXPENSES	0.00	0.00	0.00	0.00	100.00 %
Total Operating Expenses	72,570.00	3,018.58	22,459.23	50,110.77	30.95 %
* Net Surplus <deficit> *</deficit>		13,645.66	73,057.07	57,808.93	55.83 %

# 6/4/2024 8:57:01AM Page 1 of 1 STREET LIGHT FUND

### **Budgeted Revenue and Expense Statement**

	Annual <u>Budget</u>	Period-to-Date <u>Actual</u>	Year-to-Date <u>Actual</u>	Remaining	<u>%</u>
Receipts					
STREET LIGHTING REVENUES					
13-301-100 STREET LIGHTING TAX	0.00	0.00	0.00	0.00	100.00 %
Total STREET LIGHTING REVENUES	0.00	0.00	0.00	0.00	100.00 %
SPECIAL ASSESSMENTS					
13-383-110 Street Lighting	57,000.00	5,597.31	55,844.02	1,155.98	97.97 %
Total SPECIAL ASSESSMENTS	57,000.00	5,597.31	55,844.02	1,155.98	97.97 %
INTEREST EARNINGS					
13-341-030 Interest on Investments	0.00	0.00	0.00	0.00	100.00 %
Total INTEREST EARNINGS	0.00	0.00	0.00	0.00	100.00 %
INTERFUND TRANSFERS					
13-392-010 From General Fund	0.00	0.00	0.00	0.00	100.00 %
Total INTERFUND TRANSFERS	0.00	0.00	0.00	0.00	100.00 %
FUND BALANCE APPROPRIATED	0.00	0.00	0.00	0.00	100.00.0/
13-399-000 Fund Balance Appropriated	0.00	0.00	0.00	0.00	100.00 %
Total FUND BALANCE APPROPRIATED	0.00	0.00	0.00	0.00	100.00 % 97.97 %
Total Receipts	57,000.00	5,597.31	55,844.02	1,155.98	91.91 ~
Operating Expenses					
STREET LIGHTING EXPENDITURES					
13-403-114 SALARY - TAX COLLECTOR	0.00	0.00	0.00	0.00	100.00 %
Total STREET LIGHTING EXPENDITURES	0.00	0.00	0.00	0.00	100.00 %
HIGHWAY MAINTSTREET LIGHTING					
13-434-361 OPERATING EXPENSE	0.00	0.00	0.00	0.00	100.00 %
Total HIGHWAY MAINTSTREET LIGHTING	0.00	0.00	0.00	0.00	100.00 %
INTERFUND TRANSFERS					
13-492-120 TRANSFER TO GENERAL FUND	0.00	0.00	0.00	0.00	100.00 %
Total INTERFUND TRANSFERS	0.00	0.00	0.00	0.00	100.00 %
ENGINEERING					
13-434-310 Professional Services	100.00	0.00	0.00	100.00	0.00 %
Total ENGINEERING	100.00	0.00	0.00	100.00	0.00 %
STREET LIGHTING					
13-434-360 Utilities	40,000.00	3,702.50	15,339.77	24,660.23	38.35 %
Total STREET LIGHTING	40,000.00	3,702.50	15,339.77	24,660.23	38.35 %
Total Operating Expenses	40,100.00	3,702.50	15,339.77	24,760.23	38.25 %
* Net Surplus <deficit> *</deficit>		9,299.81	71,183.79	25,916.21	73.31 %

# 6/4/2024 8:48:40AM Page 1 of 2 CAPITAL PROJECTS FUND

#### **Budgeted Revenue and Expense Statement**

		Annual	Period-to-Date	Year-to-Date		
		<u>Budget</u>	<u>Actual</u>	<u>Actual</u>	Remaining	<u>%</u>
Receipts						
INTEREST EAR	NINGS					
30-341-000	Interest on Investments	8,000.00	1,068.82	5,863.21	2,136.79	73.29 %
30-341-100	PLGIT Dividend	0.00	1,397.09	1,397.09	-1,397.09	100.00 %
Total INTEREST EAR	NINGS	8,000.00	2,465.91	7,260.30	739.70	90.75 %
STATE OPERATI	ING & CAPITAL GRANTS					
30-354-091	Mill Road Bridge Project	0.00	0.00	0.00	0.00	100.00 %
30-354-100	State Capital Grants	0.00	0.00	0.00	0.00	100.00 %
Total STATE OPERAT	ING & CAPITAL GRANTS	0.00	0.00	0.00	0.00	100.00 %
FEES IN LIEU-O	PF-IMPROVEMENTS					
30-387-100	Contributions	0.00	0.00	0.00	0.00	100.00 %
30-387-200	Traffic System	0.00	0.00	0.00	0.00	100.00 %
30-387-300	Sidewalks	0.00	0.00	0.00	0.00	100.00 %
30-387-400	Streets and Highways	0.00	0.00	10,090.83	-10,090.83	100.00 %
30-387-500	Storm Sewers and Drains	0.00	0.00	0.00	0.00	100.00 %
30-387-600	Landscaping	0.00	0.00	32,500.00	-32,500.00	100.00 %
Total FEES IN LIEU-C	OF-IMPROVEMENTS	0.00	0.00	42,590.83	-42,590.83	100.00 %
INTERFUND TR						
30-392-100	From General Fund	0.00	0.00	0.00	0.00	100.00 %
30-392-101	From Stormwater Reserve Fund	0.00	0.00	0.00	0.00	100.00 %
30-392-102	Transfer from General Reserve	0.00	0.00	0.00	0.00	100.00 %
Total INTERFUND TR	RANSFERS	0.00	0.00	0.00	0.00	100.00 %
	E APPROPRIATED	0.00	0.00	0.00	0.00	100.00.00
30-399-000	Fund Balance Appropriated	0.00	0.00	0.00	0.00	100.00 %
Total FUND BALANC	CE APPROPRIATED	0.00	0.00	0.00	0.00	100.00 %
Total Receipts		8,000.00	2,465.91	49,851.13	-41,851.13	623.14 %
Operating Exper	nses					
PROFESSIONAL	L SERVICES					
30-408-301	Engineering Services	0.00	0.00	0.00	0.00	100.00 %
30-408-302	Architectural Services	0.00	0.00	0.00	0.00	100.00 %
Total PROFESSIONAL	L SERVICES	0.00	0.00	0.00	0.00	100.00 %
BUILDINGS AN						
30-409-700	Township Building	0.00	0.00	0.00	0.00	100.00 %
30-409-701	Public Works Building	0.00	0.00	0.00	0.00	100.00 %
30-409-702	Other Township Properties	20,000.00	14,537.70	15,666.94	4,333.06	78.33 %
30-409-703	Pave Parking Lot - Township Bldg.	0.00	0.00	0.00	0.00	100.00 %
30-409-704	Repair & Replace Roof - Twp. Bldg.	0.00	0.00	0.00	0.00	100.00 %
Total BUILDINGS AN	ID GROUNDS	20,000.00	14,537.70	15,666.94	4,333.06	78.33 %
INFORMATION		10 000 00	0.00	0.00	10,000,00	0.00.0/
30-407-600	Capital Equipment	10,000.00	0.00	0.00	10,000.00	0.00 %
Total INFORMATION	TECHNOLOGY	10,000.00	0.00	0.00	10,000.00	0.00 %
PUBLIC WORKS						
30-430-700	Capital Equipment	3,000.00	1,750.00	4,615.00	-1,615.00	153.83 %

# 6/4/2024 8:48:40AM Page 2 of 2 CAPITAL PROJECTS FUND

#### **Budgeted Revenue and Expense Statement**

	Annual <u>Budget</u>	Period-to-Date <u>Actual</u>	Year-to-Date <u>Actual</u>	Remaining	<u>%</u>
Total PUBLIC WORKS DEPARTMENT	3,000.00	1,750.00	4,615.00	-1,615.00	153.83 %
POLICE SERVICES					
30-410-740 Capital Equipment	187,000.00	14,479.12	93,937.70	93,062.30	50.23 %
Total POLICE SERVICES	187,000.00	14,479.12	93,937.70	93,062.30	50.23 %
PLANNING AND ZONING					
30-414-740 Capital Equipment	1,500.00	1,050.00	1,050.00	450.00	70.00 %
Total PLANNING AND ZONING	1,500.00	1,050.00	1,050.00	450.00	70.00 %
TRAFFIC CONTROL DEVICES					
30-433-600 Capital Construction	0.00	0.00	0.00	0.00	100.00 %
Total TRAFFIC CONTROL DEVICES	0.00	0.00	0.00	0.00	100.00 %
STREET LIGHTING					
30-434-600 Capital Construction	0.00	0.00	0.00	0.00	100.00 %
Total STREET LIGHTING	0.00	0.00	0.00	0.00	100.00 %
STORM SEWERS AND DRAINS					
30-436-600 Capital Construction	0.00	0.00	0.00	0.00	100.00 %
Total STORM SEWERS AND DRAINS	0.00	0.00	0.00	0.00	100.00 %
HIGHWAY CONSTRUCTION					
30-439-600 Capital Construction	0.00	0.00	0.00	0.00	100.00 %
Total HIGHWAY CONSTRUCTION	0.00	0.00	0.00	0.00	100.00 %
INTERFUND TRANSFERS					
30-492-010 To General Fund	0.00	0.00	0.00	0.00	100.00 %
Total INTERFUND TRANSFERS	0.00	0.00	0.00	0.00	100.00 %
MISCELLANEOUS EXPENSES					
30-480-010 Miscellaneous Expenses	0.00	0.00	0.00	0.00	100.00 %
Total MISCELLANEOUS EXPENSES	0.00	0.00	0.00	0.00	100.00 %
<b>Total Operating Expenses</b>	221,500.00	31,816.82	115,269.64	106,230.36	52.04 %
* Net Surplus <deficit> *</deficit>		34,282.73	165,120.77	64,379.23	71.95 %

# RECREATION CAPITAL RESERVE FUND Budgeted Revenue and Expense Statement

Receipts  NITERIST F CANNING  NITERIST F CANNING  NITERIST F CANNING  13:441 (**)   End T Devidend   0.00   23:22   23:22   23:22   10:00   1   1   1   1   1   1   1   1   1			Annual	Period-to-Date	Year-to-Date		
NTERENT FARNING  1.1-14 (10)			<u>Budget</u>	<u>Actual</u>	<u>Actual</u>	Remaining	<u>%</u>
13.14-10   Interes on Investments   10.00   2.53.22   2.03.15   7.64   10.00	Receipts						
STATE OPERATING   PIGTI Dividend   Solution   Solutio	INTEREST EARNI	NGS					
SAMPORE   SAMP	31-341-010	Interest on Investments		533.26	5,968.49	2,031.51	
STATE OPERATING & CAPITAL GRANTS   1.354-07	31-341-100	PLGIT Dividend	0.00	2,532.23	2,532.23	-2,532.23	100.00 %
1.15	Total INTEREST EARNI	NGS	8,000.00	3,065.49	8,500.72	-500.72	106.26 %
PROFESSIONAL SERVICES   Pro	STATE OPERATIN	G & CAPITAL GRANTS					
FEES IN LIEU-OT-MPROVEMENTS  31-387-100   Park System Ingrovements   2,085.00   0.00   0.00   0.00   1	31-354-070	State Capital Grants	0.00	0.00	0.00	0.00	100.00 %
3.1387-00   Pacs in Lieu Of Open Space   2.685.00   0.00	Total STATE OPERATING	G & CAPITAL GRANTS	0.00	0.00	0.00	0.00	100.00 %
1-387-400   Fees in Lieu of Open Space   2,685.00   0.00   0.00   2,685.00   0.00	FEES IN LIEU-OF-	-IMPROVEMENTS					
Tail FIES IN LIFELIOF LANDROVEMINTS	31-387-100	Park System Improvements	0.00	0.00	0.00	0.00	100.00 %
NTERFUND TRANSFERS   13/392-400   Transfer from General Fund   0.00	31-387-400	Fees in Lieu of Open Space	2,685.00	0.00	0.00	2,685.00	0.00 %
31-392-010   Transfer from General Fund   0.00	Total FEES IN LIEU-OF-	IMPROVEMENTS	2,685.00	0.00	0.00	2,685.00	0.00 %
31-392-092   From Escrow Fund   0.00   0.0							
31-392-093							
31-392-094   From General Reserve   0.00							
FUND BALANCE APPROPRIATED							
FUND BALANCE APPROPRIATED   31-399-000   Fund Balance Appropriated   0.00   0							
1-399-000   Fund Balance Appropriated   0.00   0.	Iotal INTERFUND TRAI	NSFERS	•	•	0.00	0.00	100.00
Total PUND BALANCE APPROPRIATED   0.00							
PROFESSIONAL SERVICES	31-399-000	Fund Balance Appropriated					
PROFESSIONAL SERVICES	Total FUND BALANCE	APPROPRIATED					
PROFESSIONAL SERVICES   3.1408-301   Engineering Services   2.500.00   0.00	<b>Total Receipts</b>		10,685.00	3,065.49	8,500.72	2,184.28	79.56 %
Act	Operating Expense	es					
Name	PROFESSIONAL S	SERVICES					
PLANNING	31-408-301	Engineering Services	2,500.00	0.00	0.00	2,500.00	0.00 %
PLANNING   31-414-301   Professional Services   0.00   0	31-408-302	Architectural Services	0.00	0.00	0.00	0.00	100.00 %
No.	Total PROFESSIONAL S	SERVICES	2,500.00	0.00	0.00	2,500.00	0.00 %
PUBLIC WORKS   31-430-600   Capital Purchases   20,000.00   0.0	PLANNING						
PUBLIC WORKS   31-430-600   Capital Purchases   20,000.00   0.00   0.00   20,000.00   0.00   %   Total PUBLIC WORKS   20,000.00   0.00   0.00   0.00   0.00   0.00   %   \$	31-414-301	Professional Services	0.00	0.00	0.00	0.00	100.00 %
31-430-600   Capital Purchases   20,000.00   0.00	Total PLANNING		0.00	0.00	0.00	0.00	100.00 %
PARK IMPROVEMENTS   31-454-700   Civic Park   0.00   0.0	PUBLIC WORKS						
PARK IMPROVEMENTS  31-454-700	31-430-600	Capital Purchases	20,000.00	0.00	0.00	20,000.00	0.00 %
31-454-700         Civic Park         0.00         0.00         0.00         0.00         100.00 %           31-454-701         Blooming Glen Village Park         0.00         0.00         0.00         0.00         0.00         100.00 %           31-454-702         Forest Road Park         0.00         0.00         0.00         0.00         0.00         0.00         100.00 %           31-454-703         Beyer Farmstead         0.00         0.00         0.00         0.00         0.00         100.00 %           31-454-704         Blooming Glen School House         0.00         0.00         0.00         0.00         0.00         100.00 %           31-454-705         Fairhill Property         0.00         0.00         0.00         0.00         0.00         100.00 %           31-454-706         Frontier Road Property         0.00         0	Total PUBLIC WORKS		20,000.00	0.00	0.00	20,000.00	0.00 %
31-454-701       Blooming Glen Village Park       0.00       0.00       0.00       0.00       100.00       %         31-454-702       Forest Road Park       0.00       0.00       0.00       0.00       0.00       0.00       100.00       %         31-454-703       Beyer Farmstead       0.00       0.00       0.00       0.00       0.00       100.00       %         31-454-704       Blooming Glen School House       0.00       0.00       0.00       0.00       100.00       %         31-454-705       Fairhill Property       0.00       0.00       0.00       0.00       0.00       100.00       %         31-454-706       Frontier Road Property       0.00       0.00       0.00       0.00       0.00       0.00       100.00       %         31-454-707       Scout Cabin       0.00       0.00       0.00       0.00       0.00       0.00       0.00       0.00       100.00       %         31-454-708       Longleaf Playground       0.00       0.00       0.00       0.00       0.00       0.00       0.00       0.00       0.00       0.00       0.00       0.00       0.00       0.00       0.00       0.00       0.00       0.00       0	PARK IMPROVEM	MENTS					
31-454-702       Forest Road Park       0.00       0.00       0.00       0.00       100.00       %         31-454-703       Beyer Farmstead       0.00       0.00       0.00       0.00       0.00       100.00       %         31-454-704       Blooming Glen School House       0.00       0.00       0.00       0.00       0.00       100.00       %         31-454-705       Fairhill Property       0.00       0.00       0.00       0.00       100.00       %         31-454-706       Frontier Road Property       0.00       0.00       0.00       0.00       0.00       100.00       %         31-454-707       Scout Cabin       0.00       0.00       0.00       0.00       0.00       0.00       0.00       100.00       %         31-454-708       Longleaf Playground       0.00 <td></td> <td></td> <td></td> <td></td> <td></td> <td></td> <td></td>							
31-454-703       Beyer Farmstead       0.00       0.00       0.00       0.00       100.00       %         31-454-704       Blooming Glen School House       0.00       0.00       0.00       0.00       0.00       0.00       100.00       %         31-454-705       Fairhill Property       0.00       0.00       0.00       0.00       0.00       100.00       %         31-454-706       Frontier Road Property       0.00       0.00       0.00       0.00       0.00       100.00       %         31-454-707       Scout Cabin       0.00       0.00       0.00       0.00       0.00       0.00       100.00       %         31-454-708       Longleaf Playground       0.00       0.00       0.00       0.00       0.00       0.00       100.00       %							
31-454-704       Blooming Glen School House       0.00       0.00       0.00       0.00       100.00 %         31-454-705       Fairhill Property       0.00       0.00       0.00       0.00       0.00       100.00 %         31-454-706       Frontier Road Property       0.00       0.00       0.00       0.00       0.00       100.00 %         31-454-707       Scout Cabin       0.00       0.00       0.00       0.00       0.00       100.00 %         31-454-708       Longleaf Playground       0.00       0.00       0.00       0.00       0.00       100.00 %							
31-454-705     Fairhill Property     0.00     0.00     0.00     0.00     100.00     %       31-454-706     Frontier Road Property     0.00     0.00     0.00     0.00     0.00     100.00     %       31-454-707     Scout Cabin     0.00     0.00     0.00     0.00     0.00     0.00     100.00     %       31-454-708     Longleaf Playground     0.00     0.00     0.00     0.00     0.00     100.00     %		-					
31-454-706     Frontier Road Property     0.00     0.00     0.00     0.00     100.00 %       31-454-707     Scout Cabin     0.00     0.00     0.00     0.00     0.00     100.00 %       31-454-708     Longleaf Playground     0.00     0.00     0.00     0.00     0.00     0.00     100.00 %							
31-454-707     Scout Cabin     0.00     0.00     0.00     0.00     100.00 %       31-454-708     Longleaf Playground     0.00     0.00     0.00     0.00     0.00     100.00 %							
31-454-708 Longleaf Playground 0.00 0.00 0.00 0.00 100.00 %							
31-454-709 Hilltown Trail System 300,000.00 0.00 1,070.80 298,929.20 0.36 %	31-454-708	Longleaf Playground	0.00	0.00	0.00	0.00	100.00 %
	31-454-709	Hilltown Trail System	300,000.00	0.00	1,070.80	298,929.20	0.36 %

## 6/4/2024 8:58:13AM Page 2 of 2

# RECREATION CAPITAL RESERVE FUND Budgeted Revenue and Expense Statement

		Annual <u>Budget</u>	Period-to-Date <u>Actual</u>	Year-to-Date <u>Actual</u>	<u>Remaining</u>	<u>%</u>
31-454-710	Open Space Preservation Signage	0.00	0.00	0.00	0.00	100.00 %
Total PARK IMPROVE	MENTS	300,000.00	0.00	1,070.80	298,929.20	0.36 %
MISCELLANEOU 31-480-010	US EXPENSES Miscellaneous Expenses	0.00	0.00	0.00	0.00	100.00 %
Total MISCELLANEOU	US EXPENSES	0.00	0.00	0.00	0.00	100.00 %
Total Operating Expens	ses	322,500.00	0.00	1,070.80	321,429.20	0.33 %
* Net Surplus <deficit></deficit>	*		3,065.49	9,571.52	323,613.48	2.87 %

# 6/4/2024 9:03:50AM Page 1 of 1 **OPEN SPACE FUND**

#### **Budgeted Revenue and Expense Statement**

		Annual <u>Budget</u>	Period-to-Date <u>Actual</u>	Year-to-Date <u>Actual</u>	<u>Remaining</u>	<u>%</u>
Receipts						
ACT 511 TAXES		500.00	54.04	144.62	255.20	20.02.07
32-310-210 Total ACT 511 TAXES	Earned Income Taxes	500.00 500.00	54.84 54.84	144.62 144.62	355.38 355.38	28.92 % 28.92 %
INTEREST AND R	ENTS					
32-341-010	Interest on Investments	20,000.00	1,121.94	14,690.01	5,309.99	73.45 %
32-341-100	PLGIT Dividend	0.00	6,636.20	6,636.20	-6,636.20	100.00 %
Total INTEREST AND R	ENTS	20,000.00	7,758.14	21,326.21	-1,326.21	106.63 %
FUND BALANCE		0.00	0.00	0.00	0.00	100.00.07
32-399-000	Fund Balance Appropriated	0.00	0.00	0.00	0.00	100.00 %
Total FUND BALANCE	APPROPRIATED	0.00	0.00	0.00	0.00	100.00 %
Total Receipts		20,500.00	7,812.98	21,470.83	-970.83	104.74 %
Operating Expense	es					
TAX COLLECTION						
32-403-116	Earned Income Taxes	0.00	0.00	0.00	0.00	100.00 %
Total TAX COLLECTION	N	0.00	0.00	0.00	0.00	100.00 %
LEGAL SERVICES	•					
32-404-314	Township Solicitor	0.00	0.00	0.00	0.00	100.00 %
Total LEGAL SERVICES		0.00	0.00	0.00	0.00	100.00 %
ENGINEERING SE	ERVICES					
32-408-313	Township Engineer	0.00	0.00	0.00	0.00	100.00 %
Total ENGINEERING SE	RVICES	0.00	0.00	0.00	0.00	100.00 %
BUILDINGS AND	GROUNDS					
32-409-700	Open Space Acquisitions	0.00	0.00	0.00	0.00	100.00 %
Total BUILDINGS AND	GROUNDS	0.00	0.00	0.00	0.00	100.00 %
MISCELLANEOUS						
32-480-010	Miscellaneous Expenses	0.00	0.00	0.00	0.00	100.00 %
Total MISCELLANEOUS	SEXPENSES	0.00	0.00	0.00	0.00	100.00 %
Total Operating Expenses		0.00	0.00	0.00	0.00	100.00 %
* Net Surplus <deficit> *</deficit>			7,812.98	21,470.83	-970.83	104.74 %

# 6/4/2024 9:05:20AM Page 1 of 1 STORMWATER SYSTEM RESERVE FUND

## **Budgeted Revenue and Expense Statement**

		Annual	Period-to-Date	Year-to-Date		
		Budget	<u>Actual</u>	<u>Actual</u>	Remaining	<u>%</u>
Receipts						
INTEREST EARN	NINGS					
33-341-000	Interest on Investments	28,000.00	1,753.98	22,028.23	5,971.77	78.67 %
33-341-100	PLGIT Dividend	0.00	9,779.66	9,779.66	-9,779.66	100.00 %
Total INTEREST EAR	NINGS	28,000.00	11,533.64	31,807.89	-3,807.89	113.60 %
FEES IN LIEU-O	F-IMPROVEMENTS					
33-387-100	Stormwater System Improvements	10,000.00	1,500.00	8,727.00	1,273.00	87.27 %
Total FEES IN LIEU-O	F-IMPROVEMENTS	10,000.00	1,500.00	8,727.00	1,273.00	87.27 %
INTERFUND TR	ANSFERS					
33-392-100	From Escrow Fund	0.00	0.00	0.00	0.00	100.00 %
33-392-200	Transfer from General Reserve	0.00	0.00	0.00	0.00	100.00 %
Total INTERFUND TR	ANSFERS	0.00	0.00	0.00	0.00	100.00 %
FUND BALANCI	E APPROPRIATED					
33-399-000	Fund Balance Appropriated	0.00	0.00	0.00	0.00	100.00 %
Total FUND BALANCE	E APPROPRIATED	0.00	0.00	0.00	0.00	100.00 %
Total Receipts		38,000.00	13,033.64	40,534.89	-2,534.89	106.67 %
Operating Expen	ses					
INTERFUND TR.	ANSFERS					
33-392-101	From General Fund	0.00	0.00	0.00	0.00	100.00 %
33-430-600	To Capital Projects Fund	0.00	0.00	0.00	0.00	100.00 %
33-492-600	To General Fund	0.00	0.00	433.99	-433.99	100.00 %
Total INTERFUND TR	ANSFERS	0.00	0.00	433.99	-433.99	100.00 %
MISCELLANEOU	US EXPENSE					
33-480-010	Stormwater Improvements	50,000.00	2,076.81	22,902.71	27,097.29	45.81 %
Total MISCELLANEO	US EXPENSE	50,000.00	2,076.81	22,902.71	27,097.29	45.81 %
Total Operating Expens	ses	50,000.00	2,076.81	23,336.70	26,663.30	46.67 %
* Net Surplus <deficit></deficit>	*		15,110.45	63,871.59	24,128.41	72.58 %

# 6/4/2024 9:06:07AM Page 1 of 1 **ROAD EQUIPMENT FUND**

#### **Budgeted Revenue and Expense Statement**

		Annual <u>Budget</u>	Period-to-Date <u>Actual</u>	Year-to-Date <u>Actual</u>	Remaining	<u>%</u>
Receipts						_
REAL PROPERT	Y TAXES					
34-301-100	Real Estate Taxes - Current Year	120,340.00	17,984.73	109,196.34	11,143.66	90.74 %
34-301-200	Real Estate Taxes - Prior Year	1,500.00	129.93	330.86	1,169.14	22.06 %
Total REAL PROPERT	Y TAXES	121,840.00	18,114.66	109,527.20	12,312.80	89.89 %
INTEREST EAR	NINGS					
34-341-010	Interest on Investments	17,500.00	1,889.18	17,388.59	111.41	99.36 %
34-341-100	PLGIT Dividend	0.00	6,636.20	6,636.20	-6,636.20	100.00 %
Total INTEREST EAR	NINGS	17,500.00	8,525.38	24,024.79	-6,524.79	137.28 %
INTERFUND TR	ANSFERS					
34-396-600	Transfer from General Fund	0.00	0.00	0.00	0.00	100.00 %
34-396-700	Transfer from General Reserve	0.00	0.00	0.00	0.00	100.00 %
Total INTERFUND TR	ANSFERS	0.00	0.00	0.00	0.00	100.00 %
FUND BALANC	E APPROPRIATED					
34-399-000	Fund Balance Appropriated	0.00	0.00	0.00	0.00	100.00 %
Total FUND BALANC	E APPROPRIATED	0.00	0.00	0.00	0.00	100.00 %
Total Receipts		139,340.00	26,640.04	133,551.99	5,788.01	95.85 %
Operating Expen	ises					
TAX COLLECTION	ON					
34-403-114	Real Estate Taxes	1,919.00	0.00	0.00	1,919.00	0.00 %
Total TAX COLLECTI	ON	1,919.00	0.00	0.00	1,919.00	0.00 %
PUBLIC WORKS	3					
34-430-740	Capital Purchases	320,000.00	0.00	201,985.86	118,014.14	63.12 %
Total PUBLIC WORKS	3	320,000.00	0.00	201,985.86	118,014.14	63.12 %
MISCELLANEO	US EXPENSES					
34-480-010	Miscellaneous Expenses	0.00	0.00	0.00	0.00	100.00 %
Total MISCELLANEO	US EXPENSES	0.00	0.00	0.00	0.00	100.00 %
Total Operating Expen	ses	321,919.00	0.00	201,985.86	119,933.14	62.74 %
* Net Surplus <deficit></deficit>	*		26,640.04	335,537.85	125,721.15	72.74 %

# 6/4/2024 9:06:47AM Page 1 of 2 **STATE HIGHWAY AID FUND**

#### **Budgeted Revenue and Expense Statement**

	•	9 1	,			
		Annual	Period-to-Date	Year-to-Date		
		<u>Budget</u>	<u>Actual</u>	<u>Actual</u>	Remaining	<u>%</u>
Receipts						
INTEREST EARNI	INGS					
35-341-050	Interest on Investments	12,000.00	2,182.73	10,167.02	1,832.98	84.73 %
35-341-070	PLGIT Dividend	0.00	2,095.64	2,095.64	-2,095.64	100.00 %
Total INTEREST EARNI	NGS	12,000.00	4,278.37	12,262.66	-262.66	102.19 %
STATE SHARED R	REVENUE & ENTITLEMENTS					
35-355-020	State Liquid Fuels Funds	556,471.00	0.00	560,554.94	-4,083.94	100.73 %
35-355-030	PennDOT Turnback Funds	24,080.00	0.00	24,080.00	0.00	100.00 %
Total STATE SHARED R	EVENUE & ENTITLEMENTS	580,551.00	0.00	584,634.94	-4,083.94	100.70 %
FUND BALANCE						
35-399-000	Fund Balance Appropriated	0.00	0.00	0.00	0.00	100.00 %
Total FUND BALANCE	APPROPRIATED	0.00	0.00	0.00	0.00	100.00 %
Total Receipts		592,551.00	4,278.37	596,897.60	-4,346.60	100.73 %
Operating Expense	es					
HIGHWAY-MAIN	TENANCE & REPAIR					
35-438-316	CONTRACTED SERVICES - ROADS	0.00	0.00	0.00	0.00	100.00 %
Total HIGHWAY-MAIN	TENANCE & REPAIR	0.00	0.00	0.00	0.00	100.00 %
HIGHWAY-CONS	TRUCTION & REBUILDING					
35-439-245	ROAD MATERIALS	0.00	0.00	0.00	0.00	100.00 %
35-439-316	CONTRACTED SERVICES - ROADS	0.00	0.00	0.00	0.00	100.00 %
Total HIGHWAY-CONST	TRUCTION & REBUILDING	0.00	0.00	0.00	0.00	100.00 %
MISCELLANEOU	S					
35-480-010	MISCELLANEOUS	0.00	0.00	0.00	0.00	100.00 %
Total MISCELLANEOUS	S	0.00	0.00	0.00	0.00	100.00 %
HIGHWAY-GENEI	RAL SERVICES					
	Minor Equipment	0.00	0.00	0.00	0.00	100.00 %
35-430-740	Equipment Purchases	0.00	0.00	0.00	0.00	100.00 %
Total HIGHWAY-GENER	RAL SERVICES	0.00	0.00	0.00	0.00	100.00 %
HIGHWAY-SNOW	& ICE REMOVAL					
35-432-245	De-Icing Materials	150,000.00	0.00	84,820.57	65,179.43	56.55 %
35-432-450	Contracted Services	15,000.00	0.00	5,442.50	9,557.50	36.28 %
Total HIGHWAY-SNOW	& ICE REMOVAL	165,000.00	0.00	90,263.07	74,736.93	54.70 %
HIGHWAY-SIGNA	AL/SIGNS					
35-433-245	Traffic Sign Supplies	10,000.00	0.00	929.80	9,070.20	9.30 %
35-433-246	Signs	10,000.00	893.14	1,114.64	8,885.36	11.15 %
35-433-250	Roadway Striping	25,000.00	24,444.00	24,444.00	556.00	97.78 %
Total HIGHWAY-SIGNA	L/SIGNS	45,000.00	25,337.14	26,488.44	18,511.56	58.86 %
	TENANCE/REPAIR					
35-438-245	Road Materials	782,551.00	5,950.00	5,950.00	776,601.00	0.76 %
35-438-450	Contracted Services	0.00	0.00	0.00	0.00	100.00 %
Total HIGHWAY MAINT	TENANCE/REPAIR	782,551.00	5,950.00	5,950.00	776,601.00	0.76 %

# 6/4/2024 9:06:47AM Page 2 of 2 **STATE HIGHWAY AID FUND**

## **Budgeted Revenue and Expense Statement**

	Annual <u>Budget</u>	Period-to-Date <u>Actual</u>	Year-to-Date <u>Actual</u>	Remaining	<u>%</u>
HIGHWAY CONSTRUCTION/REBUILDING 35-439-700 Capital Construction	0.00	0.00	0.00	0.00	100.00 %
Total HIGHWAY CONSTRUCTION/REBUILDING	0.00	0.00	0.00	0.00	100.00 %
Total Operating Expenses	992,551.00	31,287.14	122,701.51	869,849.49	12.36 %
* Net Surplus <deficit> *</deficit>		35,565.51	719,599.11	865,502.89	45.40 %

# 6/4/2024 9:07:32AM Page 1 of 1 OPERATING RESERVE FUND

#### **Budgeted Revenue and Expense Statement**

		Annual Budget	Period-to-Date Actual	Year-to-Date Actual	Remaining	<u>%</u>
		<u> Duuge</u>	Actual	<u> 18ccuar</u>	Kemanning	<u>70</u>
Receipts						
REAL PROPERTY	TAXES					
95-301-100	Real Estate Taxes - Current Year	0.00	0.00	0.00	0.00	100.00 %
95-301-200	Real Estate Taxes - Prior Year	0.00	0.00	0.00	0.00	100.00 %
Total REAL PROPERTY	7 TAXES	0.00	0.00	0.00	0.00	100.00 %
INTEREST EARN	INGS					
95-341-000	PLGIT Dividend	0.00	6,636.20	6,636.20	-6,636.20	100.00 %
95-341-030	Interest on Investments	18,000.00	1,239.84	15,094.73	2,905.27	83.86 %
Total INTEREST EARN	IINGS	18,000.00	7,876.04	21,730.93	-3,730.93	120.73 %
INTERFUND TRA	ANSFERS					
95-392-010	From General Fund	0.00	0.00	0.00	0.00	100.00 %
Total INTERFUND TRA	ANSFERS	0.00	0.00	0.00	0.00	100.00 %
FUND BALANCE	APPROPRIATED					
95-399-000	Fund Balance Appropriated	0.00	0.00	0.00	0.00	100.00 %
Total FUND BALANCE	APPROPRIATED	0.00	0.00	0.00	0.00	100.00 %
<b>Total Receipts</b>		18,000.00	7,876.04	21,730.93	-3,730.93	120.73 %
Operating Expens	ses					
INTERFUND TRA	ANSFERS					
95-499-100	To General Fund	0.00	0.00	0.00	0.00	100.00 %
Total INTERFUND TRA	ANSFERS	0.00	0.00	0.00	0.00	100.00 %
MISCELLANEOU	IS EXPENSES					
95-480-010	Miscellaneous Expenses	0.00	0.00	0.00	0.00	100.00 %
Total MISCELLANEOU	JS EXPENSES	0.00	0.00	0.00	0.00	100.00 %
Total Operating Expense	es	0.00	0.00	0.00	0.00	100.00 %
* Net Surplus < Deficit>	*		7,876.04	21,730.93	-3,730.93	120.73 %

# SOLICITOR'S REPORT



#### HILLTOWN TOWNSHIP

13 West Creamery Road P.O. Box 260 Hilltown, PA 18927 (215) 453-6000 Fax: (215) 453-1024 www.hilltown.org

MEMORANDUM June 4, 2024

\_\_\_\_\_

**To:** Board of Supervisors

From: Caitlin M. Mest, EIT, BCO, CFM, CZO

**RE:** 847 Blooming Glen Rd – Variance

\_\_\_\_\_

**Applicant:** Kristin Hollenbach

Affected Property: 847 Blooming Glen Rd - TMP # 15-029-031

**Zoning District(s):** RR – Rural Residential

VC – Village Center

**Requested Action:** Applicant is requesting a variance to keep poultry on a lot less than

three acres as an accessory residential agricultural use.

**Summary:** Applicant requests an accessory residential agricultural use on a

property of approximately 1.2 acres; whereas, a minimum of three

acres is required.

**Requested Variance:** ZO §160-23.I(17). Residential Agricultural Use.

cc: File



#### HILLTOWN TOWNSHIP

13 West Creamery Road P.O. Box 260

Hilltown, PA 18927

(215) 453-6000 Fax: (215) 453-1024 www.hilltown.org

March 14, 2024

Kristin Hollenbach 847 Blooming Glen Rd Perkasie, PA 18944

RE: 847 Blooming Glen Rd – Accessory Residential Agricultural Use

Dear Ms. Hollenback,

This letter is to notify you that your permit application for 847 Blooming glen Rd (TMP #15-029-031,) located in the RR and VC zoning district, has been denied at this time. The permit application has been denied due to the following reason(s).

• (Section 160-23.I(17), Hilltown ZO) A minimum of three acres is required for the keeping of livestock accessory to a single-family dwelling.

You may file for a variance to the Hilltown Township Zoning Hearing Board (ZHB.) See email for the link to the ZHB application form.

If you should have any questions at this time, please feel free to contact me.

Sincerely,

Caitlin M. Mest, EIT, BCO, CFM, CZO

Hilltown Township Zoning Officer (E) buildingandzoning@hilltown.org

(P) 215-453-6000



#### HILLTOWN TOWNSHIP

13 West Creamery Road P.O. Box 260 Hilltown, PA 18927 (215) 453-6000 Fax: (215) 453-1024

www.hilltown.org



#### APPEAL TO ZONING HEARING BOARD **HILLTOWN TOWNSHIP**

Please note: It is required that all applicants make an application for a Subdivision/Land Development and/or apply for a Zoning Permit and receive a review from the Township prior to submitting an application to the Zoning Hearing Board.

TO	WNSHIP USE: 2024-005
	Date Files:
	Receipted By: 5

#### PLEASE COMPLETE ALL SECTIONS OF THEAPPLICATION

PLEASAE ATTACH ALL REQUESTED DOCUMENTATION. FAILURE TO COMPLETE ALL SECTIONS OR ATTACH ALL REQUESTED DOCUMENTATION MAY RESULT IN A DENIAL OF YOUR APPLICATION. YOUR INTIALS BELOW INDICATE THAT YOU HAVE A COMPLETE UNDERSTANDING OF THE SAME.

THE TOWNSHIP WILL NOT ACCEPT APPICATIONS UNLESS INTIALED BELOW.

Date: _	5 20	Initials  Initials
1.	Applic	ant:
	a.	Name: Kristin Hollenbach
	<b>b</b> .	Mailing Address: 847 Blooming Glon Rd.
		Perkasie, PA 18944
	c.	Phone Number: 215-692-3283 Email: Kristin leighhollenbach@
	d.	State whether the Applicant is: (Check one or more if applicable)  gmail.com
		Owner of Legal Title Owner of Equitable Title Tenant with the Permission of Legal Title
2.	Applic	ant's Attorney: (if any)
	a.	Attorney's and Firm Name: NA
	b.	Mailing Address:
	c.	Phone Number:Fax No.:
	d	Email Address:

240325

# HILLTOWN TOWNSHIP ZONING AND BUILDING DEPARTMENT

3.	Property Informa	tion:				
	a. Present Z	oning Use Clas	ssification:	RR a VC		
	b. Tax Parc	el Number:	15-02	9-031		
	c. Location	(with reference	ce to nearby inter	sections or promi	nent features)	:
	(3)	houses	beyond	the sic	lewark	00
	Bloom	ning He	on Rd, be	tween 113	3 and T	Winbrook
4.	Present Use:		200			
5.	Proposed Use:(if	different)	NA			
6.	Classification of	Appeal: (Check	k one or more if c	applicable)		
	B. Reque C. Interp D. Appe	est for Special 1	Exception (Zoning)  Volume of the Zoning Of	nance §160-104.Ag Ordinance §16	0-104.B)	ondence)
7.	Cite Zoning Ordi				(use separa	ate paper if necessary)
	Section	160-23	3. I(17)	Hillton	720	<del></del>
	Colorase	see att	adred			
8.	Have any previous	ıs appeals beer	n filed regarding	this property:	Yes	No No
	a. If yes, pl	ease explain: _				
	b. Prior Ap	peal Number:				
	hereby certify the	at the above in	formation is true	e and correct to t	the best of my	(our) knowledge,
Name:	Kuc	M	-0		Date: _	5/20/24
Name:					Date:	

#### Kristin Hollenbach - Summary and Relief Request

. . . n

I am requesting a variance to Section 160-23.I (17) Hilltown ZO, that a minimum of three acres is required for the keeping of livestock accessory to a single-family dwelling. There are several reasons I am requesting relief.

My daughters are members of Bucks County 4H. Our goats and sheep are projects that are raised and shown at the Bucks County Middletown Grange Fair. In the past, my daughters have won awards for Grand Champion Ram, Best Fleece, Showmanship, and Fitting. The mission of 4-H is to help youth acquire knowledge, develop life skills and form attitudes to enable them to become self-directing, productive and contributing members of society. These are values that will serve not only my daughters and their futures but also the wonderful community of Hilltown Township by creating strong, self-directed leaders. My children will grow into leadership positions within the community at large.

I have personally struggled with depression and anxiety for the majority of my life. The presence of our pets encourages me to go outside to care for and enjoy the animals. Their presence also helps reduce the levels of anxiety and depression that I experience.

Through our petting zoo, my family has provided and will continue to provide our service to different groups in the community at no cost to them. As a teacher, I have connected my special education students with a petting zoo club at South Middle School and a zoo at North Middle School for students not taking the PSSAs on a testing day. We attend Perkasie and Pennridge Community events. We have also attended and donated to local churches.

For some individuals, interactions with our animals have been life changing and regulating to individuals with chronic illness and significant trauma. Animal therapy can have an important impact on improving people's lives. I have attached letters from a small representation of people we have had a positive effect on. We have also had an impact on individuals in group settings that we have brought our petting zoo to. Legacy of Life Foundation is a nonprofit that we bring our animals to for their annual birthday party celebrating the birth of children whose mothers overcame struggles during their pregnancy. Elderly adults in Souderton Mennonite Homes and Holland Village have found our visits to be therapeutic and allowed them the mental clarity to retell fond memories from the past. When we visit Indian Creek Foundation annually, we provide an educational and therapeutic visit to children with autism. Our visit with the Reading School District allowed inner-city children the opportunity to interact with animals that they may otherwise never come upon.

One of our biggest hardships is the need to continue our business in our current financial situation. During this past school year, it became apparent that my four year old son required services in a school setting. During the process to have him evaluated by the Bucks County IU, he was expelled from preschool. At this point, it was necessary for my husband to leave his job to care for my son until we were able to find a new school for him. Although my son is in a new school where he is successful, and my husband was able to find a short-term substitute teaching position, our family will only have my income over the summer. The petting zoo allows us to supplement my income in order to care for our four children at home.



## **PennState Extension**

4-H Programs
Bucks County 4-H
Suite EXT
576 Penns Park Rd
Newtown PA 18940

Tel: 267-483-2020

E-mail: <u>BucksExt@psu.edu</u>
Web: extension.psu.edu/bucks



#### To Whom It May Concern:

This is a letter of confirming Cheyenne Robinson's and Blais Hollenbach's involvement with Bucks County 4-H. I am currently the 4-H Extension Educator for Penn State University's Cooperative Extension in Bucks County Pa.

Blais and Cheyenne are currently members of our Carrot Crunchers 4-H Rabbit and Cavy Club. Cheyenne is also a member of the Bucks County Livestock 4-H Club and holds projects in sheep and goats.

Bucks County 4-H is a youth development organization that focuses on empowering young people to become leaders in their communities. 4-H empowers young people with the skills to lead for a lifetime. We provide a hands-on experience for youth ages 5-18, where youth interact with a mentor, learn content knowledge, life skills, and complete a meaningful leadership opportunity.

One way that 4-H members can build leadership skills is by participating in a variety of hands-on activities and projects that allow them to learn new skills and put their knowledge into practice. These activities might include raising animals, gardening, cooking, or completing community service projects.

If you have any questions you would like to discuss, please do not hesitate to contact me.

Sincerely,

Sarah K. Gregory

4-H Extension Educator

Penn State Extension

# PLANNING REPORT

## WYNN ASSOCIATES, INC.

#### MUNICIPAL ENGINEERING SERVICES

(215) 536·7336 • FAX (215) 536·5361 211 West Broad Street • Quakertown • PA • 18951

June 18, 2024

Caleb Torrice, Chairperson (via email) Jim Groff, Vice Chairperson (via email) Joe Metzinger, Supervisor (via email) Hilltown Township Board of Supervisors 13 W. Creamery Road, PO Box 260 Hilltown, PA 18927

Subject: June 24, 2024 Board of Supervisors Meeting

Planning/Engineering Agenda Items

File No. 03-000

Dear Supervisors,

The following item is included under the **Planning portion** of your agenda:

County Central Mini Storage Land Development — The original proposal to develop the site for a mini storage facility received conditional final approval from the Township on February 26, 2024. Subsequently, the applicant proposes to modify the layout of buildings to improve the marketability of the mini storage facility based on current market trends for this type of use. A revised final plan showing the new building layout was submitted for review on May 20, 2024. At their meeting held on June 17, 2024, the Planning Commission recommended approval of the revised final land development plan, conditioned upon completion of items contained within engineering review correspondence dated May 24, 2024 (copy enclosed); and the turnaround area in the rear of the site (identified as being partially constructed in stone) being paved to accommodate truck turning movements. The applicant indicated that all items contained in the May 24, 2024 engineering review are "will comply".

The following item is included under the Engineering portion of your agenda:

Amended MS4 Stormwater Plan – This matter is on your agenda for consideration of adopting an amended Pollution Reduction Plan/Total Maximum Daily Load (PRP/TMDL) as part of the MS4 program required by PADEP. The plan amendment, if approved, will permit the Township to complete alternative stormwater improvement projects that were not contained in the original PRP/TMDL plan that received approval in 2019. The draft plan was advertised in The Intelligencer on May 15, 2024; and the public was given 30 days (until June 16, 2024) to provide written comments on the proposed amended plan. No written comments were received by the Township. Before voting on a motion to approve the plan, the Board should solicit public comment from anyone in attendance.

If you have any questions, please do not hesitate to contact me.

Very truly yours,

Timodula Falmi

Timothy Fulmer, P.E. Township Engineer

TAF Enclosure

Marianne Egan, Assistant Secretary/Treasurer (via email)
Theresa Spehar, Township Administrative Assistant (via email)
Jack Wuerstle, Esq. (via email)

# WYNN ASSOCIATES, INC. MUNICIPAL ENGINEERING SERVICES

(215) 536·7336 • FAX (215) 536·5361 211 West Broad Street • Quakertown • PA • 18951

May 24, 2024

David Christ, Jr., Chairman (via email) Planning Commission Hilltown Township P.O. Box 260 13 W. Creamery Road Hilltown, PA 18927

Subject: County Central Mini Storage Land Development Revised Final Plan

707 S. County Line Road

TMP #15-4-21 File No. 01-674

Dear Planning Commission Members,

The following comments and/or recommendations are made with respect to the subject revised final land development plan, sheets 1 thru 19, dated June 2, 2023, last revised May 9, 2024, prepared by Lenape Valley Engineering, which was received by the Township on May 20, 2024; and conditions of original final plan approval granted by the Township on February 26, 2024:

- 1. Subsequent to conditional final plan approval, the applicant proposes to modify the plan to include a different mini-storage building layout than was shown on prior versions of the plan. Revisions include the elimination of the long, narrow storage buildings (#7 and #8) along the southern property line (nearest to Landis Block), and the construction of an additional 60 feet wide by 100 feet long building (new #7) along the north side of the property; and the elimination of the previously proposed five space parking lot for the mini-warehouse use, in favor of shifting the proposed storage buildings closer to County Line Road. The proposed revisions result in a slightly increased amount of building storage area (42,000 SF vs. 41,750 SF), while reducing the amount of impervious coverage on the site (from 2.31 acres to 2.21 acres). Applicant requests revised final plan approval for the layout revisions, which are apparently intended to improve the marketability of the mini-storage facility based on current market trends for this type of use. It is noted that there is no off-street parking requirement for a mini-storage use, so the proposed removal of parking spaces does not violate requirements of the Zoning Ordinance. It is also noted that spacing between the storage buildings has been reduced from 26 feet to 10 feet, apparently due to the location of the loading areas (which are exclusively along the front of the buildings).
- 2. Proposed driveway access must receive approval from PennDot via issuance of a Highway Occupancy Permit, prior to plan recordation. (SLDO Section 140-28.B)
- 3. Proposed stormwater management facilities are the responsibility of the property owner to maintain in perpetuity. A Stormwater Facilities Maintenance and Monitoring Agreement, prepared by the Township Solicitor, must be executed between the applicant and Township to ensure that the stormwater facilities are maintained in accordance with the approved plan; and gives the Township the right, but not the obligation, to inspect the site to verify the condition of the stormwater facilities. (SMO Section 134-42)
- 4. As site layout has been revised from that shown on the erosion and sediment control plan that received prior approval from Bucks County Conservation District, written verification of approval for design of proposed erosion and sediment control measures to be implemented during construction activity must be received from Bucks County Conservation District. As earth disturbance exceeds one acre, verification of receipt of an NPDES Permit must be received from PADEP, prior to plan recordation. (SLDO Section 140-40)

Hilltown Township Planning Commission (via email)
Subject: County Central Mini Storage Land Development Revised Final Plan
May 24, 2024
Page 2

- 5. As the site layout has been revised from that shown on the prior plan, a copy of the current plan must be submitted for review by the servicing fire company (Souderton Station 74) relative to site access and firefighting concerns.
- 6. Ultimate right of way area of County Line Road within the frontage of the site is offered for dedication to the Township by General Note 6 on sheet 1, and will be accepted by the Township as an easement. A legal description for the right of way area was submitted with the final plan for review. Typographical errors in the description ("comer") must be corrected; and legal description must be signed and sealed by the responsible professional surveyor. Easement documents prepared by the Township Solicitor must be executed by the property owner prior to plan recordation. (SLDO Section 140-29.B(1))
- 7. Right of way monumentation must be installed and certified in writing by the responsible professional land surveyor, prior to plan recordation. (SLDO Section 140-44)
- 8. Development/Financial Security Agreement must be executed between the applicant and Township to guarantee completion of required improvements, including, but not limited to, erosion and sediment control measures, stormwater management facilities, landscaping, driveway access, street improvements, lighting, and associated improvements. An Opinion of Cost, was submitted with the final plan, which will be reviewed by this office under separate cover. (SLDO Section 140-55)
- 9. Diameters of the storm sewer pipes between structures A6 and A7, and A7 and A8, as labeled on the profile (sheet 11) and contained in the PCSM report are 18", which does not agree with the labeled diameters of 15" in plan view, which should be clarified for consistency between plan/profile & PSCM report.

#### **RECOMMENDATION:**

Revised Final Plan may be approved subject to the above items being resolved in a manner satisfactory to the Township.

If you have any questions, do not hesitate to contact me.

Very Truly Yours,
Timony A. Falmy

Timothy Fulmer, P.E. Township Engineer

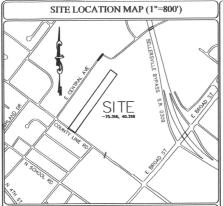
**TAF** 

cc: Jon Apple, Vice Chairperson, Planning Commission (via email)
Eric Nogami, Secretary, Planning Commission (via email)
Robert Sichelstiel, Planning Commission (via email)
Dave Bartholomew, Jr., Planning Commission (via email)
Caleb Torrice, Chairperson, Board of Supervisors (via email)
James Groff, Vice Chairperson, Board of Supervisors (via email)
Joe Metzinger, Supervisor, Board of Supervisors (via email)
Marianne Egan, Assistant Secretary/Treasurer (via email)
Theresa Spehar, Township Administrative Assistant (via email)

Jack Wuerstle, Esq. (via email)

County Central, LLC (via email)

Lenape Valley Engineering (via email)



DISTRICT CLASSIFICATION: "PC-1" - PLANNED COMMERCIAL 1 DISTRICT USE: E20 MINI-STORAGE, TRIPLEX, GB COMMERCIAL / INDUSTRIAL CRAFTS

REQUIREMENT	REQUIRED	EXISTING	PROPOSED
MINIMUM LOT AREA:	20,000 S.F.	196,030 S.F. 147 FT.	192,298 S. 147 FT.
MINIMUM LOT WIDTH @ BUILDING LI FRONT YARD RESTRICTION:	NE: 100 FT. 50 FT.	147 FT. 13 FT.(2)	13 FT.(2)
SIDE YARD RESTRICTION (EACH):	15 FT.	1 FT.(2)	1 FT.(2)
REAR YARD RESTRICTION: MAXIMUM BUILDING HEIGHT:	50 FT. 35 FT.	1,132 FT. <35 FT.	170 FT. <35 FT.
MAXIMUM IMPERVIOUS COVERAGE:	70%	9.9%	60.1%

(1) VARIANCE REQUIRED (2) EXISTING NON-CONFORMING

EQUIREMENTS FOR MINI-STORAGE MAXIMUM BUILDING COVERAGE: BUILDING SPACEING: MAXIMUM BUILDING SIZE: 30% 26 FT. 6,000 S.F.

NOTE — EXISTING DWELLING IS A RESIDENTIAL TRIPLEX
NOTE — EXISTING GARAGE SHALL BE A GB COMMERCIAL / INDUSTRIAL
CRAFTS USE

#### BUFFER REQUIREMENTS

FOR E20 USE — THE STORAGE FACILITIES COMPLEX SHALL BE SURROUND BY A FENCE AT LEAST 8 FEET IN HEIGHT OF A TYPE APPROVED BY THE TOWNSHIP.

A TOTAL MSUAL BUFFER SHALL BE PROVIDED IN ACCORDANCE WITH 160-33.

#### VARIANCES & SPECIAL EXCEPTION

THE FOLLOWING VARIANCES WERE GRANTED BY THE HILLTOWN TOWNSHIP ZONING HEARING BOARD AT THE FEBRUARY 2, 2023 PUBLIC HEARING:

ZO SECTION 160-23.E(20)(c) — A VARIANCE WAS GRANTED TO ALLOW THE OUTER W OF THE PROPOSED BUILDINGS TO SUFFICE THE 8 FOOT HIGH FENCING REQUIREMENT. ZO SECTION 160-28(C) — A VARIANCE WAS GRANTED TO PERMIT MORE THAN 60% FOREST DISTURBANCE.

CONDITIONS OF APPROVAL: THE PROPOSED CONSTRUCTION SHALL BE DONE IN ACCORDANCE WITH APPLICATION PLANS, EXHIBIT A-4, B-7 AND TESTIMONY PRESENTED AT THE HEARING.

3. APPLICANT SHALL COMPLY WITH ALL OTHER TOWNSHIP, COUNTY, AND STATE LAWS REGULATIONS WITH RESPECT TO CONSTRUCTION AND USE.

SEE MARCH 20, 2023 WRITTEN ZONING HEARING BOARD DECISION

#### SITE CAPACITY CALCULATIONS

C-1 - COMMERCIAL DISTRICT

PROPOSED USE: E-20 MINI-STORAGE

1.0 BASE SITE AREA TOTAL SITE AREA WITH IN LI:
LAND WHICH IS NOT CONTIGUOUS:
PREVIOUSLY RESERVED LAND:
LAND ZONED FOR ANOTHER USE:
LAND WITHIN UTILITY EASEMENTS
OR EXISTING ULT. ROAD RIGHT OF WAY: - 0.09 Ac. 4.41 Ac. BASE SITE AREA: 2.0 IMPERVIOUS SURFACE RATIO

TOTAL IMPERVIOUS AREA:
IMPERVIOUS SURFACE RATIO:
PERMITTED IMPERVIOUS SURFACE RATIO: ENVIRONMENTAL PERFORMANCE STANDARDS: RESOURCE | RESQUARCE | FLOODPLAINS/WATER COURSES | 1.00 |
LAKES OR PONDS | 1.00 |
WETLANDS | 1.00 |
STEEP SLOPES (1-25%) | 0.85 |
STEEP SLOPES (15-25%) | 0.70 |
STEEP SLOPES (8-15%) | 0.60 |
WOODLANDS | 0.60 |

104214 S.F. OR 2.39 Ac





#### PARKING CALCULATIONS

EXISTING USE: GR COMMERCIAL OR INDUSTRIAL CRAFTS

OSED GROSS FLOOR AREA: 2,331 S.F. IRED PARKING SPACES (1 SPACE PER 500 S.F.) = 4.7 SPACES

FXISTING USE: RESIDENITAL TRI PLEX (MULTIPLEX)

TOTAL REQUIRED SPACES: 12.2 SPACES TOTAL SPACES PROVIDED: 15 SPACES

#### TAX PARCEL INFORMATION

SUBJECT TRACT MAY BE IDENTIFIED BY BUCKS COUNTY TAX INFORMATION AS FOLLOWS:

HILLTOWN TOWNSHIP

RECORDED DEED DATA IS AS FOLLOWS:

#### GENERAL NOTES

. TITLE LINE AND TOPOGRAPHICAL INFORMATION WAS TAKEN FROM DEEDS AND PLANS F RECORD AND A SURVEY COMPLETED IN OCTOBER 2022, BY BRIAN K. PATTERSON,

LEVATION DATUM - NAVD 1988

. ALL CONSTRUCTION SHALL CONFORM TO THE TOWNSHIP STANDARDS AND PECIFICATIONS AS APPLICABLE.

5. CONCRETE MONUMENTS SHALL BE SET AS SHOWN ON PLANS.

BOUT HAWARD GORGANION AT THE TIME OF THE STEE ONTO PUBLIC CARTINAL SHADLE IMMEDIATELY REMOVED BY BROOMING AND/OR MECHANICAL MEAGS TO SATIFFACTION OF THE TOWNSHIP. USE OF A BEQUICE BLUCET TO SCAMER ROAD SATIFFACTION OF THE TOWNSHIP. USE OF A BEQUICE BLUCET TO SCAMER ROAD HAZARDOUS CONDITIONS, ROADWAY SUFFACE SHALL BE MINEDIATELY PRESSURE WASHED TO REMOVE CONDITION. ALL SEDMENT LADEN WATER MUST BE FILERED MANOR SAISS ACTION TO THE BLUCKS COUNTY CONSESSIVE WASHED TO REMOVE CONDITION OF THE STATE OF THE BLUCKS COUNTY CONSESSIVE TO THE BLUCKS COUNTY COUNTY COUNTY TO THE BLUCKS COUNTY COUNTY TO THE BLUCKS COUNTY COUNTY COUNTY TO THE BLU

SHEETS 2 THROUGH 18 INCLUSIVE, ON RECORD AT THE TOWNSHIP, SHALL BE INSIDERED A PART OF THE APPROVED FINAL PLAN AS IF RECORDED WITH SAME (SFF

STEEL INVESTIGATION AND A THE STORMARTE FACILITIES AS SHOWN IN THIS PLAN ARE A BASIC AND PERPETUAL. PART OF THE STORM DRANNACE SYSTEM OF THE TOWNSHIP OF HILLTOWN, AND AS SUCH ARE TO BE PROTECTIED AND PRESERVED IN ACCORDINACE WITH THE APPROVED CONSTRUCTION PLAN BY THE PROPERTY OWNER. THE PROPERTY OWNER SHALL OWN AN MAINTAIN THE STORMARTE FACILITIES IN ACCORDINACE WITH THE APPROVED POST CONSTRUCTION STORMARTE MANAGEMENT PLAN AN IN ACCORDANCE WITH THE STORMARTER FACILITIES MAINTENANCE AND INNETTIGEN ACRESTMENT.

10. TOPSOIL SHALL BE REPLACED TO A MINIMUM DEPTH OF EIGHT (8) INCHES OR TO THE DEPTH ENCOUNTERED ON THE SITE (WHICHEVER IS GREATER) AND NO TOPSOIL SHALL BE REMOVED FROM THE SITE WHITOUT APPROVAL OF THE TOWNSHIP.

2. THE SITE LIGHTING IS PROPOSED TO BE ILLUMINATED ALL NIGHT FOR SECURITY.

ZO SECTION 160–23.E(20)(f) — AN OFFICE AND RESIDENCE IS PERMITTED AS AN ACCESSORY USE TO PROVIDE FOR A FULL-TIME CARETAKER. NO RESIDENCE IS PROPOSED.

#### ENGINEER'S CERTIFICATION

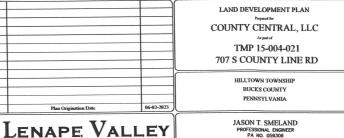
I, JASON T. SMELAND, P.E., DO HEREBY CERTIFY TO THE BEST OF MY KNOWLEDGE, INFORMATION AND BELIEF THAT THE INFORMATION CONTAINED IN THE ACCOMPANYING PLANS, SPECIFICATIONS AND REPORTS HAVE BEEN PREPARED IN ACCORDANCE WITH ACCEPTED ENGINEERING PRACTICE.

(REGISTRATION NUMBER 059306)

#### SURVEYOR'S CERTIFICATION

I, BRIAM K. PATERSON, P.L.S., HEREBY CERTIFY THAT THIS PLAN REPRESENTS A SURVEY MADE BY ME OR UNDER MY SUPERVISION AND THAT THE MONUMENTATION SHOWN HEREON EXISTS AS LOCATED, AND THAT ALL DIMENSIONAL AND GEODETIC DETAILS A

BRIAN K. PATERSON, P.L.S.

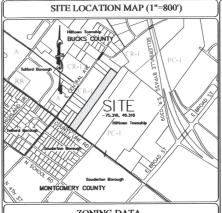


LENAPE VALLEY ENGINEERING Civil Engineering . Subdivision . Land Developmen

GRAPHIC SCALE DRAWING SCALE

1"=20' J.T.S. DRAFTED BY PROJECT NUMBER J.T.S.

2476



DISTRICT CLASSIFICATION: "PC-1" - PLANNED COMMERCIAL 1 DISTRICT USE: E20 MINI-STORAGE, TRIPLEX, G8 COMMERCIAL / INDUSTRIAL CRAFTS

REQUIREMENT	REQUIRED	EXISTING	PROPOSED
MINIMUM LOT AREA: 2	0,000 S.F.	196,030 S.F.	192,298 S.F
MINIMUM LOT WIDTH @ BUILDING LINE	100 FT.	147 FT.	147 FT.
FRONT YARD RESTRICTION:	50 FT.	13 FT.(2)	13 FT.(2)
SIDE YARD RESTRICTION (EACH):	15 FT.	1 FT.(2)	1 FT.(2)
REAR YARD RESTRICTION:	50 FT.	1,132 FT.	294 FT.
MAXIMUM BUILDING HEIGHT:	35 FT.	<35 FT.	<35 FT.
MAXIMUM IMPERVIOUS COVERAGE:	70%	9.9%	50%
(1) VARIANCE REQU	IRED (2) EXISTING	NON-CONFORMING	

REQUIREMENTS FOR MINI-STORAGE		
MAXIMUM BUILDING COVERAGE: AISLE WIDTH:	30%	23.7% 26 FT
MAXIMUM BUILDING SIZE: 6,	26 FT. ,000 S.F.	6,000 S.F.
	IO A DECIDENTAL TOIDLEY	1

NOTE - EXISTING GARAGE SHALL BE A GB COMMERCIAL / INDUSTRIAL CRAFTS USE

#### BUFFER REQUIREMENTS

FOR E20 USE — THE STORAGE FACILITIES COMPLEX SHALL BE SURROUND BY A FEN-AT LEAST 8 FEET IN HEIGHT OF A TYPE APPROVED BY THE TOWNSHIP.

A TOTAL VISUAL BUFFER SHALL BE PROVIDED IN ACCORDANCE WITH 160-33. TYPE OF BUFFER PROMDED - TYPE 4 (1 EVERGREEN PER 20 FEET AND 1 SHRUB PE 5 FEET). BUFFER SHALL BE WIDE ENOUGH TO ACCOMIDATE THE FENCE AND PLANTINGS.

#### VARIANCES GRANTED

THE FOLLOWING VARIANCES WERE CRANTED BY THE HILLTOWN TOWNSHIP ZONING HEARING BOARD AT THE FEBRUARY 2, 2023 PUBLIC HEARING:

ZO SECTION 160-23.E(20)(c) — A VARIANCE WAS GRANTED TO ALLOW THE OUTER OF THE PROPOSED BUILDINGS TO SUFFICE THE 8 FOOT HIGH FENCING REQUIREMENT ZO SECTION 160-28(C) - A VARIANCE WAS GRANTED TO PERMIT MORE THAN 60% FOREST DISTURBANCE.

THE PROPOSED CONSTRUCTION SHALL BE DONE IN ACCORDANCE WITH APPLICATION PLANS, EXHIBIT A-4, B-7 AND TESTIMONY PRESENTED AT THE HEARING.

APPLICANT SHALL COMPLY WITH ALL OTHER TOWNSHIP, COUNTY, AND STATE LAWS REGULATIONS WITH RESPECT TO CONSTRUCTION AND USE.

SEE MARCH 20, 2023 WRITTEN ZONING HEARING BOARD DECISION

#### SITE CAPACITY CALCULATIONS

OBTAINED FROM THE HILLTOWN TOWNSHIP ZONING ORDINANCE, AS AMENDED REFERENCE ARTICLE V, SECTION 125. C-1 - COMMERCIAL DISTRICT PROPOSED USE: E-20 MINI-STORAGE

CONDITIONS OF APPROVAL:

I.U BASE SITE AREA	
TOTAL SITE AREA WITH IN LI: LAND WHICH IS NOT CONTIGUOUS: PREVIOUSLY RESERVED LAND: LAND ZONED FOR ANOTHER USE: LAND WITHIN UTILITY EASEMENTS	4.50 Ac. - 0 Ac. - 0 Ac. - 0 Ac.
OR EXISTING ULT. ROAD RIGHT OF WAY:	- 0.09 Ac.
BASE SITE AREA:	4.41 Ac.
2.0 IMPERVIOUS SURFACE RATIO	
EX. BUILDINGS: PROP. BUILDINGS: DRIVEWAYS/PARKING LOTS: SIDEWALKS/OTHER:	3,519 S.F. 42,000 S.F. 51,800 S.F. 649 S.F.
TOTAL IMPERVIOUS AREA: IMPERVIOUS SURFACE RATIO: PERMITTED IMPERVIOUS SURFACE RATIO:	96,408 S.F. OR 2.21 0.50 0.70

NVIKUNMENTAL PERFORMANCE	STANDARDS.	LAN	D IN	REQUIRED	DESCRIBE
ESOURCE PROTE	CTION RATIO			PROTECTI	
LOODPLAINS/WATER COURSES	1.00	0	Ac.	0	Ac.
AKES OR PONDS	1.00	0	Ac.	0	Ac.
VETLANDS	1.00	0	Ac.		Ac.
TEEP SLOPES (>25%)	0.85		Ac.		Ac.
TEEP SLOPES (15-25%)	0.70	0	Ac.	0	Ac.
TEEP SLOPES (8-15%)	0.60		Ac.		Ac.
WOODLANDS	0.60	2.87	Ac.	1.72	Ac.





#### GENERAL NOTES

TITLE LINE AND TOPOGRAPHICAL INFORMATION WAS TAKEN FROM DEEDS AND PLANS OF CORD AND A SURVEY COMPLETED IN OCTOBER 2022, BY BRIAN K. PATTERSON, P.L.S. 2. BEARING BASIS FOR THE BOUNDARY RETRACEMENT SURVEY HAS BEEN REFERENCED TO (ADB3 PA STATE PLANE COORDINATES SYSTEM. (SOUTH ZONE). VATION DATUM - NAVD 1988

CONCRETE MONUMENTS SHALL BE SET AS SHOWN ON PLANS.

4. THE FOLLOWING REQUIREMENTS SHALL APPLY TO THE MINI-STORAGE USE:

#### TAX PARCEL INFORMATION

SUBJECT TRACT MAY BE IDENTIFIED BY BUCKS COUNTY TAX INFORMATION AS FOLLOWS:

HILLTOWN TOWNSHIP

RECORDED DEED DATA IS AS FOLLOWS:

AS RECORDED IN THE OFFICE FOR THE RECORDING OF DEEDS, ETC., IN AND FOR THE COUNTY OF BUCKS AT DOYLESTOWN PENNSYLVANIA

PERNISTI VARIA

PARCEL NO. INSTRUMENT NO. RECORD OWNER

15-004-021 2021042201 COUNTY CENTRAL, LLC
2406 UPPER RIDGE RD
PERRIODEN/MLE, PA 18074

#### PARKING CALCULATIONS

EXISTING USE: G8 COMMERCIAL OR INDUSTRIAL CRAFTS


THREE OFF-STREET PARKING SPACES FOR EACH FOUR EMPLOYEES ON THE LARGEST SHIFT, OR ONE OFF-STREET PARKING SPACE FOR EVERY 500 SQUARE FEET OF GROSS FLOOR AREA, WHICHEVER IS GREATER, PLUS ON SPACE FOR EACH COMPANY VEHICLE NORMALLY STORED ON THE PREMISES.

PROPOSED GROSS FLOOR AREA: 2,331 S.F. REQUIRED PARKING SPACES (1 SPACE PER 500 S.F.) = 4.7 SPACES

EXISTING USE: RESIDENITAL TRI PLEX (MULTIPLEX)

TWO SPACES PER UNIT PLUS SPILLOVER PARKING - 1/2 SPACES PER UNI

TOTAL REQUIRED SPACES: 12.2 SPACES TOTAL SPACES PROVIDED: 13 SPACES



ENGINEERING

Civil Engineering • Subdivision • Land Developmen

P.O. Box 74, Chalfont, Pennsylvania 18914 Tel (215) 622-1414 Fax (267) 308-0524

LAND DEVELOPMENT PLAN COUNTY CENTRAL, LLC TMP 15-004-021 707 S COUNTY LINE RD HILLTOWN TOWNSHIP BUCKS COUNTY

JASON T. SMELAND

GRAPHIC SCALE DRAWING SCALE 1"=40' J.T.S. J.T.S. 2476

# ENGINEERIN9 REPORT

## WYNN ASSOCIATES, INC.

#### MUNICIPAL ENGINEERING SERVICES

(215) 536·7336 • FAX (215) 536·5361 211 West Broad Street • Quakertown • PA • 18951

June 18, 2024

Caleb Torrice, Chairperson (via email) Jim Groff, Vice Chairperson (via email) Joe Metzinger, Supervisor (via email) Hilltown Township Board of Supervisors 13 W. Creamery Road, PO Box 260 Hilltown, PA 18927

Subject: June 24, 2024 Board of Supervisors Meeting

Planning/Engineering Agenda Items

File No. 03-000

Dear Supervisors,

The following item is included under the Planning portion of your agenda:

<u>County Central Mini Storage Land Development</u> – The original proposal to develop the site for a mini storage facility received conditional final approval from the Township on February 26, 2024. Subsequently, the applicant proposes to modify the layout of buildings to improve the marketability of the mini storage facility based on current market trends for this type of use. A revised final plan showing the new building layout was submitted for review on May 20, 2024. At their meeting held on June 17, 2024, the Planning Commission recommended approval of the revised final land development plan, conditioned upon completion of items contained within engineering review correspondence dated May 24, 2024 (copy enclosed); and the turnaround area in the rear of the site (identified as being partially constructed in stone) being paved to accommodate truck turning movements. The applicant indicated that all items contained in the May 24, 2024 engineering review are "will comply".

The following item is included under the **Engineering portion** of your agenda:

Amended MS4 Stormwater Plan – This matter is on your agenda for consideration of adopting an amended Pollution Reduction Plan/Total Maximum Daily Load (PRP/TMDL) as part of the MS4 program required by PADEP. The plan amendment, if approved, will permit the Township to complete alternative stormwater improvement projects that were not contained in the original PRP/TMDL plan that received approval in 2019. The draft plan was advertised in The Intelligencer on May 15, 2024; and the public was given 30 days (until June 16, 2024) to provide written comments on the proposed amended plan. No written comments were received by the Township. Before voting on a motion to approve the plan, the Board should solicit public comment from anyone in attendance.

If you have any questions, please do not hesitate to contact me.

Very truly yours,

Timodula Falmi

Timothy Fulmer, P.E. Township Engineer

TAF Enclosure

Marianne Egan, Assistant Secretary/Treasurer (via email)
Theresa Spehar, Township Administrative Assistant (via email)
Jack Wuerstle, Esq. (via email)

# UNFINISHED BUSINESS



Max Performance 1513 N Broad St, Suite 150 Lansdale, PA 19446 844-629-7373

June 6, 2024

RE: Hilltown Township Board of Supervisors Meeting Review Letter

To Hilltown Township Board of Supervisors and the community,

After hearing some of the concerns from the community on our proposed project, I wanted to directly address some of the concerns. I don't think this past meeting was the time nor place to dive deeper into engagement as the meeting was running late as it was and honestly was not sure if it was even offered.

Anthony Hibbeln (Gorski Engineering) and myself stayed for the remainder of the meeting, with the exception of the last public comment which was made in reference to the 309 connector. After I was approached by Ms. Beck and several other residents concerned with the project, we decided to stay in the back of the board room and listen to some concerns that the local residents had. I have also gone thru the podcast a number of times to make sure I heard and understood the concerns.

I'd like to address specific issues or concerns that were raised at the meeting so you, and the community, can better understand our operation and its limited impact on the surrounding area.

#### 1. Traffic and Safety

- a. Minimal impact will be made either at the intersection at Bethlehem Pike and surrounding roads
- b. UPS and FedEx pickups daily I'm sure they are picking up or delivering packages daily on these streets anyways.
- c. Amazon We rarely order from amazon for business. Perhaps 1x month. Again, I'm sure people around the area are already purchasing from Amazon daily so this should not affect or increase delivery truck traffic.
- d. Heavy truck We maybe get (1) 18-wheeler on our site per month... if that. We get box truck deliveries maybe 2x month. We would accept a condition to limit outgoing truck traffic from using Devonshire Way with signage placed on our property.
- e. Trash Trucks We are currently on a EOW schedule with both trash and recycling.
- f. With regards to the safety of the intersection, again I feel our impact will be minimal. I currently have only 11 Full-Time employees that drive to and from work every day (I even have multiple carpooling). The remainder of staff is Part-Time, remote and summer/after school help.

#### 2. What if the business grows? What if it fails?

- a. We have been steadily growing in both revenue and profit for the past several years.
- b. We are a family-owned business since 1983, supporting workers with previous locations in Harleysville, North Wales, Hatfield and now Lansdale.



Max Performance 1513 N Broad St, Suite 150 Lansdale, PA 19446 844-629-7373

- c. Our current rough estimate of cubic feet of storage space approx. 136k
- d. Our projected estimate of storage at 18k sq ft and 24ft clear height approx. 396k
- e. The business has been able to weather the 2008 recession as well as the 2020 Covid pandemic. We are confident we will be able to weather future economic changes as well.

#### 3. What our business looks like on Google Maps

- a. We are currently a tenant in a demised industrial building sharing with several other tenants and surrounding businesses.
- b. See attached aerial view of the property showing the space Max Performance accounts for.

#### 4. "Just find an industrial park"

- a. After 40 years of leasing buildings, we finally have the funds necessary AND the commitment to a consistent business plan and model.
- b. Commercial real estate market is currently saturated with high rate leases and minimal buildings for sale on the market…let alone in my desired size requirement and location.
- c. I was raised in Telford. My family still lives in Telford. It is a great central location for my staff and my family.

I'm sure there may be more concerns that come up thru the land development process, but I just wanted to highlight some of what seemed to be the more pressing concerns from the community about the concept sketch process. I am more than happy to discuss more with the board and the residents to come to a mutual understanding that Max Performance would have minimal impact to traffic, as well as to the safety concerns of the community.

This particular building lot is subject to many Township zoning ordinance restrictions due to its shape and frontage on three different roads. We are not looking for any variances and are willing to abide by the Township codes as applied to this property. We comply with the zoning approved use for the property. This property has been vacant, undeveloped land for xx years.

Our ultimate goal obviously is to find a location that we can call home for years and years to come. I am a young, driven, determined entrepreneur and I have no plans to do anything else anytime soon. I am not going anywhere. My goal over the next few months would be to share more information about my company, my staff and my operation to prove that this proposed plan is the best option for the community, considering the other options put forth previously and potentially more moving forward.

I thank you for your time regarding this matter and look forward to further discussing.

Eric Casperson President, Max Performance



Max Performance 1513 N Broad St, Suite 150 Lansdale, PA 19446 844-629-7373



# NEW BUSINESS

# Grand View Health Medic 151

June 24, 2024





# 40 Years of Service

- 9-1-1 Response
- Medical Transport
- Paratransit Van
- Primary 9-1-1 Coverage
  - East Rockhill Twsp.
  - West Rockhill Twsp.
  - Perkasie Borough
  - Hilltown Twsp. (partial)



# **Staffing**

# 9-1-1 Service:

- 24/7/365 Minimum of 1 ALS Unit
- In service goal = 95%

# Medical Transport:

- BLS Unit
- Monday and Tuesday 11AM 11PM
- Additional coverage as staffing permits

# Paratransit Van:

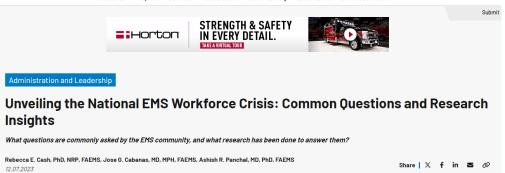
- Weekdays 7AM 7PM
- Weekends as staffing permits





JENS STATES

About Us \* Topics \* Sections \* JEMS Events JEMS Training Career Center EMS Product Center



# Unveiling the National EMS Workforce Crisis: Common Questions and Research Insights

What questions are commonly asked by the EMS community, and what research has been done to answer them?

Rebecca E. Cash, PhD, NRP, FAEMS, Jose G. Cabanas, MD, MPH, FAEMS, Ashish R. Panchal, MD, PhD, FAEMS 12.07.2023





HEALTH CARE EDUCATION ENVIRONMENT SOCIETY CRIMINAL JUSTICE ELECTION 2024

HEALTH LABOR

# States Strive to Reverse Shortage of Paramedics, EMTs

BY: MARSHA MERCER - FEBRUARY 6, 2023 12:00 AM





ADVOCACY

MEMBERSHIP

EDUCATION & EVENTS

COST COLLECTION

WORKE



# Congressional Letter on the EMS Workforce Shortage

WRITTEN BY AAA STAFF ON OCTOBER 4, 2021. POSTED IN EXECUTIVE, HUMAN RESOURCES, LEGISLATIVE, RECRUITMENT & RETENTION,

October 1, 2021

The Honorable Nancy Pelosi

Speaker of the House

U.S. House of Representatives

Washington, DC 20515

The Honorable Kevin McCarthy

Minority Leader

U.S. House of Representatives

Washington, DC 20515

The Honorable Charles Schumer

Majority Leader

United States Senate

Washington, DC 20510

The Honorable Mitch McConnell

Minority Leader

United States Senate

Washington, DC 20510

# EMS services warn of 'crippling labor shortage' undermining 911 system

"We're not bleeding any longer – we're hemorrhaging," one ambulance service operator said of a decadelong worker shortage exacerbated by the pandemic.

### Medic 151: Our 1-Year Journey

- June 2023: Increased pay rates
- July 2023: Initiated weekend program to expand weekend coverage
- September 2023: Dedicated 1 ALS vehicle to 9-1-1 coverage 24/7
- April 2024: Signed student affiliation agreements with the George E.
   Moerkirk Emergency Medicine Institute (EMI) and Montgomery County
   Community College (MCCC) to help train new paramedics
- April 2024: Partnered with Acute Care Medical Transport, Inc.
- June 2024: Evaluating pay rates; considering retention and sign-on bonuses



2024			Ç	)3					Q	4		
	Janu	ary*	Febr	ruary	Ma	rch	Ap	ril	M	ay	Ju	ine
% In Service	Cyberattack		97	7%	98	3%	98	3%	95	5%		
9-1-1 Calls			2	74	2	47	2	84	29	93		
				Co	verag	е						
	Given	Received	Given	Received	Given	Received	Given	Received	Given	Received	Given	Received
369 - Upper Perk	-	-	2	_	-	_	-	_		2		
141 - Upper Bucks	-	-	-	_	1	-	-	1				
124 - Plumbsteadville			-	1	ı	-	-	1	1			
108 - St. Luke's			35	19	28	12	44	12	36	12		
345 - VMSC			18	15	15	10	7	19	24	17		
125 - Central Bucks			-	-	-	-	1	-		1		
134 - ChalBrit			1	22	1	9	4	8	1	11		
Total			56	57	44	31	56	41	62	43		
				7	Totals							
9-1-1 Dispatches Covered by Medic 151			2:	17	2	16	24	43	25	50		
% of Total 9-1-1 Calls Covered by Medic 151			79	9%	87	7%	86	6%	85	5%		
*Bucks County Data impacted by Cy	berattack											

		Hillto									
		Addressed by Reason for Cover									
2024	9-1-1 Calls	M151	Covered by other EMS	On 9-1-1	Out of Service	% In Service					
February	52	30	12	8	4	97%					
March	32	27	5	3	2	98%					
April	35	32	3	2	1	98%					
May	33	26	2	95%							
Totals	152	115	27	18	9	97%					

# IMAGE*TREND*°

		Avera	Hi	iltown Cov	ary Repor		
		Avg Unit Notified to Enroute in	Avg Unit Enroute to Arrived	Avg Unit Arrived on Scene	Avg Unit Left Scene to	Avg Patient Arrived at Destination to Patient Transfer of	Avg Patient Arrived at Destination to Unit Back
GVH GRAND VIEW HEA	AVG.	Minutes	at Scene	to Left Scene 19.45	Arrived at Dest 26.23	Care 4.96	in Service 14.78

# **Parting Thoughts...**

- Grand View Health remains committed to serving our Community.
- We are not looking to expand our EMS "territory."
- We want the person in distress to receive care as quickly and safely as possible.



#### H&K GROUP, INC.

DIVERSIFIED STRENGTH... FROM THE GROUND UP!

P.O. Box 196 2052 Lucon Road Skippack, PA 19474 Phone: (610) 584-8500 Fax: (610) 584-5432 www.hkgroup.com

June 20, 2024

Hilltown Township 13 West Creamery Road P.O. Box 260 Hilltown, PA 18927

Attn: Board of Supervisors

c/o Theresa Spehar, Administrative Assistant/Website Coordinator

Re: Request for Extension of Hours of Operation

Rahns Construction Materials Co. - Concrete Batch Plant

Chalfont Quarry & Asphalt – Asphalt Batch Plant Chalfont Quarry & Asphalt – Crushing Plant

Naceville Materials, Joint Venture Hilltown Township, Bucks County

#### Dear Members of the Board:

Review of pending and ongoing project schedules and customer orders show the continued need to have occasional nighttime operating hours at the concrete batch plant and asphalt batch plant at the Chalfont Quarry & Asphalt facility. Based upon paving and concrete pouring requirements and/or job requirements which may be dictated by the Turnpike Commission, PennDOT and/or private customers it may be necessary to operate either plant during hours which are outside those outlined by the Agreement, i.e. 6:30 AM to 6:30 PM.

In addition, at this time, demand for materials is also requiring the need to operate the crushing plant outside of normal operating hours in order to meet supply requirements for asphalt, concrete and stone orders.

As a result, please accept this correspondence as formal request for approval for extended hours of operation for our concrete batch plant, asphalt batch plant and crushing plant at Chalfont Quarry & Asphalt, as follows:

- Approval to allow the concrete batch plant, asphalt batch plant and crushing plant at Chalfont Quarry & Asphalt to operate between the hours of 6:30 PM and 6:30 AM, Monday through Saturday, between July 1, 2024 and July 31, 2024. Please note that this request excludes Holidays.

During the month of May, 2024, the crushing plants (secondary and tertiary) did not operate outside of normal business hours. The asphalt plant operated on ten (10) occasions outside of normal business hours (before 6:30 AM). The concrete plant did not operate outside of normal business hours.

Members of the Board, if you have any questions regarding this request, please do not hesitate to contact me directly at (610) 222-3515 (office) or (484) 576-0210 (cellular). Thanks again for your continued assistance.

Sincerely,

H&K GROUP, INC.

Scott S. Drumbore, P.E.

Mgr., Engineering & Environmental Services Division

Month

Н&	K Materials				In	put			
B-003E	Startup Shutdowr	Oper.	Tons	Rap Used	Burner	Burner	AC	Sold BH	Disposed
May	Time Time	Hours	Produced	in Tons	Fuel	Fuel	Fuel	Baghouse	BH Dust
Day	am-pm am-pm				WDLF	LPG			
1	5:05:50AM3:02:48PM	9.95	1,830	449		2146		42.36	20
2	5:09:01 AM3:07:41 PM	9.98	1,523	366		1,732		36.15	20
3	7:17:19AM2:34:03PM	7.28	872	210		1,094		9.58	60
4									
5									
6	7:52:15AM2:46:53PM	6.91	576	135		623		7.41	40
7	6:57:13AM1:51:10PM	6.90	505	118		614		6.23	0
8									
9	5:09:18AM2:58:30PM	9.82	1,993	491		2,207		51.91	0
10	22								
11									
12									
13	6:53:46AM2:23:18PM	7.49	1,336	332		1,503		38.58	0
14	5:06:44AM3:01:44PM	9.92	1,746	430		1,924		45.1	0
15	4:41:10AM3:23:01PM	10.70	1,665	249		1,863		44.25	0
16									
17	5:18:33AM3:02:12PM	9.73	1,041	159		1,123		26.05	0
18									
19									
20	6:50:31 AM2:58:05 PM	8.13	1,656	410		1,847		45.91	0
21	5:46:44AM3:01:34PM	9.25	1,429	294		1,603		32.89	0
22	4:32:52AM3:46:51PM	11.23	2,397	595		2,512		61.3	0
23	6:50:52AM1:58:29PM	7.13	1,088	269		1,245		24.7	60
24	6:54:51AM2:02:35PM	7.13	867	213		1,011		16.81	60
25									
26									
27									
28	6:39:22AM2:14:42PM	7.59	294	72		325		6.76	0
29	5:08:49AM2:08:10PM	8.99	1,398	346		1,542		35.79	0
30	7:52:45AM2:16:02PM	6.39	1,222	306		1,368		35.18	0
31	5:12:40AM2:39:26PM	9.45	1,400	348		1,532		37.54	0
Totals		163.97	24,840	5,795		27,814	0	605	260

DATE	Ma	ay 1, 202	24					A115	THORIZED				
WEATHER		Sun							GNATURE		Mark	Lane	
JOB#	B-51	0M	_	LOCATION		<b>H&amp;K Materials</b>							
SALES_		1,648.34											
			PRIMA	RY						TERTIARY	,		_
PRIMARY TOTAL TO	NS CRUSHED	1,875	TPH	268	TPH GOAL	400	SECONDARY	TOTAL TONS CRUSHED			156.667	TPH GOAL	
PRE TIME	START TIME	6:00 AM	STOP TIME	7:00 AM	TOTAL	1	PRE TIME	START TIME	6:00 AM	STGP TIME	7:00 AM	7 <i>0</i> 7AL	
RACE/GOAL	START TIME	7:00 AM	STOP TIME	4:00 PM	TOTAL	9	RACE/GOAL	START TIME	7:00 AM	STGP TIME	4:00 PM	7 <i>0</i> 7.4L	
BLAS	T DOWN TIME		DOWN TIME	2	ROCK JAI	M DOWN TIME		DOWN TIME	1.5	SU	IRGE TUNNEL F	EEDER JAMS	
ACT. PROD	OCTION TIME			7			ACT. PROD	OUCTION TIME			7 1/2		
POST TIME	START TIME	4:00 PM	STOP TIME	5:00 PM	TOTAL	1	POST TIME	START TIME	4:00 PM	STGP TIME	5:00 PM	TOTAL	
DAILY MSHA INSPE	CTION DONE?	YES	o NO	TC	TAL HRS.	11					TO	TAL HRS.	1
		ad to replace	PRIMARY I.e. two bad roller		ne belt that wer	re found in the morning.	Down to clea	ar tunnel throu		<i>rtiary issu</i> y.	VES		
vn to clear incline tail		ad to replace			ne belt that wer	re found in the morning.	Down to clea	ar tunnel throu			IES .		
vn to clear incline tail ining straight hammer Primary Scale	rock. 1,87	· '5	two bad roller	racks on the incli			)'s 33	5	gh out the da	y. crete Sand			
vn to clear incline tail nning straight hammer Primary Scale_ 2A_	rock. 1,87	75	two bad roller 467's 57's	racks on the incli		1/	33 4"	5	gh out the da Con W	y. crete Sand			
vn to clear incline tail uning straight hammer Primary Scale _ 2A _ Surge Tunnel _	rock. 1,87	75	467's _ 57's _ 67's _	racks on the incli		1/ 1/	33 4"	5	gh out the da Con W	y. crete Sand			
vn to clear incline tail nning straight hammer Primary Scale_ 2A_	rock. 1,87	75	467's _ 57's _ 67's _	racks on the incli		1/	33 4"	5	gh out the da Con W	y. crete Sand			
vn to clear incline tail ining straight hammer Primary Scale _ 2A _ Surge Tunnel _ Tertiary Tunnel _	rock. 1,87	75	467's _ 57's _ 67's _	racks on the incli		1/ 1/	33 4"	5	gh out the da Con W	y. crete Sand /ashed 57's			
vn to clear incline tail uning straight hammer Primary Scale _ 2A _ Surge Tunnel _	rock. 1,87	75	467's _ 57's _ 67's _ 7's _ TONS PER	racks on the incli	I	{ 1/ 10 Processed/Washed 10	33 4"	5	gh out the da Con W	y. crete Sand			
vn to clear incline tail uning straight hammer Primary Scale_ 2A_ Surge Tunnel_ Tertiary Tunnel_	rock. 1,87	75	467's _ 57's _ 67's _ 7's _ TONS PER	racks on the incli	I	{ 1/ 10 Processed/Washed 10	33 4"	5	gh out the da Con W	y. crete Sand /ashed 57's			
Primary Scale  2A  Surge Tunnel  Tertiary Tunnel  JOB #  NUMBER	1,87	75	467's _ 57's _ 67's _ 7's _ TONS PER BUCKET _ STOP TIME _	racks on the incli	PO TONNAGE 767AL	1/ 10 Processed/Washed 10 RTABLE PRODUCTI	9's 33 4" 9's ON	5 SURMENTS	gh out the da  Con  W  START:	y. crete Sand /ashed 57's	SPECIFICS		
wn to clear incline tail ining straight hammer  Primary Scale _	1,87 1,17	75	467's 57's 67's 7's 7's 7's 7's 7's 7's 7's 7's 7's	racks on the incli	PO TONNAGE 767AL	1/ 10 Processed/Washed 10 RTABLE PRODUCTI	ON  BAR MEA	5 SURMENTS	gh out the da  Con  W  START:	y. crete Sand ashed 57's	SPECIFICS FINISH:		
vin to clear incline tail ining straight hammer  Primary Scale _	1,87 1,17 OF BUCKETS START TIME START TIME	75	467's _ 57's _ 67's _ 7's _ TONS PER BUCKET _ STOP TIME _	racks on the incli	PO TONNAGE 767AL	1/ 10 Processed/Washed 10 RTABLE PRODUCTI	ON  BAR MEA	5 SURMENTS	gh out the da  Con  W  START:	y. crete Sand ashed 57's	SPECIFICS FINISH:		
vin to clear incline tail ining straight hammer  Primary Scale _	1,87  1,17  OF BUCKETS  START TIME  START TIME	75	467's 57's 67's 7's 7's 57's 57's 57's 57's 57's 57'	racks on the incli	POI TONNAGE TOTAL TOTAL	1/ 10 Processed/Washed 10 RTABLE PRODUCTI	ON  BAR MEA	5 SURMENTS	gh out the da  Con  W  START:	y. crete Sand ashed 57's	SPECIFICS FINISH:		
vn to clear incline tail ining straight hammer  Primary Scale _	TOCK.  1,87  1,17  OF BUCKETS  START TIME  M DOWNTIME  JUCTION TIME  START TIME  START TIME	75	467's 57's 67's 7's 7's 57's 57's 57's 57's 57's 57'	racks on the incli	POI TONNAGE TOTAL TOTAL	1/ 10 Processed/Washed 10 RTABLE PRODUCTI	ON  BAR MEA	5 SURMENTS	gh out the da  Con  W  START:	y. crete Sand ashed 57's	SPECIFICS FINISH:		

DATE	Ma	y 2, 202	4					A117	THORIZED				
WEATHER		Sun							GNATURE		Mark	Lane	
JOB#	B-510	DM		LOCATION		H&K Ma	aterials						
SALES	1	,372.75											
			PRIMA	RY						TERTIARY			
PRIMARY TOTAL TONS	CRUSHED_	1,940	TPH	277	TPH GOAL	400		SECONDARY TOTAL TONS CRUSHED		TPH	164	TPH GOAL	
PRETIME 57	ART TIME	6:00 AM	STOP TIME	7:00 AM	707AL	1		PRETIME START TIME	6:00 AM	STOP TIME	7:00 AM	767AL	1
RACE/GOAL 57	ART TIME	7:00 AM	STOP TIME	3:30 PM	707AL	8.5		RACE/GOAL START TIME	7:00 AM	STOP TIME	3:30 PM	707AL	8.5
BLAST	DOWN TIME_		DOWN TIME _	1	ROCK J.	AM DOVN TIME_	0.5	DOWNTIME	1.75	SU	RGE TUNNEL F	EEDER JAMS_	
ACT, PRODUC	CTION TIME_			7				ACT, PRODUCTION TIME			6 3/4		
POST TIME 57	ART TIME	3:30 PM	STOP TIME	5:00 PM	TOTAL	1.5		POST TIME START TIME	3:30 PM	STOP TIME	5:00 PM	7 <i>0</i> 7.41	1.5
DAILY MSHA INSPECT	ION DONE?	YES	o <sup>NO</sup>	TO	TAL HRS.	11					TO	TAL HRS.	11
wn to clear out incline ta	il section, jav	v box jam up	PRIMARY I		er rock.)			Down to clean at HP discha		<i>RTIARY ISSU</i> chute.(Normal			
wn to clear out incline ta	il section, jav	v box jam up			er rock.)			Down to clean at HP discha					
wn to clear out incline ta			o. (New operat				8's_	Down to clean at HP discharge	arge and 1B		operator out)		
Primary Scale		0	o. (New operators). 467's	tor, running hamme			_		arge and 1B o	chute.(Normal	operator out)		
Primary Scale	1,94	0	o. (New operat 467's _ 57's _	tor, running hamme			1/4"	274	arge and 1B o	chute.(Normal	operator out)		
Primary Scale	1,94	0	0. (New operators). (New operators). 467's _ 67's _	tor, running hamme			1/4"_ 10's_	274	arge and 1B o	chute.(Normal	operator out)		
Primary Scale	1,94	0	0. (New operators). (New operators). 467's _ 67's _	tor, running hamme			1/4" _ 10's _ Vashed 10's _	274	arge and 1B o	chute.(Normal	operator out)		
Primary Scale	1,94	0	467's_ 57's_ 67's_ 7's_	tor, running hamme		Processed/M	1/4" _ 10's _ Vashed 10's _	274	arge and 1B o	chute.(Normal	operator out)		
Primary Scale	1,94	0	467's _ 57's _ 67's _ 7's _ TONS PER	tor, running hamme	PC	Processed/W	1/4" _ 10's _ Vashed 10's _	274	Con Vv	chute.(Normal	operator out)		
Primary Scale	1,941 1,10	0	467's _ 57's _ 67's _ 7's _ TONS PER BUCKET _	tor, running hamme	<u>P(</u>	Processed/W	1/4" _ 10's _ Vashed 10's _	274	Con W	crushing s	operator out)  SPECIFICS  FINISH:		
Primary Scale	1,941  1,10	7	467's _ 57's _ 67's _ 7's _ TONS PER BUCKET _	tor, running hamme	P( TONNAGE 707AL	Processed/M	1/4" _ 10's _ Vashed 10's _	274 BAR MEASURMENTS	Con W	crushing s	operator out)  SPECIFICS  FINISH:		
Primary Scale	1,941  1,10  F BUCKETS  ART TIME	7	467's _ 57's _ 67's _ 7's _ TONS PER BUCKET _	tor, running hamme	P( TONNAGE 707AL	Processed/M	1/4" _ 10's _ Vashed 10's _	274 BAR MEASURMENTS	Con W START:	crete Sand /ashed 57's	operator out)  SPECIFICS  FINISH:		
Primary Scale	1,941  1,10  F BUCKETS ART TIME ART TIME DOWN TIME	7	467's _ 57's _ 67's _ 7's _ TONS PER BUCKET _ 570P TIME _	tor, running hamme	P( TONNAGE 707AL	Processed/M	1/4" _ 10's _ Vashed 10's _	274  BAR MEASURMENTS NUMBER OF BARS	Con W START:	crete Sand /ashed 57's	operator out)  SPECIFICS  FINISH:		
Primary Scale	1,941  1,10  F BUCKETS  AR7 TIME  AR7 TIME  COUNTIME  CHON TIME	7	467's _ 57's _ 67's _ 7's _ TONS PER BUCKET _ STOP TIME _ STOP TIME _	tor, running hamme	P( TONNAGE 707AL	Processed/M	1/4" _ 10's _ Vashed 10's _	274  BAR MEASURMENTS NUMBER OF BARS	Con W START:	crete Sand /ashed 57's	operator out)  SPECIFICS  FINISH:		

DATE	Ma	ay 3, 202	24						AUTHORIZED	,			
WEATHER		Sun							SIGNATURE		Mark	Lane	
JOB#_	B-51	0M		LOCATION	ı	H&K Ma	terials						
SALES_	2	2,014.69											
			PRIMA	RY						TERTIARY	<u>′</u>		
PRIMARY TOTAL TON	S CRUSHED_	1,245	TPH	277	TPH GOAL	400		SECONDARY TOTAL CRU	rons SHED <u>1,110</u>	_ ТРН	148	TPH GOAL	
PRETIME S	TART TIME	6:00 AM	STOP TIME	7:00 AM	707AL	1		PRETIME START	7/ME 6:00 AM	STOP TIME	7:00 AM	TOTAL	
RACE/GOAL 5	TART TIME	7:00 AM	STOP TIME	3:30 PM	TOTAL	8.5		RACE/GOAL <i>37AR</i> 7	7:00 AM	STOP TIME	3:30 PM	7 <i>0</i> 7.44	
BLAST	DOWN TIME_		DOWN TIME	4	ROCK JA	AM DOWN TIME_		DOVM	тіме1	SI	JRGE TUNNEL F	EEDER JAMS_	
ACT, PRODU	CTION TIME			4 1/2				ACT, PRODUCTION	TIME		7 1/2		
POST TIME 5	TART TIME	3:30 PM	STOP TIME	5:00 PM	7 <i>0</i> 7AL	1.5		POST TIME START	7/ME 3:30 PM	STOP TIME	5:00 PM	7 <i>0</i> 7.44	
DAILVAMOUA INCOCO	TION DONE?	YES	o NO	T	OTAL HRS.	11					TO	TAL HRS.	
DAILY MSHA INSPECT odified transfer stopped calping screen bin.	causing drive	e belts to cor		ng belt. Electriciar				Down to clean out u	der the HP crushe		umber 7 drive t		_
odified transfer stopped calping screen bin.	causing drive	e belts to con	me off reversin 467's _ 57's _	ng belt. Electriciar			8's _ 1/4" _	Down to clean out u	der the HP crushe	er. Changed N			
odified transfer stopped calping screen bin.  Primary Scale	causing drive	e belts to con	467's _ 57's _ 67's _	ng belt. Electrician			8's _ 1/4" _ 10's _	189	der the HP crushe	er. Changed N	umber 7 drive t		_
odified transfer stopped calping screen bin.  Primary Scale	causing drive	e belts to con	467's _ 57's _ 67's _	ng belt. Electriciar			8's_ 1/4"_ 10's_ ashed 10's_	189	der the HP crushe	er. Changed N	umber 7 drive t		
odified transfer stopped calping screen bin.  Primary Scale	causing drive	e belts to con	467's _ 57's _ 7's _	ng belt. Electriciar		Processed/Wa	8's_ 1/4"_ 10's_ ashed 10's_	189	der the HP crushe	er. Changed N	umber 7 drive t		
odified transfer stopped calping screen bin.  Primary Scale	causing drive	e belts to con	467's _ 57's _ 67's _ 7's _ TONS PER	ng belt. Electriciar	PO	Processed/Wa	8's_ 1/4"_ 10's_ ashed 10's_	189	der the HP crushe Col	er. Changed Noncrete Sand Vashed 57's	umber 7 drive t		
odified transfer stopped calping screen bin.  Primary Scale	1,24	e belts to con	467's _ 57's _ 67's _ 7's _	ng belt. Electrician	PO TONNAGE	Processed/Wa	8's_ 1/4"_ 10's_ ashed 10's_	189 BAR MEASURM	der the HP crushe Col	cr. Changed Noncrete Sand Vashed 57's	umber 7 drive to the second of		
odified transfer stopped calping screen bin.  Primary Scale	1,24 1,11 0F BUCKETS_	e belts to con	467's _ 57's _ 67's _ 7's _ TONS PER BUCKET _ STOP TIME _	ng belt. Electrician	PO TONNAGE 707AL	Processed/Wa	8's_ 1/4"_ 10's_ ashed 10's_	189 BAR MEASURM	Col V	cr. Changed Noncrete Sand Vashed 57's	umber 7 drive to the second of		
odified transfer stopped calping screen bin.  Primary Scale	1,24 1,11 0F BUCKETS_	e belts to con	467's _ 57's _ 67's _ 7's _ TONS PER BUCKET _ STOP TIME _	ng belt. Electrician	PO TONNAGE 707AL	Processed/Wa	8's_ 1/4"_ 10's_ ashed 10's_	189 BAR MEASURMI	Col V	cr. Changed Noncrete Sand Vashed 57's	umber 7 drive t		
odified transfer stopped calping screen bin.  Primary Scale	1,24  1,11  DE BUCKETS TART TIME TART TIME DOWN TIME	e belts to con	467's _ 57's _ 67's _ 7's _ TONS PER BUCKET _ STOP TIME _	ng belt. Electrician	PO TONNAGE 707AL	Processed/Wa	8's_ 1/4"_ 10's_ ashed 10's_	189 BAR MEASURMI	COI  V  NTS START	cr. Changed Noncrete Sand Vashed 57's	umber 7 drive t		
odified transfer stopped calping screen bin.  Primary Scale	1,24 1,11 DF BUCKETS TART TIME DOWN TIME CTION TIME	e belts to con	467's _ 57's _ 67's _ 7's _ TONS PER BUCKET _ STOP TIME _	ng belt. Electrician	PO TONNAGE 707AL	Processed/Wa	8's_ 1/4"_ 10's_ ashed 10's_	189 BAR MEASURMI	COI  V  NTS START	cr. Changed Noncrete Sand Vashed 57's	umber 7 drive t		

DATE	Ma	ay 6, 202	.4							THORIZED				
WEATHER		Clouds								GNATURE		Mark	Lane	
JOB#	B-51	ОМ		LOCATION		H&K Mate	erials							
SALES_		1,756.34												
			PRIMA	RY							TERTIARY	,		
PRIMARY TOTAL TON	IS CRUSHED	1,844	TPH	263	TPH GOAL	400		SECONDARY	TOTAL TONS CRUSHED			166.235	TPH GOAL	
PRETIME S	TART TIME	6:00 AM	STOP TIME	7:00 AM	TOTAL	1		PRE TIME	START TIME	6:00 AM	STOP TIME	7:00 AM	7 <i>0</i> 7AL	1
RACE/GOAL s	TART TIME	7:00 AM	STOP TIME	3:30 PM	TOTAL	8.5		RACE/GOAL	START TIME	7:00 AM	STOP TIME	4:30 PM	TOTAL	9.5
BLAST	DOWN TIME		DOWN TIME	1.5	ROCK JAI	M DOWN TIME			DOWN TIME	1	SU	RGE TUNNEL F	EEDER JAMS	
ACT. PRODU	ICTION TIME			7				ACT, PROD	UCTION TIME			8 1/2		
POSTTIME &	TART TIME	3:30 PM	STOP TIME	5:00 PM	TOTAL	1.5		POST TIME	START TIME	4:30 PM	STOP TIME	5:00 PM	TOTAL	0.5
DAILY MSHA INSPEC	TION DONE?	YES	o <sup>NO</sup>	то	TAL HRS.	11						TO	TAL HRS.	11
Primary Scale		14	_				_	298						
Surge Tunnel														
Tertiary Tunnel	1,4	13				Processed/Was								
					<u>P0</u>	RTABLE PROI	DUCTION							
JOB #			TONS PER								CRUSHING	SPECIFICS		
NUMBER (	OF BUCKETS		BUCKET		TONNAGE			BAR MEAS	SURMENTS	START:		FINISH:		
PRETIME S	TART TIME		STOP TIME		TOTAL	0		NUMBE	R OF BARS	INSTALLED				
RACE/GOAL s	TART TIME		STOP TIME		TOTAL	0								
ROCK JAM	DOWN TIME		DOWN TIME _					В	ELT SCALE			-		
ACT, PRODU	ICTION TIME			0										
POST TIME &  DAILY MSHA INSPEC		o YES	<i>STOP TIME</i> _	T0	707AL _ TAL HRS.	0.00								
ISSUES:														

	Mov	7 202											
DATE		7, 202	.4						JTHORIZED		March	Lane	
WEATHER		Sun						5	IGNATURE		Mark	Lune	
JOB#	B-510I	M		LOCATION		H&K Mate	erials						
SALES	1,8	888.01											
			PRIMAI	RY						TERTIARY	,		
PRIMARY TOTAL TONS	CRUSHED	2,065	трн	295	TPH GOAL	400		SECONDARY TOTAL TON: CRUSHED	1,113	TPH	159	TPH GOAL_	
PRETIME ST	ART TIME 6:	:00 AM	STOP TIME	7:00 AM	TOTAL	1		PRETIME START TIME	6:00 AM	STOP TIME	7:00 AM	TOTAL	1
RACE/GOAL 57	ART TIME 7:	MA 00:	STOP TIME	4:00 PM	TOTAL	9		RACE/GOAL START TIME	7:00 AM	STOP TIME	3:30 PM	TOTAL	8.5
BLAST	DOWN TIME	0.5	DOWN TIME	1.5	ROCK J	AM DOVN TIME		DOWN TIME	1.5	SU	RGE TUNNEL!	FEEDER JAMS	
ACT. PRODUC	CTION TIME			7				ACT, PRODUCTION TIME			7		
POST TIME \$7	ART TIME 4:	:00 PM	STOP TIME	5:00 PM	7 <i>0</i> 7AL	1		POST TIME START TIME	3:30 PM	STOP TIME	5:00 PM	TOTAL	1.5
DAILY MSHA INSPECT			-		TAL HRS.	11				-	TC	TAL HRS.	11
	_		PRIMARY IS										
Down for blast and two lar	ge goonles tha	it needed	to be pulled from	ii tile nopper.				Down to clean out under	ine GP crushe	r and the 15 C	nute.		
Primary Scale	2,065		467's_				8's_	299	Con	crete Sand			
2A			57's_				1/4"_			ashed 57's			
Surge Tunnel													
Tertiary Tunnel	1,113					Processed/Was							
					<u>P</u> (	ORTABLE PRO	DUCTION						
JOB #										CRUSHING S	SPECIFICS		
NUMBER O	F BUCKETS		TONS PER BUCKET_		TONNAGE			BAR MEASURMENTS	START:		FINISH:		
PRETIME 57	ART TIME		STOP TIME		7 <i>0</i> 7 <i>AL</i>	0		NUMBER OF BAR	SINSTALLED			_	
RACE/GOAL 57	ART TIME		STOP TIME		707AL	0							
ROCK JAM (	OOWN TIME		DOWN TIME					BELT SCALE	:		_		
ACT. PRODUC	CTION TIME			0					·				
POST TIME 57	ART TIME		STOP TIME		7 <i>0</i> 7 <i>AL</i>	0							
DAILY MSHA INSPECT	ION DONE? o	YES	0 NO	TO	TAL HRS.	0.00							
ISSUES:													

DATE May 8, 2  WEATHER Sur  JOB# B-510M		LOCATION		H&K Mate	erials		HORIZED GNATURE		Mark	Lane	
SALES 1,780	61										
PRIMARY TOTAL TONS CRUSHED 2,70	PRIMA	318	TPH GOAL_	400		SECONDARY TOTAL TONS CRUSHED_	1,075	TERTIARY	153.571	TPH GOAL_	
PRETIME START TIME 6:00 /	M STOP TIME	7:00 AM	707AL	1		PRETIME START TIME	6:00 AM	STGP TIME	7:00 AM	7 <i>0</i> 7 <i>AL</i>	1
RACE/GOAL START TIME 7:00 F	M STOP TIME		7 <i>0</i> 7 <i>AL</i>	9		RACE/GOAL START TIME	7:00 AM	STOP TIME	3:30 PM	7 <i>0</i> 7 <i>AL</i>	8.5
BLAST DOWN TIME	DOVN TIME	0.5	ROCK JA	M DOVN TIME		DOVN TIME_	1.5	SL	JRGE TUNNEL F	EEDER JAMS_	
ACT, PRODUCTION TIME		8 1/2				ACT, PRODUCTION TIME			7		
POSTTIME START TIME 4:00 F			TOTAL	1		POSTTIME START TIME	3:30 PM	STOP TIME			1.5
DAILY MSHA INSPECTION DONE? 🐞 YES	o <sup>NO</sup>	TO	TAL HRS.	11					TO	TAL HRS.	11
	PRIMARY I	SSUES					JE	RTIARY ISSI	WES		
Down for a couple large rocks in the hopper.						Down to clean out the 1B c	hute and clea	an up in tunne	el.		
Primary Scale 2,706	467's				8's	253	Con	crete Sand			
2A					1/4"						
Surge Tunnel					10's						
Tertiary Tunnel 1,075				Processed/Was	hed 10's						
			<u>P0</u>	RTABLE PROI	DUCTION						
JOB #								CRUSHING	SPECIFICS		
NUMBER OF BUCKETS	TONS PER BUCKET		TONNAGE			BAR MEASURMENTS	START:		FINISH:		
PRETIME START TIME	STOP TIME		707AL	0		NUMBER OF BARS I	NSTALLED				
RACE/GOAL START TIME	STGP TIME		TOTAL	0							
ROCK JAM DOWN TIME	DOVN TIME					BELT SCALE			_		
ACT, PRODUCTION TIME		0									
POST TIME START TIME	STOP TIME		707AL	0							
DAILY MSHA INSPECTION DONE? O YES	O NO	TO	TAL HRS.	0.00							
ISSUES:											

DATE_	May 9	9, 2024					UTHORIZED				
WEATHER	S	un				-	SIGNATURE		Mark L	ane Sr	
JOB#	B-510N	<u> </u>	LOCATION		H&K Materials						
SALES	1,5	33.90	-								
		PRIMA	<u>IRY</u>					TERTIARY			
PRIMARY TOTAL TON	S CRUSHED 1	800 тен	277	TPH GOAL_	400	SECONDARY TOTAL TOP CRUSHE		TPH	134.571	TPH GOAL	
PRETIME S	7AR7 7IME 6:0	OAM STOP TIME	7:00 AM	7 <i>0</i> 7AL	1	PRETIME START TH	ε 6:00 AM	STOP TIME	7:00 AM	707AL	
RACE/GOAL &	7.ART TIME 7:0	O AM STOP TIME	4:00 PM	7 <i>0</i> 7.41	9	RACE/GOAL START TH	7:00 AM	STOP TIME	4:00 PM	TOTAL	
BLAST	DOWN TIME	DOWN TIME	1.5	ROCK JAN	M DOWN TIME 1	DOWN TIN	E 2	SU	RGE TUNNEL FE	EEDER JAMS_	
ACT, PRODU	ICTION TIME		6 1/2			ACT, PRODUCTION TIN	IE		7		
POST TIME &	7AR7 7IME 4:0	OPM STOP TIME	5:00 PM	7 <i>0</i> 7.41	1	POST TIME START TH	4:00 PM	STOP TIME	5:00 PM	707AL	
DAILY MSHA INSPECT	TION DONE? 🎳 🖰	res o NO	TO	TAL HRS.	11				TO	TAL HRS.	1
wn to tighten jaw wedg	es and had a fev	PRIMARY I v rocks that needed to		e hopper.		Running Slow. Down to		n the syntron.		ver flow.	
wn to tighten jaw wedg	es and had a fev			hopper.		Running Slow. Down to	clear a flat fron	n the syntron.	Also had HP o		
Primary Scale_	1,800	v rocks that needed to	be oulled from the			3's 296	clear a flat from	n the syntron.	Also had HP o		
Primary Scale	1,800	v rocks that needed to	be oulled from the		1	3's 296 '4"	clear a flat fron Cor	n the syntron.	Also had HP o		
Primary Scale	1,800	v rocks that needed to 467's 57's 67's	be oulled from the		1/	296 '4" '2's	clear a flat fror Cor V	n the syntron.	Also had HP o		
Primary Scale	1,800	v rocks that needed to 467's 57's 67's	be oulled from the		1/	3's 296 '4"	clear a flat fror Cor V	n the syntron.	Also had HP o		
Primary Scale	1,800	v rocks that needed to 467's 57's 67's	be oulled from the		1/	3's 296 '4" '5's	clear a flat fror Cor V	n the syntron.	Also had HP o		
Primary Scale	1,800	v rocks that needed to 467's 57's 67's 7's	be oulled from the		1, 1l Processed/Washed 1	3's 296 '4" '5's	Cor V	n the syntron ncrete Sand /ashed 57's	Also had HP or		
Primary Scale	1,800	467's 467's 67's 7's TONS PER	be oulled from the	POF	1, 1l Processed/Washed 1	3's 296 '4" '5's	Cor V	n the syntron.	Also had HP or		
Primary Scale	1,800 942 DF BUCKETS	v rocks that needed to 467's 57's 67's 7's TONS PER BUCKET	be oulled from the	POI TONNAGE	1/ Processed/Washed 1/ RTABLE PRODUCT	296 '4"  '0's  ON	_ Cor _ V	ncrete Sand /ashed 57's	Also had HP or		
Primary Scale	942 95F BUCKETS	V rocks that needed to 467's 57's 67's 7's TONS PER BUCKET	be oulled from the	POF TONNAGE	1/ Processed/Washed 1/ RTABLE PRODUCT	296  4"  O's  ON  BAR MEASURMENT  NUMBER OF BAR	Cor V S START	ncrete Sand	SPECIFICS FINISH:		
Primary Scale	942  OF BUCKETS  7ART TIME  TOWN TIME	V rocks that needed to 467's 57's 67's 7's TONS PER BUCKET	be oulled from the	POF TONNAGE	1/ Processed/Washed 1/ RTABLE PRODUCT	296  4"  O's  ON  BAR MEASURMENT  NUMBER OF BAR	_ Cor _ V	ncrete Sand	SPECIFICS FINISH:		
Primary Scale	1,800  942  DF BUCKETS  7ART TIME  DOWN TIME  CTION TIME	TONS PER BUCKET  STOP TIME  DOWN TIME	be oulled from the	TONNAGE TOTAL TOTAL	1/2 Processed/Washed 1/2 RTABLE PRODUCT	296  4"  O's  ON  BAR MEASURMENT  NUMBER OF BAR	Cor V S START	ncrete Sand	SPECIFICS FINISH:		
Primary Scale	1,800  942  DF BUCKETS  7ART TIME  DOWN TIME  ICTION TIME	TONS PER BUCKET  STOP TIME  STOP TIME  STOP TIME	be oulled from the	TONNAGE TOTAL TOTAL	1/ Processed/Washed 1/ RTABLE PRODUCT	296  4"  O's  ON  BAR MEASURMENT  NUMBER OF BAR	Cor V S START	ncrete Sand	SPECIFICS FINISH:		

Sun   Signature   Sun   Signature   Sign	DATE	May 10, 20	)24					AU	THORIZED	)			
PRIMARY TOTAL TONS CRUSHED   2,190   TEM   302   TPHGOAL   400   PRETIME START TIME   6.00 AM   STOP TIME   7.00 AM   TOTAL   1   PRETIME START TIME   5.00 AM   STOP TIME   7.00 AM   TOTAL   1   PRETIME START TIME   5.00 AM   STOP TIME   7.00 AM   TOTAL   1   PRETIME START TIME   5.00 AM   STOP TIME   7.00 AM   TOTAL   1   PRETIME START TIME   5.00 AM   STOP TIME   7.00 AM   TOTAL   1   PRETIME START TIME   7.00 AM   STOP TIME   7.00 AM   TOTAL   1   PRETIME START TIME   7.00 AM   STOP TIME   7.00 AM   TOTAL   9   PRETIME START TIME   7.00 AM   STOP TIME   7.00 AM   TOTAL   9   PRETIME START TIME   7.00 AM   STOP TIME   7.00 AM   TOTAL   9   PRETIME START TIME   7.00 AM   STOP TIME   7.00 AM   TOTAL   9   PRETIME START TIME   7.00 AM   STOP TIME   7.00 AM   TOTAL   9   PRETIME START TIME   7.00 AM   STOP TIME   7.00 AM   TOTAL   9   PRETIME START TIME   7.00 AM   STOP TIME   7.00 AM   TOTAL   9   PRETIME START TIME   7.00 AM   STOP TIME   7.00 AM   TOTAL   9   PRETIME START TIME   7.00 AM   STOP TIME   7.00 AM   TOTAL   9   PRETIME START TIME   7.00 AM   STOP TIME   7.00 AM   TOTAL   9   PRETIME START TIME   7.00 AM   STOP TIME   9   PRETIME START TIME   7.00 AM   STOP TIME   7.00 AM   TOTAL   9   PRETIME START TIME   7.00 AM   STOP TIME   7.00 AM   TOTAL   9   PRETIME START TIME   7.00 AM   STOP TIME   7.00 AM   TOTAL   9   PRETIME START TIME   7.00 AM   STOP TIME   7.00 AM   TOTAL   9   PROCESSED/Washed 10'S   PROCESSE	WEATHER	Sun						s	IGNATURE		Mark L	ane Sr	
PRIMARY TOTAL TONS CRUSHED   2,190   TPH   302   TPH GOAL   400   PRE TIME START TIME   6:00 AM   STOP TIME   7:00 AM   TOTAL   1   PRECEDIAL START TIME   6:00 AM   STOP TIME   7:00 AM   TOTAL   1   PRECEDIAL START TIME   6:00 AM   STOP TIME   7:00 AM   TOTAL   1   PRECEDIAL START TIME   6:00 AM   STOP TIME   4:00 PM   TOTAL   1   PRECEDIAL START TIME   6:00 AM   STOP TIME   4:00 PM   TOTAL   1   PRECEDIAL START TIME   6:00 AM   STOP TIME   4:00 PM   TOTAL   1   PRECEDIAL START TIME   4:00 PM   STOP TIME   4:00 PM   TOTAL   1   PRIMARY INSPECTION DONE   TOTAL HRS.   11   TOTAL HRS.   12   TOTAL HRS.   12   TOTAL HRS.   13   TOTAL HRS.   14   TOTAL HRS.   15   TOTAL HRS.   16   TOTAL HRS.   16   TOTAL HRS.   16   TOTAL HRS.   17   TOTAL HRS.   17   TOTAL HRS.   18   TOTAL HRS.   19   TOTAL HR	JOB#	B-510M	_	LOCATION		H&K Material	s						
PRIMARY TOTAL TONS CRUSHED   2,190   TeH   302   TeH   400   TeH	SALES	1,663.89	)										
PRIMARY TOTAL TONS CRISHED   2,190   TPH   302   TPH   304   400   PRETIME   57ART TIME   6:00 AM   57ART TIME   7:00 AM   7			PRIMA	RY						TERTIARY			
RACE/GOAL START TIME	PRIMARY TOTAL TONS	CRUSHED 2,190	_ TPH	302	TPH GOAL	400	SECO		1,336	_ ТРН	161.939	TPH GOAL_	
BLAST DOWN TIME	PRETIME ST	ART TIME 6:00 AM	STOP TIME	7:00 AM	TOTAL	1	PRE	TIME START TIME	6:00 AM	STOP TIME	7:00 AM	707AL	1
ACT. PRODUCTION TIME	RACE/GOAL 57	ART TIME 7:00 AM	STOP TIME	4:00 PM	7 <i>0</i> 7AL	9	RACE	GOAL <i>START TIME</i>	7:00 AM	STOP TIME	4:00 PM	707AL	9
POST TIME \$7ART 71ME 4:00 PM \$70P 71ME 5:00 PM 707AL 1  DAILYMSHAINSPECTION DONE? VES 0 NO TOTAL HRS. 11    PSIMARY ISSUES   PSIMARY ISSUES   POST TIME \$7ART 71ME 4:00 PM \$70P 71ME 5:00 PM 707AL HRS. 11   PSIMARY ISSUES   PSIMA	BLAST	DOWN TIME	DOWN TIME	1.75	ROCK JA	AM DOWN TIME		DOWN TIME	0.75	SL	IRGE TUNNEL FE	EEDER JAMS_	
TOTAL HRS.   11   TOTAL HRS.	ACT. PRODUC	CTION TIME		7 1/4			ACT	. PRODUCTION TIME			8 1/4		
PRIMARY ISSUES   Down to clean under tunnel tail section.	POST TIME 37	ART TIME 4:00 PM	STOP TIME	5:00 PM	TOTAL	1	POS <sup>1</sup>	TIME START TIME	4:00 PM	STGP TIME	5:00 PM	707AL	1
Primary Scale   2,190   467's   8's   550   Concrete Sand	DAILY MSHA INSPECT	ION DONE? YES	o NO	TO	TAL HRS.	11				_	TO	TAL HRS.	11
Primary Scale   2,190   467's   8's   550   Concrete Sand													
2A	vn for Bridge ups, a flat	and needed to switch					Down	to clean under tunn			ES		
2A													
2A	Primary Scale	2,190	467's				8's	550	Cor	ncrete Sand			
Tertiary Tunnel	2A		57's_				1/4"						
PORTABLE PRODUCTION   PORTABLE   PRODUCTION PRODUCTI	Surge Tunnel		67's				10's		_				
TONS PER   BUCKET   TONNAGE   BAR MEASURMENTS   START   FINISH:	Tertiary Tunnel	1,336	7's			Processed/Washed	10's		-				
NUMBER OF BUCKETS					PC	RTABLE PRODUC	<u> TION</u>						
NUMBER OF BUCKETS BUCKET TONNAGE BAR MEASURMENTS START: FINISH:  PRETIME \$7AR7 7/ME \$70P 7/ME 707AL 0 NUMBER OF BARS INSTALLED  RACE/GOAL \$7AR7 7/ME 570P 7/ME 000 NUMBER OF BARS INSTALLED  BOCK JAM DOWN TIME 000WN TIME 0	JOB #									CRUSHING	SPECIFICS		
RACE/GOAL <i>START TIME</i>	NUMBER OF	F BUCKETS	BUCKET_		TONNAGE		BAF	MEASURMENTS	START	:	FINISH:		
ROCK JAM DOWN TIME	PRETIME 57	ART TIME	STOP TIME		TOTAL	0		IUMBER OF BARS	INSTALLED	·			
ACT. PRODUCTION TIME 0  POST TIME \$7AR7 7/ME \$70P 7/ME 70TAL 0  DAILY MSHA INSPECTION DONE? \$70P 7/ME 70TAL HRS. 0.00	RACE/GOAL 57	ART TIME	STOP TIME		7 <i>0</i> 7.42	0							
POST TIME START TIME STOP TIME TOTAL 0  DAILY MSHA INSPECTION DONE? O YES O NO TOTAL HRS. 0.00	ROCK JAME	DOWN TIME	DOWN TIME					BELT SCALE			_		
DAILY MSHA INSPECTION DONE? O YES O NO TOTAL HRS. 0.00	ACT. PRODUC	CTION TIME		0									
- TOTAL TIKS. 0.00	POST TIME ST	ART TIME	STOP TIME		TOTAL	0							
	DAILY MSHA INSPECT	ION DONE? O YES	O NO	TO	TAL HRS.	0.00							
	ISSUES:												

DATE	May 13, 20	24						A117	HORIZED				
WEATHER	Clouds/St	ın							GNATURE		Mark L	ane Sr	
JOB#	B-510M		LOCATION		H&K Materia	als							
SALES	1,370.72	!											
		PRIMA	RY							TERTIARY			
PRIMARY TOTAL TONS CR	RUSHED <b>1,129</b>	TPH	323	TPH GOAL	400		SECONDARY TO	DTAL TONS CRUSHED	1,164	TPH	160.552	TPH GOAL	
PRETIME STAR	7 7/ME 6:00 AM	STGP TIME	7:00 AM	TOTAL	1		PRETIME S	TART TIME	6:00 AM	STOP TIME	7:00 AM	707AL	1
RACE/GOAL STAR	7:00 AM	STGP TIME	4:00 PM	TOTAL	9		RACE/GOAL s:	TART TIME	7:00 AM	STOP TIME	4:00 PM	707AL	9
BLAST DOW	/N TIME	DOWN TIME	5.5	ROCK JAI	M DOVN TIME			DOWN TIME_	1.75	su	RGE TUNNEL FI	EEDER JAMS_	
ACT, PRODUCTIO	ON TIME		3 1/2				ACT. PRODUC	CTION TIME			7 1/4		
POST TIME STAR	7 7/ME 4:00 PM	STOP TIME	5:00 PM	7 <i>0</i> 7AL	1		POST TIME 5	TART TIME	4:00 PM	STOP TIME	5:00 PM	TOTAL	1
DAILY MSHA INSPECTION	DONE? YES	o NO	TO	TAL HRS.	11						TO	TAL HRS.	11
		PRIMARY IS	cente						75	BTIARY ISSU	IEC		
Down for feeder motor going o	out on overload, repa			cks.			Down to clean a	at tunnel and					
Primary Scale	1,129	467's				8's	392		Con	crete Sand			
	•					_							
Surge Tunnel													
Tertiary Tunnel	1,164				Processed/Washe								
					RTABLE PRODU								
JOB#		_					•			CRUSHING S	SPECIFICS		
NUMBER OF BL	JCKETS	TONS PER BUCKET		TONNAGE			BAR MEASU	JRMENTS	START:		FINISH:		
PRETIME STAR	7 7/ME	STGP TIME		7 <i>0</i> 7AL	0		NUMBER	OF BARS	INSTALLED				
RACE/GOAL STAR	7 7 IME	STGP TIME		TOTAL	0								
ROCK JAM DOW	/N TIME	DOWN TIME					BEI	LT SCALE					
ACT, PRODUCTIO	ON TIME		0										
POST TIME STAR	7 7 IME	STOP TIME		TOTAL	0								
DAILY MSHA INSPECTION	DONE? O YES	O NO	TO	TAL HRS.	0.00								
ISSUES:													
		_											

DATE_	Ma	y 14, 20	24							THORIZED				
WEATHER	Su	ın/Cloud	ls							GNATURE		Mark L	ane Sr	
JOB#_	B-51	0M	_	LOCATION		H&K Mat	terials							
SALES_	1	1,803.13												
			PRIMA	RY							TERTIARY	,		
PRIMARY TOTAL TO	NS CRUSHED	2,271	TPH	336	TPH GOAL	400		SECONDARY	TOTAL TONS CRUSHED			175.733	TPH GOAL	
PRETIME &	START TIME	6:00 AM	STOP TIME	7:00 AM	707AL	1		PRE TIME	START TIME	6:00 AM	STOP TIME	7:00 AM	TOTAL	1
RACE/GOAL &	START TIME	7:00 AM	STOP TIME	3:30 PM	707AL	8.5		RACE/GOAL	START TIME	7:00 AM	STOP TIME	3:30 PM	TOTAL	8.
BLAS1	T DOWN TIME_		DOWN TIME	1.75	ROCK JA	M DOWN TIME			DOWN TIME	1	SL	RGE TUNNEL F	EEDER JAMS_	
ACT. PROD	UCTION TIME			6 3/4				ACT, PROD	UCTION TIME			7 1/2		
POST TIME &	START TIME	3:30 PM	STOP TIME	5:00 PM	TOTAL	1.5		POST TIME	START TIME	3:30 PM	STOP TIME	5:00 PM	TOTAL	1.
	TION DONGS	YES	o NO	TO	OTAL HRS.	11						TO	TAL HRS.	11
DAILY MSHA INSPEC wn for feeder motor ov acker the needed to be	ver current a		PRIMARY I		ne day we got a	a large flat at the	surge	Down for tuni	nel clean up a		ERTIARY ISSE on early to che		en for blinding.	
wn for feeder motor ov acker the needed to be	ver current a removed.	few times, w	PRIMARY 6 vaiting on truck	s. At the end of th		a large flat at the				and shut dow	n early to che	ck 8x20 scre		
wn for feeder motor ov acker the needed to be Primary Scale	ver current a removed.	few times, w	PRIMARY IS vaiting on truck	s. At the end of th			8's_	550	)	and shut dow	n early to che	ck 8x20 scre		
own for feeder motor over the needed to be  Primary Scale	ver current a removed.	few times, w	PRIMARY II. vaiting on truck	s. At the end of th			8's 1/4"	550	)	Con	n early to che	ck 8x20 scre		
wn for feeder motor ov acker the needed to be Primary Scale	ver current a removed.	few times, w	PRIMARY E vaiting on truck  467's _ 57's _ 67's _	s. At the end of th			8's _ 1/4" _ 10's _	550	)	Con	n early to che	ck 8x20 scre		
wn for feeder motor over the needed to be  Primary Scale	ver current a removed.	few times, w	PRIMARY E vaiting on truck  467's _ 57's _ 67's _	s. At the end of th			8's_ 1/4"_ 10's_ shed 10's_	550	)	Con	n early to che	ck 8x20 scre		
wn for feeder motor over the needed to be  Primary Scale	ver current a removed.	few times, w	######################################	s. At the end of th		Processed/Wa	8's_ 1/4"_ 10's_ shed 10's_	550	)	Con	n early to che	ck 8x20 scre		
Primary Scale	ver current a removed.	few times, w	######################################	s. At the end of th	<u>P0</u>	Processed/Wa	8's_ 1/4"_ 10's_ shed 10's_	550	)	Con W	n early to che ncrete Sand /ashed 57's	sck 8x20 scre		
Primary Scale _ Surge Tunnel _ Tertiary Tunnel _ NUMBER	ver current a removed.	few times, w	PRIMARY II. vaiting on truck 467's _ 57's _ 67's _ 7's _	s. At the end of th	PO	Processed/Wa	8's_ 1/4"_ 10's_ shed 10's_	550	SURMENTS	Con W START:	crete Sand /ashed 57's	SPECIFICS FINISH:		
Primary Scale _ Surge Tunnel _ Tertiary Tunnel _ NUMBER	2,27  1,31  OF BUCKETS_	few times, w	PRIMARY II. vaiting on truck  467's _ 57's _ 67's _ 7's _  TONS PER BUCKET _ \$70P TIME _	s. At the end of th	PO TONNAGE 767AL	Processed/Wa	8's_ 1/4"_ 10's_ shed 10's_	550	SURMENTS	Con W START:	crete Sand	SPECIFICS FINISH:		
Primary Scale	2,27  1,31  OF BUCKETS_	few times, w	PRIMARY II. vaiting on truck  467's _ 57's _ 67's _ 7's _  TONS PER BUCKET _ \$70P TIME _	s. At the end of th	PO TONNAGE 767AL	Processed/Wa:	8's_ 1/4"_ 10's_ shed 10's_	BAR MEAS	SURMENTS	Con W START:	crete Sand	SPECIFICS FINISH:		
Primary Scale	2,27  1,31  OF BUCKETS  START TIME	few times, w	PRIMARY I. vaiting on truck  467's 57's 67's 7's  TONS PER BUCKET STOP TIME STOP TIME	s. At the end of th	PO TONNAGE 767AL	Processed/Wa:	8's_ 1/4"_ 10's_ shed 10's_	BAR MEAS	SURMENTS	Con W START:	crete Sand /ashed 57's	SPECIFICS FINISH:		
Primary Scale	ver current a removed.  2,27  1,31  OF BUCKETS  START TIME  ADOWN TIME  UCTION TIME	few times, w	PRIMARY I. vaiting on truck  467's _ 57's _ 67's _ TONS PER BUCKET _ STOP TIME _ STOP TIME _ DOWN TIME _	s. At the end of th	PO TONNAGE 707AL 707AL	Processed/Wa:	8's_ 1/4"_ 10's_ shed 10's_	BAR MEAS	SURMENTS	Con W START:	crete Sand /ashed 57's	SPECIFICS FINISH:		

DATE	May	/ 15, 202	24						THORIZED				
WEATHER	Rai	n/Cloud	ls						IGNATURE		Mark L	ane Sr	
JOB#	B-510	M		LOCATION		H&K M	aterials						
SALES	1	,506.48		_									
			PRIMA	RY						TERTIARY	,		
PRIMARY TOTAL TONS	CRUSHED	2,523	TPH	348	TPH GOAL	400		SECONDARY TOTAL TONS CRUSHED	1,451	TPH	207.286	TPH GOAL	
PRETIME 57.	ART TIME	6:00 AM	STGP TIME	7:00 AM	7 <i>0</i> 7AL	1		PRETIME START TIME	6:00 AM	STGP TIME	7:00 AM	7 <i>0</i> 7AL	1
RACE/GOAL 37.	ART TIME	7:00 AM	STOP TIME	3:45 PM	7 <i>0</i> 7AL	8.75		RACE/GOAL START TIME	7:00 AM	STGP TIME	4:00 PM	7 <i>0</i> 7AL	9
BLAST	OVN TIME_		DOWN TIME _	1.5	ROCK J.	AM DOVN TIME		DOWN TIME	2	SL	IRGE TUNNEL F	EEDER JAMS_	
ACT, PRODUC	TION TIME_			7 1/4				ACT, PRODUCTION TIME			7		
POST TIME 37.	ART TIME	3:45 PM	STOP TIME	5:00 PM	707AL	1.25		POST TIME START TIME	4:00 PM	STOP TIME	5:00 PM	707AL	1
DAILY MSHA INSPECTI	ON DONE?	YES	o <sup>NO</sup>	то	TAL HRS.	11					то	TAL HRS.	11
wn for feeder shut dowr	n, and to clea	ar grizzly ba	<i>PRIMARY IS</i> rs.	<i>SSUES</i>				Down to clear under HP cr		<i>RTIARY ISSU</i> nnel.	MES .		
wn for feeder shut dowr	n, and to clea	ar grizzly ba		<i>SSUES</i>				Down to clear under HP cr			MES		
wn for feeder shut down			rs.				8's_	Down to clear under HP cr	rusher and tu	nnel.			
Primary Scale		3	rs. 467's_	SSUES			_		rusher and tu	nnel. icrete Sand			
Primary Scale	2,52	3	467's _ 57's _				1/4"	447	Con	nnel. icrete Sand			
Primary Scale2A	2,52	3	467's _ 57's _ 67's _				1/4"_ 10's_	447	Con	nnel. icrete Sand			
Primary Scale	2,52	3	467's _ 57's _ 67's _			Processed/V	1/4"_ 10's_	447	Con	nnel. Icrete Sand /ashed 57's			
Primary Scale	2,52	3	467's _ 57's _ 67's _ 7's _		PC	Processed/V	1/4" 10's Washed 10's	447	Con	nnel. icrete Sand			
Primary Scale	2,52	3	467's _ 57's _ 67's _ 7's _		PC	Processed/V	1/4" 10's Washed 10's	447	Con VV	crete Sand ashed 57's			
Primary Scale	2,523 1,45	3	467's _ 57's _ 67's _ 7's _ TONS PER BUCKET _		<u>P(</u>	Processed/V	1/4" 10's Washed 10's	447	Con W	crushing:	SPECIFICS FINISH:		
Primary Scale	2,523	3	467's _ 57's _ 67's _ 7's _ TONS PER BUCKET _		P( TONNAGE 767AL	Processed/V	1/4" 10's Washed 10's	447  BAR MEASURMENTS	Con W	crushing:	SPECIFICS FINISH:		
Primary Scale	2,52:  1,45  BUCKETS  ART TIME  ART TIME	1	467's _ 57's _ 67's _ 7's _ TONS PER BUCKET _		P( TONNAGE 767AL	Processed/V	1/4" 10's Washed 10's	447  BAR MEASURMENTS	Con W START:	crete Sand ashed 57's	SPECIFICS FINISH:		
Primary Scale	2,523  1,45  FBUCKETS  ART TIME  ART TIME	1	467's _ 57's _ 67's _ 7's _  TONS PER BUCKET _ 570P TIME _		P( TONNAGE 767AL	Processed/V	1/4" 10's Washed 10's	447  BAR MEASURMENTS NUMBER OF BARS	Con W START:	crete Sand ashed 57's	SPECIFICS FINISH:		
Primary Scale  2A  Surge Tunnel  Tertiary Tunnel  JOB #  NUMBER OF  PRE TIME 57.  RACE/GOAL 57.  ROCK JAMO	2,52:  1,45  BUCKETS  AR7 TIME  AR7 TIME  DOWN TIME  CTION TIME	1	TONS PER BUCKET  STOP TIME  STOP TIME  DOWN TIME	0	P( TONNAGE 707AL	Processed/V	1/4" 10's Washed 10's	447  BAR MEASURMENTS NUMBER OF BARS	Con W START:	crete Sand ashed 57's	SPECIFICS FINISH:		

	May 1	16, 202	24						A	THORIZED				
WEATHER	Rain	Cloud	S							GNATURE		Mark L	lane Sr	
JOB#	B-510N	/		LOCATION		H&K Mat	terials							
SALES_	1,3	39.48												
			PRIMA	RY							TERTIARY			
PRIMARY TOTAL TON	IS CRUSHED 1	,874	TPH	326	TPH GOAL	400		SECONDARY	TOTAL TONS CRUSHED	1,191	трн	164.276	TPH GOAL_	
PRETIME S	7.AR7 7.ME 6:0	00 AM	STOP TIME _	7:00 AM	TOTAL	1		PRE TIME	START TIME	6:00 AM	STOP TIME	7:00 AM	707AL	1
RACE/GOAL s:	7:07 TIME 7:0	00 AM	STOP TIME _	3:30 PM	TOTAL	8.5		RACE/GOAL	START TIME	7:00 AM	STOP TIME	4:00 PM	707AL	9
BLAST	DOWN TIME		DOWN TIME _	2.75	ROCK JA	AM DOWN TIME			DOWN TIME	1.75	su	IRGE TUNNEL F	FEEDER JAMS_	
ACT, PRODU	ICTION TIME			5 3/4				ACT. PROD	UCTION TIME			7 1/4		
POST TIME 5:	TART TIME 3:3	30 PM	STOP TIME	5:00 PM	TOTAL	1.5		POST TIME	START TIME	4:00 PM	STGP TIME	5:00 PM	TOTAL	1
DAILY MSHA INSPECT	TION DONE? 🍇	YES (	o <sup>NO</sup>	TO	TAL HRS.	11						TO	OTAL HRS.	11
								l e						
Primary Scale	1,874		467's_				8's_	376	5	Con	crete Sand			
_	1,874		57's_				1/4"_			. W				
2A Surge Tunnel			57's 67's				1/4"_ 10's_			. W				
2A			57's 67's				1/4"_ 10's_			. W				
2A			57's 67's				1/4"_ 10's_ ashed 10's_			. W				
2A Surge Tunnel			57's _ 67's _ 7's _			Processed/Wa	1/4"_ 10's_ ashed 10's_			. W				
2A			57's _ 67's _ 7's _		PC	Processed/Wa	1/4"_ 10's_ ashed 10's_	ļ		. W	ashed 57's/	SPECIFICS		
2A	1,191		57's_ 67's_ 7's_ TONS PER BUCKET_		PO	Processed/Wa	1/4"_ 10's_ ashed 10's_	BAR MEAS	SURMENTS	. W	CRUSHING	SPECIFICS		
2A	1,191  DF BUCKETS  TART TIME		57's _ 67's _ 7's _  TONS PER BUCKET _  STOP TIME _		PO TONNAGE 767AL	Processed/Wa	1/4"_ 10's_ ashed 10's_	BAR MEAS	SURMENTS	. W	CRUSHING	SPECIFICS FINISH:		
2A	1,191  DF BUCKETS  TART TIME		57's _ 67's _ 7's _  TONS PER BUCKET _  STOP TIME _		PO TONNAGE 767AL	Processed/Wa	1/4"_ 10's_ ashed 10's_	BAR MEAS	SURMENTS R OF BARS	START:	CRUSHING	SPECIFICS FINISH:		
2A	1,191  DEBUCKETS  TART TIME  TART TIME  DOWN TIME		57's _ 67's _ 7's _  TONS PER BUCKET _ STOP TIME _		PO TONNAGE 767AL	Processed/Wa	1/4"_ 10's_ ashed 10's_	BAR MEAS	SURMENTS R OF BARS	START:	CRUSHING	SPECIFICS FINISH:		
2A	1,191  DF BUCKETS  TART TIME  TART TIME  DOWN TIME  UCTION TIME		57's _ 67's _ 7'S _  TONS PER BUCKET _ STOP TIME _ DOWN TIME _	0	PO TONNAGE 707AL 707AL	Processed/Wa	1/4"_ 10's_ ashed 10's_	BAR MEAS	SURMENTS R OF BARS	START:	CRUSHING	SPECIFICS FINISH:		

DATE	May 1	, 2024	_			AUT	HORIZED				
WEATHER_	Clo	ıds	_				SNATURE		Mark L	ane Sr	
JOB#	B-510M		LOCATION		<b>H&amp;K Materials</b>						
SALES	892	.26	_								
		PRIM	IARY					TERTIARY			
PRIMARY TOTAL TON	IS CRUSHED 2,	<b>41</b> TPI	317	TPH GOAL	400	SECONDARY TOTAL TONS CRUSHED	1,084	TPH	166.769	TPH GOAL	
PRETIME S	7.AR7 7/ME 6:00	AM STOP TIME	7:00 AM	TOTAL	1	PRETIME START TIME	6:00 AM	STOP TIME	7:00 AM	767AL	1
RACE/GOAL &	7:00	AM STOP TIME	3:30 PM	7 <i>0</i> 7AL	8.5	RACE/GOAL START TIME	7:00 AM	STOP TIME	4:00 PM	767AL	9
BLAST	DOWN TIME	.5 DOWN TIME	1.25	ROCK JAN	M DOWN TIME	DOVNTIME_	2.5	su	RGE TUNNEL F	EEDER JAMS_	
ACT, PRODU	ICTION TIME		6 3/4			ACT, PRODUCTION TIME			6 1/2		
POST TIME &	7.AR7 TIME 3:3	PM STOP TIME	5:00 PM	7 <i>0</i> 7AL	1.5	POST TIME START TIME	4:00 PM	STOP TIME	5:00 PM	7 <i>0</i> 7.44	1
DAILY MSHA INSPEC	TION DONE? 😛 Y	S o NO	TO	OTAL HRS.	11				то	TAL HRS.	11
n for a large goonie, b	olast, waiting on tr	PRIMAR icks and had to rer		e jaw at the end	of the day.	Waiting on surge ion the mo		RTIARY ISSU and tunnel cle			
rn for a large goonie, b		icks and had to rer				Waiting on surge ion the mo	rning, blast a	and tunnel cle	an up.		
Primary Scale	2,141	cks and had to rer 467'	nove a flat under the		8's 1/4"	352	rning, blast a	and tunnel cle	an up.		
Primary Scale_	2,141	467': 57':	nove a flat under the		8's 1/4" 10's	352	rning, blast a	and tunnel cle	an up.		
Primary Scale	2,141	467': 57':	nove a flat under the		8's 1/4" 10's	352	rning, blast a	and tunnel cle	an up.		
Primary Scale	2,141	467': 57':	nove a flat under the	- 	8's 1/4" 10's	352	rning, blast a	and tunnel cle	an up.		
Primary Scale	2,141	467': 57': 67':	nove a flat under the	- 	8's 1/4" 10's Processed/Washed 10's	352	rning, blast a	and tunnel cle	an up.		
Primary Scale	2,141	467': 57': 7':	nove a flat under the	FOF	8's 1/4" 10's Processed/Washed 10's	352	rning, blast a	crete Sand	an up.		
Primary Scale	2,141 1,084	467':	nove a flat under the	POF	8's 1/4" 10's Processed/Washed 10's	352 	Con W	crete Sand	SPECIFICS FINISH:		
Primary Scale	2,141  1,084  DF BUCKETS  7ART TIME	467': 57': 7': TONS PEI BUCKE	nove a flat under the	POF TONNAGE TOTAL	8's 1/4" 10's Processed/Washed 10's RTABLE PRODUCTION	352	Con W	crete Sand	SPECIFICS FINISH:		
Primary Scale	2,141  1,084  DF BUCKETS  7ART TIME	467': 57': 7': TONS PEI BUCKE	nove a flat under the	POF TONNAGE TOTAL	8's 1/4" 10's Processed/Washed 10's RTABLE PRODUCTION	352	Con W START:	crete Sand	SPECIFICS FINISH:		
Primary Scale	2,141  1,084  DE BUCKETS  7ART TIME  DOWN TIME	TONS PEI BUCKE	nove a flat under the	POF TONNAGE TOTAL	8's 1/4" 10's Processed/Washed 10's RTABLE PRODUCTION	352  BAR MEASURMENTS NUMBER OF BARS I	Con W START:	crete Sand	SPECIFICS FINISH:		
Primary Scale	2,141  1,084  1,084  DF BUCKETS  7.4R7 7/ME  DOWN TIME  JCTION TIME	TONS PER BUCKE  STOP TIME  STOP TIME	ove a flat under the	TONNAGE TOTAL TOTAL	8's 1/4" 10's Processed/Washed 10's RTABLE PRODUCTION	352  BAR MEASURMENTS NUMBER OF BARS I	Con W START:	crete Sand	SPECIFICS FINISH:		

DATE May 20, 2	024											
WEATHER Sun								THORIZED GNATURE		Mark l	ane Sr	
<b>ЈОВ#</b> В-510М	_	LOCATION		H&K M	aterials							
SALES 1,073.4	7											
	PRIMA	<u>IRY</u>							TERTIARY			
PRIMARY TOTAL TONS CRUSHED 2,297	трн	340	TPH GOAL	400		SECONDARY	CRUSHED	1,009	TPH	168.167	TPH GOAL_	
PRETIME START TIME 6:00 AM	STOP TIME	7:00 AM	TOTAL	1		PRE TIME	START TIME	6:00 AM	STOP TIME	7:00 AM	TOTAL	1
RACE/GOAL START TIME 7:00 AM	STOP TIME	4:00 PM	TOTAL	9		RACE/GOAL	START TIME	7:00 AM	STOP TIME	4:00 PM	7 <i>0</i> 7 <i>A</i> L	9
BLAST DOWN TIME	DOWN TIME	2.25	ROCK J	AM DOWN TIME			DOWN TIME	3	SU	RGE TUNNEL F	FEEDER JAMS_	
ACT. PRODUCTION TIME		6 3/4				ACT.PROD	UCTION TIME			6		_
POST TIME START TIME 4:00 PM	STOP TIME	5:00 PM	7 <i>6</i> 7AL	1		POST TIME	START TIME	4:00 PM	STOP TIME	5:00 PM	TOTAL	1
DAILY MSHA INSPECTION DONE? 🐞 YES	o <sup>NO</sup>	TO	TAL HRS.	11						TC	TAL HRS.	11
	PRIMARY	ISSUES						TE	ATIARY ISSU	ES.		
Down to repair incline tail section skirt rubber and Cleared and changed drive belts.	plate. Also later	in the day the 4's s	tacker chute	built up from a	caught rock.	Down for low Cleaned and I			the grit stack	er tail section	needed to be o	cleared out.
Primary Scale 2,297	467's				8's	287	7	Con	crete Sand			_
2A	57's				1/4"			W	ashed 57's			
Surge Tunnel	67's				10's							
Tertiary Tunnel 1,009	7's			Processed/\	Vashed 10's							
			<u>P(</u>	ORTABLE PI	RODUCTION	!						
JOB #	TONS PER								CRUSHING:	SPECIFICS		
NUMBER OF BUCKETS	BUCKET		TONNAGE			BAR MEA	SURMENTS	START:		FINISH:		
PRETIME START TIME	STOP TIME		7 <i>6</i> 7AL	0		NUMBE	R OF BARS	INSTALLED				
RACE/GOAL START TIME	STOP TIME		7 <i>6</i> 7AL	0								
ROCK JAM DOWN TIME	DOWN TIME_					В	ELT SCALE					
ACT. PRODUCTION TIME		0										
POST TIME START TIME			TOTAL	0								
DAILY MSHA INSPECTION DONE? O YES	O NO	TO	TAL HRS.	0.00								
ESSES:												

DATE	Ma	y 21, 20	24						AUT	HORIZED				
WEATHER		Sun								GNATURE		Mark L	lane Sr	
JOB#	B-51	OM		LOCATION		H&K M	aterials							
SALES		1,070.92												
			PRIMA	R <u>Y</u>							TERTIARY	<u>′</u>		
PRIMARY TOTAL TONS CF	RUSHED	2,556	трн	353	TPH GOAL	400		SECONDARY TO	CRUSHED_	1,285	трн	171.333	TPH GOAL_	
PRETIME STAR	7 7/ME	6:00 AM	STOP TIME	7:00 AM	TOTAL	1		PRETIME 57	ART TIME	6:00 AM	STOP TIME	7:00 AM	7 <i>0</i> 7 <i>AL</i>	1
RACE/GOAL STAR	7 7/ME	7:00 AM	STOP TIME	4:00 PM	707AL	9		RACE/GOAL 57	ART TIME	7:00 AM	STOP TIME	4:00 PM	7 <i>0</i> 7 <i>AL</i>	9
BLAST DOW	/N TIME		DOWN TIME _	1.75	ROCK JA	M DOWN TIME		0	OVN TIME	1.5	SL	JRGE TUNNEL F	FEEDER JAMS_	
ACT, PRODUCTIO	ON TIME			7 1/4				ACT, PRODUC	TION TIME			7 1/2		
POST TIME STAR	7 7/ME	4:00 PM	STOP TIME	5:00 PM	707AL	1		POST TIME \$7	ART TIME	4:00 PM	STOP TIME	5:00 PM	7 <i>0</i> 7 <i>AL</i>	1
DAILY MSHA INSPECTION	DONE?	YES	o NO	T	OTAL HRS.	11						TC	OTAL HRS.	11
			PRIMARY I	CCHEC						7.5	RTIARY ISSU	HEC		
vn to repairdischarge head								Down to clear tu						
Primary Scale	2,5	56	467's_				8's_	413		Con	crete Sand			
2A			57's_				1/4"_			W	ashed 57's			
Surge Tunnel			67's_				10's_							
Tertiary Tunnel	1,28	35				Processed/\	Washed 10's _							
					<u>P0</u>	RTABLE P	RODUCTION	l						
JOB #											CRUSHING	SPECIFICS		
NUMBER OF BU	UCKETS_		TONS PER BUCKET_		TONNAGE			BAR MEASU	RMENTS	START:		FINISH:		
PRETIME STAR	7 7/ME		STOP TIME		707AL	0		NUMBER	OF BARS	INSTALLED			_	
RACE/GOAL STAR	7 7/ME		STOP TIME		7 <i>0</i> 7 <i>AL</i>	0								
ROCK JAM DOW	/N TIME		DOWN TIME _					BEL	T SCALE_			_		
ACT, PRODUCTIO	ON TIME			0										
POST TIME STAR	7 7/ME		STOP TIME		707AL	0								
DAILY MSHA INSPECTION  ISSUES:	IDONE?	o YES	O NO	T	OTAL HRS.	0.00								

DATE	May 22,	2024					AU	THORIZED				
WEATHER	Sun							GNATURE		Mark l	ane Sr	
JOB#	B-510M		LOCATION		H&K Materia	als						
SALES	1,561.	13										
		PRIMA	RY						TERTIARY			
PRIMARY TOTAL TONS C	RUSHED <b>2,21</b>	7 трн	317	TPH GOAL	400		SECONDARY TOTAL TONS CRUSHED	938	TPH	187.6	TPH GOAL	
PRETIME STAR	77 7/ME 6:00 A	M STOP TIME	7:00 AM	707AL	1		PRETIME START TIME	6:00 AM	STOP TIME	7:00 AM	707AL	1
RACE/GOAL STAA	7:00 A	M STOP TIME	4:00 PM	707AL	9		RACE/GOAL START TIME	7:00 AM	STGP TIME	4:00 PM	TOTAL	9
BLAST DO	WN TIME	DOVN TIME	2	ROCK JA	M DOWN TIME		DOWNTIME	4	SL	IRGE TUNNEL F	FEEDER JAMS_	
ACT, PRODUCTI	ON TIME		7				ACT, PRODUCTION TIME			5		
POST TIME STAR	77 7/ME 4:00 P	M STOP TIME	5:00 PM	7 <i>6</i> 7.41	1		POST TIME START TIME	4:00 PM	STOP TIME	5:00 PM	707AL	1
DAILY MSHA INSPECTION	N DONE? YES	o NO	TO	TAL HRS.	11					TC	OTAL HRS.	11
		PRIMARY	ICCUEC					7.5	RTIARY ISSU	uec.		
Down to repair incline scrape	and had a large						Later in the day we found to be replaced in the morni	ng.				Cylchacia
Primary Scale	2,217	467's					290					
						1/4"		W	ashed 57's			
Surge Tunnel		67's				10's						
Tertiary Tunnel	938	7's_			Processed/Washe	d 10's						
				<u>PO</u>	RTABLE PRODU	CTION	<u>l</u>					
JOB #		TONS PER							CRUSHING	SPECIFICS		
NUMBER OF B	BUCKETS	BUCKET		TONNAGE			BAR MEASURMENTS	START:		FINISH:		
PRETIME STAR	77 7/ME	STOP TIME		TOTAL	0		NUMBER OF BARS	INSTALLED				
RACE/GOAL STAA	77 7/ME	STOP TIME		707AL	0							
ROCK JAM DO	WN TIME	DOVN TIME					BELT SCALE			-		
ACT, PRODUCTI	ON TIME		0									
POST TIME STAR		STOP TIME		TOTAL	0							
DAILY MSHA INSPECTION  ISSUES:	VIDONE? O YES	O NO	TO	TAL HRS.	0.00							
JAPANE .												
Droduction Info	rmation	(I)										

DATE	Ma	ay 23, 20	24						A115	THORIZED				
WEATHER		Sun								GNATURE		Mark L	ane Sr	
JOB#	B-51	IOM		LOCATION		H&K Ma	aterials							
SALES		1,419.95												
			PRIMA	RY							TERTIARY	,		
PRIMARY TOTAL TO	ONS CRUSHED	2,823	TPH	342	TPH GOAL	400		SECONDARY 1	CRUSHED	259	TPH		TPH GOAL	
PRE TIME	START TIME	6:00 AM	STGP TIME	7:00 AM	TOTAL	1		PRETIME 4	START TIME	6:00 AM	STOP TIME	7:00 AM	TOTAL	1
RACE/GOAL	START TIME	7:00 AM	STOP TIME	4:00 PM	TOTAL	9		RACE/GOAL &	START TIME	7:00 AM	STOP TIME	4:00 PM	7 <i>0</i> 7AL	9
BLAS	ST DOWN TIME		DOWNTIME	0.75	ROCK JA	M DOWN TIME_			DOWN TIME	8	SU	RGE TUNNEL FE	EEDER JAMS_	
ACT, PROD	OUCTION TIME			8 1/4				ACT, PRODU	ICTION TIME			1		
POST TIME	START TIME	4:00 PM	STOP TIME	5:00 PM	767AL	1		POST TIME &	START TIME	4:00 PM	STOP TIME	5:00 PM	TOTAL	1
DAILY MSHA INSPE	CTION DONE?	YES	o NO	то	TAL HRS.	11						TO	TAL HRS.	11
Down to hammer a goon	ie and had to	bail surge.	<i>PRIMARY I</i>	SSUES				Down to chang	ge out bad c		r on the HP cr			
Primary Scale	2,8	23	467's				8's_	66		Con	crete Sand			
2A							1/4"			W	ashed 57's			
Surge Tunnel			67's_				10's_							
Tertiary Tunnel	25	9	7's_			Processed/W	ashed 10's_							
					PO	RTABLE PR	ODUCTION	<u>l</u>						
JOB #			_								CRUSHING S	SPECIFICS		
NUMBER	R OF BUCKETS		TONS PER BUCKET		TONNAGE			BAR MEAS	URMENTS	START:		FINISH:		
PRE TIME	START TIME		STOP TIME		767AL	0		NUMBER	R OF BARS	INSTALLED				
RACE/GOAL	START TIME		STOP TIME		7 <i>0</i> 7AL	0								
ROCK JAI	M DOWN TIME,		DOWNTIME					ВЕ	LT SCALE					
ACT. PROD	DUCTION TIME			0										
POST TIME	START TIME		STGP TIME		TOTAL	0								
DAILY MSHA INSPE	CTION DONE?	O YES	O NO	TO	TAL HRS.	0.00								
ISSUES:														

DATE_	Ma	ay 24, 20	24						A117	THORIZED				
WEATHER		Sun								GNATURE		Mark L	ane Sr	
JOB#	B-51	IOM		LOCATION		H&K Ma	terials							
SALES		1,694.20												
			PRIMA	RY							TERTIARY	,		
PRIMARY TOTAL TO	NS CRUSHED	2,111	TPH	302	TPH GOAL	400		SECONDARY	TOTAL TONS CRUSHED	1,568	TPH		TPH GOAL	
PRETIME :	START TIME	6:00 AM	STOP TIME	7:00 AM	7 <i>0</i> 7.41	1		PRE TIME	START TIME	6:00 AM	STOP TIME	7:00 AM	TOTAL	1
RACE/GOAL 4	START TIME	7:00 AM	STGP TIME	3:30 PM	TOTAL	8.5		RACE/GOAL	START TIME	7:00 AM	STOP TIME	3:30 PM	707AL	8.5
BLAST	L DOWN TIME		DOWNTIME	1.5	ROCK JA	M DOVN TIME_			DOWN TIME	0.5	SU	RGE TUNNEL FE	EEDER JAMS_	
ACT. PROD	UCTION TIME			7				ACT. PRODI	JCTION TIME			8		
POST TIME 4	START TIME	3:30 PM	STOP TIME	5:00 PM	7 <i>0</i> 7.41	1.5		POST TIME	START TIME	3:30 PM	STOP TIME	5:00 PM	707AL	1.5
DAILY MSHA INSPEC	CTION DONE?	* YES	o NO	то	TAL HRS.	11						TO	TAL HRS.	11
			PRIMARY I	cence						75	RTIARY ISSU	IEC		
Down for two goonies an	nd waiting on	trucks.	T DIPPOSITE	101023				Down to clear	1B chute. S				or repairs.	
Primary Scale_	2,1	11	467's				8's	458		Con	crete Sand			
2A_							1/4"							
Surge Tunnel														
Tertiary Tunnel_	1,5	68				Processed/W	ashed 10's							
					PO	RTABLE PR	ODUCTION	l						
JOB#_			-								CRUSHING	SPECIFICS		
NUMBER	OF BUCKETS		TONS PER BUCKET		TONNAGE			BAR MEAS	URMENTS	START:		FINISH:		
PRETIME :	START TIME		STOP TIME		7 <i>0</i> 7.41	0		NUMBE	R OF BARS	INSTALLED				
RACE/GOAL 4	START TIME				TOTAL	0								
ROCK JAN	OOVN TIME		DOWNTIME					В	ELT SCALE					
ACT. PROD	UCTION TIME			0										
POST TIME &	START TIME		STOP TIME		7 <i>0</i> 7.44	0								
DAILY MSHA INSPEC	CTION DONE?	O YES	O NO	TO	TAL HRS.	0.00								
ISSUES:														
Donalis de la														

DATE WEATHER	May 28, 20 Sun	24						HORIZED GNATURE		Mark L	ane Sr	
JOB#	B-510M		LOCATION		H&K Materia	ls						
SALES	1,601.82											
		PRIMAI	<u>RY</u>						TERTIARY			
PRIMARY TOTAL TONS	CRUSHED <b>2,395</b>	трн	330	TPH GOAL	400		SECONDARY TOTAL TONS  CRUSHED_	1,991	трн	215.243	TPH GOAL_	
PRETIME STA	6:00 AM	STOP TIME	7:00 AM	7 <i>0</i> 7.41	1		PRETIME START TIME	6:00 AM	STOP TIME	7:00 AM	TOTAL	1
RACE/GOAL 374	7:00 AM	STGP TIME	4:00 PM	TOTAL	9		RACE/GOAL START TIME	7:00 AM	STOP TIME	4:30 PM	7 <i>0</i> 7AL	9.5
BLAST DO	OWN TIME	DOVNTIME _	1.75	ROCK J.	AM DOWN TIME		DOWN TIME	0.25	su	RGE TUNNEL FI	EEDER JAMS_	
ACT, PRODUCT	TION TIME		7 1/4				ACT, PRODUCTION TIME			9 1/4		
	187 TIME 4:00 PM			7 <i>0</i> 7.41			POSTTIME START TIME	4:30 PM	STOP TIME	5:00 PM	TOTAL	0.5
DAILY MSHA INSPECTIO	ON DONE? YES	o NO	TC	OTAL HRS.	11					TO	TAL HRS.	11
		PRIMARY IS	SSUES					<u>JE</u>	RTIARY ISSU	ES		
Down to repair an oil line to t	he hydraulic pack of th	ne jaw. (Replace	ed fittings and fille	ed tank)			Down for HP overflow.					
Primary Scale	2,395	467's				8's	608	Con	crete Sand			
2A						1/4"						
Surge Tunnel						10's_						
Tertiary Tunnel	1,991				Processed/Washed	10's_						
				D(	ORTABLE PRODUC	TION						
JOB #				13	DITABLE I ROBOC				CRUSHING S	SPECIFICS		
NUMBER OF	BUCKETS	TONS PER BUCKET		TONNAGE			BAR MEASURMENTS	START:		FINISH:		
PRETIME STA				'	0		NUMBER OF BARS			_		
RACE/GOAL 374					0							
ROCK JAM DO	OWN TIME	DOVNTIME					BELT SCALE					
ACT, PRODUCT	TION TIME		0				-					
POST TIME STA	RT TIME	STGP TIME		7 <i>0</i> 7.41	0							
DAILY MSHA INSPECTIO	ON DONE? O YES	O NO	тс	TAL HRS.	0.00							
ISSUES:												
Des destina lat												

WEATHER JOB#	Sun						ALIT	THORIZED				
								GNATURE		Mark L	ane Sr	
SALES	B-510M	_	LOCATION		H&K Mat	terials						
	1,137.93											
		PRIMA	RY						TERTIARY			
PRIMARY TOTAL TONS CR	USHED 1,563	ТРН	313	TPH GOAL	400		SECONDARY TOTAL TONS CRUSHED	1,654	TPH	183.778	TPH GOAL	
PRETIME START	7 7/ME 6:00 AM	STOP TIME	7:00 AM	707AL	1		PRETIME START TIME	6:00 AM	STOP TIME	7:00 AM	707AL	1
RACE/GOAL START	7:00 AM	STOP TIME	4:00 PM	707AL	9		RACE/GOAL START TIME	7:00 AM	STOP TIME	4:30 PM	707AL	9.5
BLAST DOW	N TIME	DOVNTIME	4	ROCK JAN	M DOWN TIME_		DOWN TIME_	0.5	SU	RGE TUNNEL FI	EEDER JAMS_	
ACT, PRODUCTIO	N TIME		5				ACT, PRODUCTION TIME			9		
POST TIME START	7 7/ME 4:00 PM	STGP TIME	5:00 PM	7 <i>0</i> 7.41	1		POSTTIME START TIME	4:30 PM	STOP TIME	5:00 PM	TOTAL	0.5
DAILY MSHA INSPECTION	DONE? YES	o NO	TO	TAL HRS.	11					TO	TAL HRS.	11
Primary Scale	1,563					_	514					
Surge Tunnel									asned 57 S			
Tertiary Tunnel					Processed/Wa							
				POI	RTABLE PRO	DUCTION	l					
JOB #		- TONS PER							CRUSHING S	SPECIFICS		
NUMBER OF BU	JCKETS	BUCKET		TONNAGE			BAR MEASURMENTS	START:		FINISH:		
PRETIME START	7 7/ME	STOP TIME		707AL	0		NUMBER OF BARS	INSTALLED				
RACE/GOAL START	7 7 IME	STOP TIME		7 <i>0</i> 7.41	0							
	'N TIME	DOWN TIME _					BELT SCALE					
ROCK JAM DOV												
ROCK JAM DOW ACT. PRODUCTIO			0									
	IN TIME	<i>\$7GP TIME</i> _	0	TOTAL	0							

DATE	May 30, 2024							AU							
WEATHER	R Sun							SI	Mariale Laura Cia						
JOB#	B-51	0M		LOCATION		H&K Mate	erials								
SALES		936.90													
			PRIMA	RY				TERTIARY							
PRIMARY TOTAL TONS	CRUSHED_	2,344	трн	313	TPH GOAL	400		SECONDARY TOTAL TONS CRUSHED	1,352	TPH	174.452	TPH GOAL_			
PRETIME 57	ART TIME	6:00 AM	STOP TIME	7:00 AM	767AL	1		PRETIME START TIME	6:00 AM	STOP TIME	7:00 AM	TOTAL	1		
RACE/GOAL 57	ART TIME	7:00 AM	STOP TIME	4:00 PM	767AL	9		RACE/GOAL START TIME	7:00 AM	STOP TIME	4:00 PM	TOTAL	9		
BLAST	BLAST DOWN TIME 0.5		DOWN TIME	1	ROCK JA	AM DOVN TIME		DOWNTIME	1.25	su	RGE TUNNEL FE	EEDER JAMS_			
ACT, PRODUC	CTION TIME			7 1/2				ACT, PRODUCTION TIME			7 3/4				
POST TIME 57	ART TIME	4:00 PM	STOP TIME	5:00 PM	7 <i>0</i> 7.41	1		POST TIME START TIME	4:00 PM	STOP TIME	5:00 PM	707AL	1		
DAILY MSHA INSPECT	ION DONE?	YES	o NO	TC	TAL HRS.	11					TO	TAL HRS.	11		
Down for blast, two flats a	•							Down for blast, clean out n							
	ale 2,344			467's				417							
	2A									ashed 57's					
Surge Tunnel															
Tertiary Tunnel	1,35	52	. 7's_			Processed/Was	shed 10's_								
					PC	ORTABLE PRO	DUCTION								
JOB #			TONS PER							CRUSHING S	SPECIFICS				
NUMBER O	NUMBER OF BUCKETS		BUCKET		TONNAGE			BAR MEASURMENTS	START:		FINISH:				
PRETIME 57	PRETIME START TIME				7 <i>0</i> 7.41	0		NUMBER OF BARS	INSTALLED						
RACE/GOAL 57	ART TIME		STOP TIME		707AL	0									
ROCK JAM (	OOVN TIME		DOWN TIME _					BELT SCALE							
ACT, PRODUC	CTION TIME			0											
	POST TIME START TIME					0									
DAILY MSHA INSPECT	ION DONE?	O YES	о ио	TC	TAL HRS.	0.00									
ALLE .		2000													

DATE	May 31, 2024											
WEATHER	weather Sun							THORIZED IGNATURE		Mark L	ane Sr	
JOB#	<b>JOB#</b> В-510М		LOCATION	H&K Materials		erials						
SALES	744.0	33										
			TERTIARY									
PRIMARY TOTAL TONS CRU	JSHED 1,30	0трн	325	TPH GOAL	400		SECONDARY TOTAL TONS CRUSHED		TPH	156.857	TPH GOAL_	
PRETIME START	7/ME 6:00 /	M STOP TIME	7:00 AM	TOTAL	1		PRETIME START TIME	6:00 AM	STGP TIME	7:00 AM	TOTAL	1
RACE/GOAL START	7:00 A	M STOP TIME	4:00 PM	7 <i>0</i> 7AL	9		RACE/GOAL START TIME	7:00 AM	STOP TIME	3:30 PM	TOTAL	8.5
BLAST DOW	BLAST DOWN TIME		5	ROCK J	AM DOWN TIME		DOWN TIME	1.5	SL	IRGE TUNNEL F	EEDER JAMS	
ACT. PRODUCTION	N TIME		4				ACT, PRODUCTION TIME			7		
POSTTIME START	7 <i>IME</i> 4:00 F	M STOP TIME	5:00 PM	TOTAL	1		POST TIME START TIME	3:30 PM	STGP TIME	5:00 PM	TOTAL	1.5
DAILY MSHA INSPECTION (	OONE? YES	o NO	TO	TAL HRS.	11					то	TAL HRS.	11
	- PRIMARY I							76	RTIARY ISSU	IEC		
Down for scheduled head secti	on change on t		Down to clean tunnel and had syntron cable breakage. system in tunnel at syntron. (Pushing in surge while principle)						e. Shut down		new cable	
	Primary Scale 1,300					_	398					
	2A								ashed 57's			
	Surge Tunnel											
Tertiary Tunnel	1,098	7's_			Processed/Wa	shed 10's_		-				
				<u>P(</u>	ORTABLE PRO	DUCTION						
JOB #								CRUSHING	SPECIFICS			
NUMBER OF BU	TONS PER BUCKET		TONNAGE			BAR MEASURMENTS	START:		FINISH:			
PRETIME START	STOP TIME		707AL	0		NUMBER OF BARS INSTALLED						
RACE/GOAL START	STOP TIME		TOTAL	0								
ROCK JAM DOWN TIME DOWN TIME							BELT SCALE			_		
ACT. PRODUCTION	N TIME		0									
POST TIME START	TIME	STOP TIME		7 <i>0</i> 7AL	0							
DAILY MSHA INSPECTION (	OONE? O YES	O NO	TO	TAL HRS.	0.00							
ISSUES:												